

Simple Mechanical Beneficiation Method of Coarse Fly Ash with High LOI for Making HVFA Mortar

by Antoni Antoni

Submission date: 13-Apr-2020 11:37AM (UTC+0700)

Submission ID: 1296221599

File name: 6._2015_CED_2015_17_1_SM_high_LOi_Fly_ash_sinta_2.pdf (330.21K)

Word count: 3270

Character count: 14913

Simple Mechanical Beneficiation Method of Coarse Fly Ash with High LOI for Making HVFA Mortar

Antoni^{1*}, Satrya, V.², and Hardjito, D.¹

Introduction

Fly ash utilization as partial replacement for cement in making concrete often hindered due to the presence of high amount of unburnt carbon, which is indicated by its high loss-on-ignition (LOI) content. ASTM C618 limits the carbon content not more than 6% to prevent discoloration, poor air entrainment and segregation of fresh concrete mixture [1].

Fly ash properties may vary significantly. It may depend on the type of industry and the process involved in generating this waste material. Power plants generally produce better quality fly ash with low LOI value, due to better control on the burning process, than other industries.

Good quality fly ash with low LOI is desirable by the ready mix industries. Its usage reduces the cost of concrete production, and at the same time it also results in good performance of concrete, such as more workable, higher strength, better durability, and lower shrinkage. However, there are large quantities of low quality fly ash with high LOI values available [2,3]. Without any proper treatment, due to its poor performance, this kind of fly ash is hardly used in concrete production,

and ends up with the disposal of the fly ash to landfill. There has been a growing and persistent need to foster the development of efficient recycling method for coal fly ash [2].

Beneficiation of fly ash has been studied in recent years and several methods have been proposed to separate good quality cementitious material from the combustible one, such as separation [2,4], wet milling and acid leaching [5], thermal treatment in fluidized bed reactors [6], ultrasonic sieving and triboelectrostatic separation [1,7], grinding in eccentric vibratory mill [8,9], and reburning [10]. However, most of the methods normally involve complex processes.

Mechanical activation of fly ash through a laboratory-scale ball-milling has been proved to be efficient to improve the reactivity of fly ash as raw material for geopolymer cured under ambient temperature [11, 12]. To enable the wider application of the beneficiation method, especially on the coarse and high LOI fly ash, a simpler beneficiation method should be developed. This study aims to evaluate the mechanical activation of coarse and high LOI fly ash by grinding it using a simple rod mill, to improve its quality and to make it more desirable to be used as cementitious material, especially in producing high volume fly ash (HVFA) mortar.

Materials and Experimental Program

Materials

Four different fly ash samples were utilized for the experiment. Fly ash samples coded A and B were obtained from a coal-fired power plant in Paiton, East Java, Indonesia, taken at different time and from different units. Fly ash from this power plant is

¹ Department of Civil Engineering, Petra Christian University, Jl Siwalankerto 121-131, Surabaya 60236, INDONESIA

² Postgraduate Program in Civil Engineering, Petra Christian University, Jl. Siwalankerto 121-131, Surabaya 60236, INDONESIA

*Corresponding author; e-mail: antoni@petra.ac.id

Note: Discussion is expected before June, 1st 2015, and will be published in the "Civil Engineering Dimension" volume 17, number 2, September 2015.

Received 21 February 2015; revised 26 February 2015; accepted 27 February 2015.

well known for its good quality, and is widely used by local ready mix industries. The other two fly ash samples were obtained from a textile factory (C) and from a paper mill (D), both located in East Java, Indonesia. Fly ash A and B have brown and light brown color, while fly ash C and D show grey-blackish color (Figure 1).




Figure 1. Four Different Fly Ash Samples

Chemical composition of fly ash was determined by X-ray Fluorescence (XRF) analysis and the results are presented in Table 1. The LOI values of the fly ash show that the quality of the fly ash varies and can be categorized into two types, i.e. the ones with low LOIs (fly ash A and B) and the ones with high LOIs (fly ash C and D). ASTM C618 sets the maximum limit of LOI of not more than 6% for fly ash to be used as cementitious material. High LOI content reflects the high amount of unburnt carbon content in the fly ash, which plays important role in the adsorption capacity of the material [13]. Fly ash B also possesses high CaO content of more than 10%, by mass, and thus can be considered as type C fly ash [14].

Mechanical Activation

To perform the mechanical activation of the fly ash, a simple rod mill has been constructed. It consists of a steel drum, 600 mm in diameter and 900 mm in length, and filled with with 80 kg of 12 mm diameter and 800 mm long steel rods. The drum is rotated about 40 rotation-per-minute. The optimum grinding capacity of the rod mill is between 15-20 kg (see Figure 2).



Figure 2. Rod Mill and Steel Rods for Grinding the Fly Ash

From the previous study [15], it was apparent that grinding cementitious materials, in this case calcined Sidoarjo volcanic mud, using this simple equipment increases its reactivity by increasing the specific surface area (SSA) and reducing the particle size of the powder material. With calcined Sidoarjo volcanic mud, it was found that eight hours milling time was the most optimum milling time, and thus the same period of milling time was chosen for this experiment.

Table 2 shows the change of particle size and the specific surface area (SSA) of fly ash due to milling. Milling time 0 hour indicates the original properties of the fly ash before milling, while milling time 8-hour shows the properties of the fly ash after 8 hours milling. It is shown that fly ash A and B are already very fine in its original condition, compared to fly ash C and D. Most of the particles of fly ash A and B are less than 40 μm in size. On the other hand, more than 50% of particles of fly ash C and D, by mass, are bigger than 40 μm . Milling or grinding for eight hours significantly reduced the particle size of fly ash C and D, as it can be seen from the values of D_{90} . D_{90} denotes the size whereby 90% of the particles, by mass, are smaller than that. However, for the fine fly ash A and B, the change is not as significant as in the case of the coarse ones. The same tendencies can be seen from the change in the values of specific

Table 1. Chemical Composition of Fly Ash as Measured by XRF (% by mass)

Fly ash	SiO ₂	Al ₂ O ₃	Fe ₂ O ₃	TiO ₂	CaO	MgO	Cr ₂ O ₃	K ₂ O	Na ₂ O	SO ₃	Mn ₃ O ₄	LOI
A	42.56	26.76	9.67	1.14	6.59	3.54	0.01	1.26	0.88	7.04	0.11	0.33
B	43.38	18.54	15.29	0.77	12.20	5.43	0.02	1.32	1.05	1.43	0.14	2.12
C	44.51	22.44	15.95	1.19	8.98	1.91	0.05	2.05	0.63	1.55	0.11	28.66
D	39.71	16.38	26.15	0.83	8.86	5.12	0.02	0.87	0.89	0.58	0.35	23.83

Table 2. Milling Time and Change of Particle Size and SSA of Fly Ash

Fly Ash	Milling Time (hour)	D10 (μm)	D50 (μm)	D90 (μm)	D100 (μm)	SSA (m^2/kg)
A	0	1.79	9.15	39.78	142.53	1338
	8	1.77	9.96	34.84	97.87	1286
B	0	1.31	8.55	36.91	162.38	1538
	8	1.91	9.19	33.94	109.47	1324
C	0	8.66	46.76	152.89	660.35	462
	8	1.45	9.01	43.33	141.07	1506
D	0	8.06	42.50	168.00	664.00	521
	8	1.41	9.85	49.10	349.00	1515

Table 3. Milling Time and Increase of Specific Gravity of Fly Ash

Fly Ash	Milling Time (hour)	LOI (% by mass)	Specific Gravity	Increase of Specific Gravity
A	0	0.33	2.75	0.44
	8	0.01	3.19	
B	0	2.12	2.06	0.12
	8	0.87	2.18	
C	0	28.66	1.64	0.18
	8	22.71	1.82	
D	0	23.83	1.83	0.77
	8	19.23	2.60	

surface areas (SSA). Apparently, the simple grinding equipment constructed is efficient to grind the coarse material only, it is not so for the fine materials with D90 less than 40 μm . After eight hours milling time, the particle size, the particle size distribution and the specific surface (SSA) area of the four fly ash samples become similar one to the other.

Milling increases the values of the specific gravity of fly ash, although the change does not really show any regular pattern, as can be seen in Table 3. Seemingly, it is due to the change in the particle packing condition to be more dense for the finer particles. On the other hand, the LOI values are slightly reduced after milling, although the values for fly ash C and D are still far above the 6% limit.

Mixture Composition of HVFA Mortar

For the mixture composition of the mortar specimens, both the water-to-cementitious ratio and sand-to-cementitious ratio were set constant, at 0.2 and 2 by mass, respectively. In this regard, water content was also set constant, as the content of the cementitious materials was also constant. Cementitious materials consisted of the combination of Portland Pozzolan Cement (PPC) and fly ash. PPC is produced by a local cement manufacturer, and the only type available in the market for common use. The use of fly ash in the mixtures was set at 50% by mass, of the total cementitious material, when investigating the effect of milling on the reactivity of different type of fly ash. In evaluating the influence of fly ash usage or replacement ratio, the amount of fly ash was varied from 40 to 60%, by mass, of the total cementitious material.

All the HVFA mortar mixtures were prepared based on a constant consistency condition. Polycarboxylate-based superplasticizer was added to the fresh mixture to obtain the flow diameter of 18 ± 1 cm in mortar flow table test. The constant consistency target is important to ensure that the mortar properties are comparable in term of its compactibility and water-to-cementitious ratio.

High volume fly ash (HVFA) mortar specimens were casted in cubical shape mould of $5 \times 5 \times 5$ cm³. Curing was performed by soaking the specimens in the fresh water until one day before the testing days at the age of 14 and 28 days. Each compressive strength data represents the average value of the results from testing three cubical specimens.

For the designation, C85 denotes the use of fly ash C with eight hours milling time and 50% fly ash usage of the total cementitious materials, by mass. A06 indicates the use of fly ash A in its original form (0 milling time) and 60% usage of fly ash of the total cementitious materials, by mass.

Results and Discussion

Consistency and Superplasticizer Demand

The water content, water-to-cementitious ratio, and sand-to-cementitious ratio of all mortar mixtures were set constant. For the purpose of evaluating the superplasticizer demand when using four different types of fly ash to produce HVFA mortar, the amount of fly ash utilized was set constant as well, at the level of 50% of the total cementitious materials, by mass.

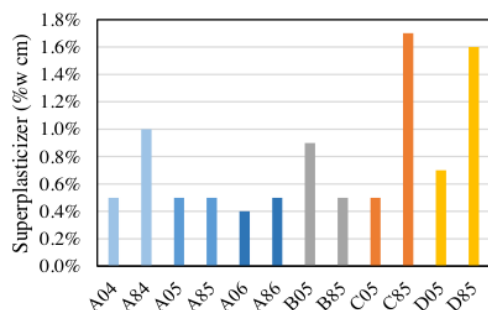


Figure 3. Superplasticizer Demand to Achieve Target Mortar Flow Diameter of 18 ± 1 cm

To achieve the similar target consistency for all mixtures, polycarboxylate-based superplasticizer was added, rather than altering the water content. Superplasticizer demand for the target consistency of flow diameter of 18 ± 1 cm, measured from flow table test, is shown in Figure 3.

All mortar mixtures utilizing original un-milled fly ash required 0.5-0.8% superplasticizer, by mass of the cementitious materials, to achieve the target flow diameter. For those using the milled ones, in general, fresh mortar mixtures using fly ash A and B did not show any significant change in superplasticizer demand, with the exception of mixture A84, whereby the phenomenon is still un-clear. However, the ones utilizing milled fly ash C and D experienced a significant increase in superplasticizer demand of up to 1.5%.

Most probably this was due to the high carbon content of fly ash C and D that absorbed part of the water and admixture, and lead to higher superplasticizer demand. Milling fly ash increases the number of fly ash particles, and hence also the number of the carbon particles. Milling fly ash also fractures the originally spherical fly ash particles to be particles with irregular shape and rough surface. It lowers the workability of the fresh mortar mix, and thus increases the need for superplasticizer.

Milling fly ash to reduce its particle size in order to increase its reactivity may affect the workability of mortar or concrete produced. This lack of workability of the fresh mortar or concrete mixtures may cause unexpected results, as the high reduction of strength may happen. This mostly due to difficulty in compaction rather than poor fly ash quality. In this regard, the use of superplasticizer should be considered to control the workability.

Compressive Strength and Density

Figures 4 and 5 show the 28-day compressive strength and density of HVFA mortar incorporating fly ash A, for both original and milled forms. The amount of fly ash incorporated was varied from 40 to 60%.

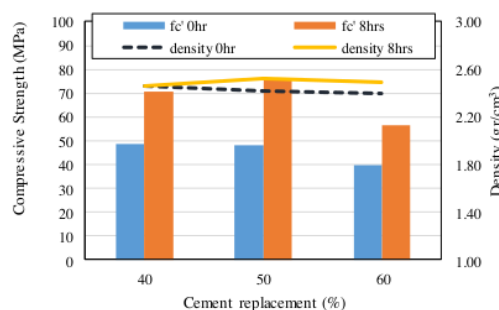


Figure 4. Compressive Strength and HVFA Mortar Density with Fly Ash A at 28 days

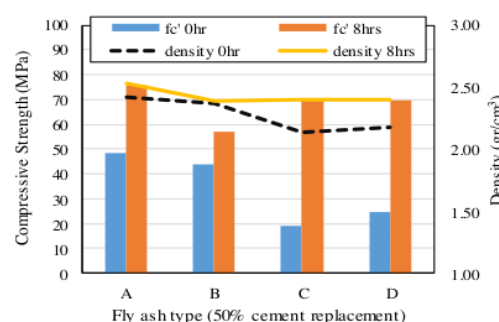


Figure 5. Compressive Strength and Density of HVFA Mortar with 50% Replacement Ratio at 28 Days of Age

Milling fine fly ash A for eight hours only slightly affected the particle size of the fly ash. The biggest particle size, as can be seen from the value of D100, reduced from $142.53 \mu\text{m}$ to $97.87 \mu\text{m}$; while D90 shows only a marginal reduction from $39.78 \mu\text{m}$ to $34.84 \mu\text{m}$. Practically, SSA values remained constant. Apparently, milling equipment used is only effective to grind big fly ash particle, i.e. bigger than $40 \mu\text{m}$, whereby its presence in fly ash A is only minor.

Although milling for eight hours only slightly change the particle size distribution of fly ash A, Figure 4 shows that there is a significant increase in compressive strength of HVFA mortar using fly ash A that has been mechanically activated by milling. The amount of fly ash used was varied from 40 to 60% of the total cementitious materials in mass. The measured density of the mortar increased slightly, showing that there could be improvement on the particle packing of the mortar incorporating finer particle size.

Different picture can be seen from Figure 5. HVFA mortar utilizing fine fly ash B gained approximately 20% increase in its strength after using the ground fly ash. However, for the ones using the coarse fly ash C and D, the increase in compressive strength due to using the ground fly ash is very big. HVFA

mortar utilizing ground fly ash C and D gained 264% and 183% strength increase, respectively, compared to those using the untreated fly ash.

The untreated coarse fly ash with high LOIs (i.e. fly ash C and D) are not reactive, as can be seen from the low compressive strength of mortar utilizing them. Milling for eight hours significantly affected the particle size distribution of fly ash C and D. For fly ash C, eight hours milling reduced its D90 size from 152.89 to 43.33 μm , its D50 value from 46.76 to 9.01 μm , and increased the SSA value from 462 to 1506 m^2/kg . Very considerable increase also happened to the coarse fly ash D.

The results confirm that mechanical activation by milling effectively increase the reactivity of coarse fly ash with high LOIs. It also reveal that the simple grinding equipment used is very effective for the purpose.

Low specific gravity of untreated fly ash C and D, i.e. 1.64 and 1.83, respectively, taking more volume in the HVFA mortar, causing lower density for the mortar. Using ground fly ash C and D increased HVFA mortar density.

LOI, Density, and Mechanical Activation

Relationship between mortar density and its compressive strength is shown in Figure 6. It shows that there are significant improvement³ on the properties of HVFA mortar incorporating fly ash C and D, compared to the ones using fly ash A and B.

After milling, fly ash C and D with LOIs higher than 20% are eligible to be used as cement replacement material with 50% replacement ratio, to produce comparable compressive strength of HVFA mortar utilizing fly ash A and B. Mechanical activation by means of milling can be the best alternative in an attempt to utilize the undesired coarse fly ash with high LOI in concrete industry.

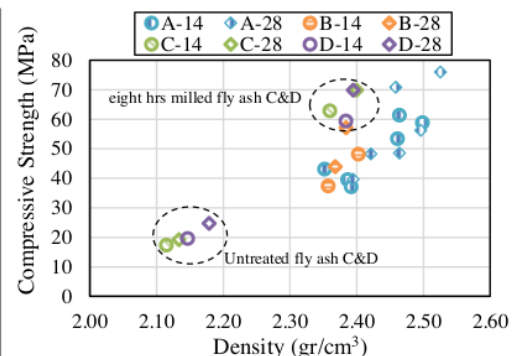


Figure 6. Relationship between the Density and Strength of HVFA Mortar at 14 and 28 days

Conclusions

1. Simple mechanical activation by using a rod mill improves the reactivity of fly ash significantly, especially the ones with coarse particle size and high LOI, due to change in the particle size distribution.
2. Compressive strength of the HVFA mortar utilizing milled fly ash is significantly higher than the ones utilizing the untreated one. The strength increase is very significant for HVFA mortar incorporating fly ash with high LOI and originally coarse particle size fly ash.
3. Change of the particle shape and size of fly ash affects the rheological behavior of the fresh HVFA mortar mixture. The superplasticizer demand increased when using the milled fly ash to obtain the same consistency.

References

Simple Mechanical Beneficiation Method of Coarse Fly Ash with High LOI for Making HVFA Mortar

ORIGINALITY REPORT

13%

SIMILARITY INDEX

3%

INTERNET SOURCES

7%

PUBLICATIONS

8%

STUDENT PAPERS

PRIMARY SOURCES

1

Submitted to University of Johannesburg

Student Paper

3%

2

www.greater-magnetism.eu

Internet Source

1%

3

P. Pengthamkeerati, T. Satapanajaru, P. Chularuengoksorn. "Chemical modification of coal fly ash for the removal of phosphate from aqueous solution", Fuel, 2008

Publication

1%

4

Antoni, Juan Satria, Agung Sugiarto, Djwantoro Hardjito. "Effect of Variability of Fly Ash Obtained from the Same Source on the Characteristics of Geopolymer", MATEC Web of Conferences, 2017

Publication

1%

5

How-Ji Chen, Neng-Hao Shih, Chung-Hao Wu, Shu-Ken Lin. "Effects of the Loss on Ignition of Fly Ash on the Properties of High-Volume Fly Ash Concrete", Sustainability, 2019

1%

6	Submitted to Heriot-Watt University Student Paper	1 %
7	S. Ferreiro, D. Herfort, J.S. Damtoft. "Effect of raw clay type, fineness, water-to-cement ratio and fly ash addition on workability and strength performance of calcined clay – Limestone Portland cements", Cement and Concrete Research, 2017 Publication	1 %
8	R. K. Sharma, J. Hymavathi. "Effect of fly ash, construction demolition waste and lime on geotechnical characteristics of a clayey soil: a comparative study", Environmental Earth Sciences, 2016 Publication	1 %
9	Wang, A.. "Fly ash effects: I. The morphological effect of fly ash", Cement and Concrete Research, 2003 Publication	1 %
10	es.scribd.com Internet Source	<1 %
11	Submitted to IIT Delhi Student Paper	<1 %
12	citeseerx.ist.psu.edu Internet Source	<1 %

13	link.springer.com Internet Source	<1 %
14	Submitted to Emporia State University Student Paper	<1 %
15	discovery.dundee.ac.uk Internet Source	<1 %
16	J.C. Hower, K.R. Henke, S. Dai, C.R. Ward, D. French, S. Liu, U.M. Graham. "Generation and nature of coal fly ash and bottom ash", Elsevier BV, 2017 Publication	<1 %
17	Submitted to Mahidol University Student Paper	<1 %
18	repository.asu.edu Internet Source	<1 %
19	media.neliti.com Internet Source	<1 %
20	M. H. Fulekar, J. M. Dave. "Disposal of fly ash—an environmental problem", International Journal of Environmental Studies, 1986 Publication	<1 %
21	Submitted to Brunel University Student Paper	<1 %
22	Submitted to University of Sheffield Student Paper	<1 %

23

Xuan, X.. "Selective catalytic reduction of NO by ammonia with fly ash catalyst^{^*}", Fuel, 20030301

Publication

<1 %

24

Submitted to SVKM International School

Student Paper

<1 %

25

Submitted to University of Hong Kong

Student Paper

<1 %

26

Aiqin Wang, Chengzhi Zhang, Wei Sun. "Fly ash effects: I. The morphological effect of fly ash", Cement and Concrete Research, 2003

Publication

<1 %

Exclude quotes

Off

Exclude matches

Off

Exclude bibliography

Off

Simple Mechanical Beneficiation Method of Coarse Fly Ash with High LOI for Making HVFA Mortar

GRADEMARK REPORT

FINAL GRADE

/0

GENERAL COMMENTS

Instructor

PAGE 1

PAGE 2

PAGE 3

PAGE 4

PAGE 5

PAGE 6