

ISSN 2461-1018




Reinventing Information Professionals

Proceedings





Menu



Reinventing Information Professionals

Copyright@2015 International Conference on Record & Library



Home

Conference Detail

Call for Paper

Important Dates

Registration Fee =

Tranport & Accomodation

Proceeding

Proceeding

Proceeding ICRL 2015

Invited speaker 1 Dr. Shaheen Majid (Nanyang Technological University)
Invited speaker 2 Dr. Hui-Yun Sung (National Chung Hsing University
Keynote Speaker 1 Kominfo Bpk. Bambang Heru Tjahyono
Keynote Speaker 2 Kepala Pusat PNRI Bpk. Ahmad Masykuri

Copyright@2015 International Conference on Record & Library

		10th October 2015
Time	Activity	Notes
07.30-09.00	Registration & Morning Break	Committee
09.00-09.10	Opening ceremony	Rektor Universitas Airlangga
09.10-09.20		Chief of the Committee
09.20-09.30		Sparkling Surabaya Dance Performance
09.30-10.00	Keynote Speaker	Dirjen Aplikasi dan Informatika Kemkominfo: Bambang Heru Tjahyono
		Information Professional on Information Era
10.00-10.30	Keynote Speaker	Kepala Pusat Pengembangan Bahan Pustaka & Jasa Informasi PNRI: Ahmad Masykuri
		Resource sharing koleksi digital
10.30-11.45	Speaker	Nanyang Technological University Singapore : Shaheen Majid
		Challenges of training LIS professionals in Singapore
	Moderator	Imas Maesaroh
11.45-13.00	Break	Committee
13.15-14.30	Speaker	National Chung Hsing University Taiwan: Hui Yun Sung
		Diversity and inclusion: Preparing LIS graduates for the 21st Century
	Moderator	Imas Maesaroh
14.30-14.50	Afternoon Break	Committee
14.50-16.00	Paralel session 1	Garuda Mukti Room 5th Floor (Moderator: Imas Maesaroh)
14.50-16.15	Paralel session 2	Room 301 3rd floor (Moderator: Fitri Mutia)
14.50-16.00	Paralel session 3	Room Sidang Pleno 3rd Floor (Moderator: Amelia Marihesya)
16.00-17.00	Paralel session 4	Garuda Mukti Room 5th Floor (Moderator: Imas Maesaroh)
16.15-17.10	Paralel session 5	Room 301 3rd floor (Moderator: Amelia Marihesya)
16.00-17.10	Pararel session 6	Room Sidang Pleno 3rd Floor (Moderator: Dyah Puspitasari)
17.15-17.30	Closing ceremony	Chief of the Committee
17.30-19.00	Break & preparation to Gala Dinner	Accomodated by UNAIR shuttle bus
19.00-21.00	Gala Dinner	Swiss Belinn Hotel
		11th October 2015
Time	Activity	Notes
07.30-08.00	UNAIR Library Kampus B Meeting Point	
08.00-09.30	UNAIR Library Tour	UNAIR library
09.30-12.30	Social activity	Surabaya City Tour
		Dati Malia Tarra

12.30-13.30	Lunch	Nasi Udang Bu Rudi
		Bebek Songkem Madura
13.30-14.00	Back to UNAIR Kampus B	See you next year

		Paralel Sessions
Session	Author/s	Paper Tittle
Session I	Siana Halim, Dian Wulandari,	Library for the Digital Natives Generation: What to do
Garuda Mukti Room 5th	Garuda Mukti Room 5th Demmy Kasih, Felecia, Inggrid	
	Petra Christian University Library	
		Fulfillment Research Resources through Access Financial Report for Go Public Company
	Perpustakaan STIE Perbanas Surabaya	at Library of STIE Perbanas Surabaya
		Individual Abilities Outcome for Using Internet Media Literacy Among Boarding School
	D3 Library Technician Fakultas Vokasi UNAIR	Students (Case Study at Pesantren Bahrul Ulum Jombang, Indonesia)
		Digital Library and Institutional Repository for Supporting Information Literacy
	Perpustakaan STIE Perbanas Surabaya	
Session 2	Dyah Puspitasari	Implementation of record management at faculty of engineering University of indonesia
Room 301 3rd floor	D3 Library Technician Fakultas Vokasi UNAIR	
		Record Appraisal: Several Methods and Design in Indonesia
ß.	Universitas Indonesia	
		The Analysis of Archive Centre on Institute of Agricultural Bogor as a Designing Model
	Perpustakaan FITK UIN Syarif Hidayatullah Jakar	Perpustakaan FITK UIN Syarif Hidayatullah Jakan for Archive Centre on State Islamic University Syarif Hidayatullah Jakarta
	Sintha Ratnawati, Yuli Rahmawati	Digital Preservation of Photojournalism Case Study of the Kompas Daily
	Harian Kompas Jakarta	
***	Sianiwati Goenharto	Intra and Extra-Oral Photograph for Orthodontic Records
	Teknik Kesehatan Gigi Unair	
Session 3	Anisa Sri Restanti	Challenges and Strategies to Develop a Positive Image of the Library
Room Sidang Pleno 3rd	Room Sidang Pleno 3rd UPT Perpustakaan Universitas Jenderal Soedirman	U
	Fahriyah	Marketing Strategy in Surabaya City Archieves and Libraries
	FISIP Universitas Wijaya Kusuma Surabaya	
		"EF" Method for Determination Books Inventory Number on Book Acquisition at
	Perpustakaan Universitas Lampung	Library of Lampung University
	oawi,	Utilization of Information and Communication Technology in Coordination Between
	Muhammad Irsyad Alfatih	the National Library with the Provincial Library

	Program Magister Ilmu Perpustakaan, Ul	
Session 4	Dessy Harisanty	The Reading Behavior of Street Children
Garuda Mukti Room 5tl	Garuda Mukti Room 5th D3 Library Technician Fakultas Vokasi UNAIR	
		Information Seeking Behaviour of Senior High School Student on General Flection:
	Departemen Perpustakaan & Info Universitas Ind Case Study In Indonesia	Case Study In Indonesia
	Fitri Mutia	Library Access for Student with Special NeedinInclusion School Surabaya
	Library and Information Dept. FISIP UNAIR	
Session 5	Nisa Adelia	Librarian and Traditional Knowledge : A Study Of Urgany and The Dolo Of Librarian
Room 301 3rd floor	Universitas Indonesia	In Traditional Knowledge
		Evaluation of the Library and Archives of East Java's workshop as a Knowledge Sharing
	Library and Information Dept. FISIP UNAIR	Form of Jawatimuran Local Wisdom Preservation
	Mohammad Rosyihan Hendrawan	Leading Knowledge Management in the International Organization :
	Prodi Ilmu Perpustakaan FIA UB	The United States Agencyfor International Development (USAID) Perspective
Session 6	Mohamad Rotmianto, Eko Wahyudi	Developing Plugin e-DDC as an Additional Application for Senavan Library Management
Room Sidang Pleno 3rd	Room Sidang Pleno 3rd TK & SD Negeri Unggulan Kabupaten Magetan	System with PHP Language Programming and MySOI Database
	ıwanti	Information Retrieval Document Classified with K-Nearest Neighbor
	Prodi Sistem Informasi FST UNAIR	
		Arabic Alphabet Retrieval System for OPAC with Digital Tree Method
	D3 Library Technician Fakultas Vokasi UNAIR	
		Big Data, Data Analyst, and Improving the Competence of Librarian
	Fak. Teknologi Informasi UKSW Salatiga.	

Daftar Isi

Arabic Alphabet Retrieval System for OPAC Using Digital Tree Method	4
Maisyahtus Su'adaa Irfana, Moch Yasin Big Data, Data Analyst, and Improving the Competence of Librarian	1-5
Albertus Pramukti Narendra	6-11
Challenges and Strategies to Develop a Positive Image of the Library	
Anisa Sri Restanti	12-17
Developing Plugin e-DDC as an Additional Application for Senayan	
Library Management System with PHP Language Programming and	
MySQL Database	
Mohamad Rotmianto	18-36
Digital Library and Institutional Repository for Supporting Information Literacy	
Munaviarch, Die Eka Pravitno	37.40
Digital Preservation of Photojournalism (Case Study of the Kompas Daily)	
Sintha Ratnawati dan Yuli Rahmawati	41-50
"EF" Method for Determination Books Inventory Number on Book Acquisition	
at Library of Lampung University	
Erni Fitriani	51-55
Evaluation of the Library and Archives of East Java's workshop as	
a Knowledge Sharing Form of Jawatimuran Local Wisdom Preservation	
Ragil Tri Atmi	56-60
Fulfillment Research Resources through Access Financial Report for	
Go Public Company at Library of STIE Perbanas Surabaya	
Melati Purba Bestari	61-64
Implementation of Record Management at Faculty of Engineering	
University of Indonesia	
Dyah Puspitasari	65-75
Individual Abilities Outcome for Using Internet Media Literacy Among	
Boarding School Students (Case Study at Pesantren Bahrul Ulum Jombang, Indonesia)	
Endang Fitriyah	76-80
Information Retrieval Document Classified with K-Nearest Neighbor	
Alifian Sukma, Badrus Zalam, Endah Purwanti	81-84
Information Seeking Behaviour of Senior High School Student on General	
Election In Indonesia	
Margareta Aulia Rahman dan Yeni Budi Rachman	85-89
Intra and Extra-Oral Photograph in Orthodontic Records	
Sianiwati Goenharto	90-94
Leading Knowledge Management in the International organization: United States	
Agency for International Development (USAID) Perspective	
Mohammad Rosyihan Hendrawan	95-99

Librarian and Traditional Knowledge: A Study of Urgency and	
The Role of Librarian in Traditional Knowledge	
Nisa Adelia	100-104
Library Access for Student with a Special Need in Inclusion School	
Fitri Mutia	105-109
Library for the Digital Natives Generation: What to do	
Siana Halim, Dian Wulandari, Demmy Kasih, Felecia, Inggrid	110-114
Marketing Strategy In Surabaya City Archieves And Library	
Fahriyah	115-119
Peran Perpustakaan Nasional Dalam Resource Sharing Koleksi Digital Perpustakaan	
Drs. Ahmad Masykuri	120-126
Record Appraisal: Several Methods and Design in Indonesia	
Dina Oktaviana	127-131
The Reading Behavior of Street Children	
Dessy Harisanty	132-138
Utilization of Information and Communication Technology in	
Coordination Between the National Library with the Provincial Library	
Dimas A. Gammayani, Irham Hanif Nabawi, Muhammad Irsyad Alfatih	139-143
	Marie Marconi

Library for the Digital Natives Generation: What to do

Siana Halim, Dian Wulandari¹, Demmy Kasih, Felecia, Inggrid Petra Christian University

Abstract

Nowadays, people does not need to go to the library for searching knowledge or information. World does change. We come to the new generation that so called as digital native generation. Information can be search through the gadgets on hands which connected to the internet. Then comes the question. Is the library still important? What the library should do? It is no wonder that most of the libraries have decreasing number of visitors as well as decreasing number of books that out of the shells. This paper describes the characteristics of the digital native, their habit in learning and reading books. It also summarized some discussions among the head of the three university libraries in Surabaya, i.e, Intitut Teknologi Sepuluh (ITS) Nopember Surabaya, Petra Christian University (PCU), Surabaya Universities (Ubaya). The results of the discussion shows, that library has to be changed so that they can accommodate the needs of the digital native. It is not only the place for borrowing books, but also the place for doing discussion, watching videos and listening to audios, and of course the online materials must be provided to encounter the decreasing visitors.

Key words: digital native, library, statistics

Nowadays, library is not the solely place for achieving information through books or other resources. World does change, trough internet access information is ready on hands immediately. No wonder that most of the university libraries, particularly in Surabaya, have decreasing number of visitors as well as decreasing number of books that out of the shells. As it is reported by Wulandari (2011), the physical visitors of PCU library is 2008-2009 were 119.284 or 431 persons/day. In 2010-2011 it was increasing to be 128.554 persons or 466 persons/day, and in 2011-2012 it was significantly decreasing to be 106.809 or 384 persons/day. In recent days the number of physical visitors is increasing, but the number of borrowed books is decreasing. In a focus group discussion (FGD, 2015) at the PCU Library, it is agreed in the discussion that the physical visitors of the libraries is increasing but the number of borrowed books are significantly decreasing. That FGD was let by the heads of the Institut Teknologi Sepuluh Nopember (ITS) library, Surabaya University library and PCU library. This phenomena is avoidable, since the students, who are the main customers of the university libraries, are digital native generation.

Digital native or net generation is a generation which was born after 1994. Digital native is a young generation that "native" in the language of digital era (Prensky, 2001). The digital natives are digital literate, connected, immediate, experiential, prolific communicators (social), work in a team, their preference is for structure rather than ambiguity, oriented toward making observations, visual and kinesthetic, take part

¹ Korespondensi: Dian Wulandari. Petra Christian University Library, Surabaya. Jalan Siwalankerto 21-31. Telepon: +6231-2983212. Email: dian@petra.ac.id.

in the community activities. Digital natives are nontraditional learners (Oblinger and Oblinger, 2005). This generation grew in the World Wide Web era, interact closely with gadgets, and search the information through their gadgets (Suprapto, 2010).

Therefore in this paper, we explore the digital native characteristics and their style in learning and acquisitioning the information that they need.

Methods

This research was conducted via surveys to 460 university students which studies in five universities in Surabaya. Those five universities are Institut Tekonologi Sepuluh Nopember Surabaya (ITS) with 92 (20%) respondents, Universitas Pembangunan Nasional-Veteran (UPN) with 48 (10.4%) respondents, Universitas Kristen Petra (UKP) with 186 (40.4%) respondents, Universitas Surabaya (UBAYA) with 87 (18.9%) respondents and Universitas Widya Mandala (UWM) with 47(10.3%) respondents. The proportion of respondents from each university is depend on the size of the library. ITS and UPN are state universities, while UKP, UBAYA dan UWM are private universities.

The respondents distributed from class of 2010 to class of 2014 with percentage, 5%, 22.8%, 18.5%, 20% and 33.7% consecutively. Most of them are undergraduate (97.4%), only 1.1% are diploma, and the rest are graduate students. Moreover, statistics descriptive are used to explore and describe the characteristics of the data.

Results

In overall most of the students (67.2%) read references books and only 32.8% do not read references books. Among them 150 students do not have textbooks nor e-books, 142 have textbooks, 78 collected e-books, and 90 collected textbooks and e-books. During classes, 61 respondents only listening to the class, 248 respondents only take a note, 13 drawing mind mapping, and 9 search through the internet. Most of them are often to use printed, digital, hand note and module for learning, and 46.1% are very often to use internet (see Table 1).

Listening to music and searching information through internet are the two most frequent activities the students do with their PC (see Table 2). The digital native prefer to work in team (48.7%) than individually (see Table 3). Among several types of social media, 70.1% of the students are often or very often exist in the Instagram (see Table 4). Most of every students has laptops and smart phone (see Table 5).

Table 1 Media Used for Learning

Media	Never	Seldom	Sometimes	Often	Very often
Printed	2.6%	11.7%	27.0%	42.0%	16.7%
Digital	3.6%	14.6%	28.7%	37.2%	16.1%
Hand note	0.9%	6.1%	17.6%	38.7%	36.7%
Slide/handout	1.3%	5.9%	15.9%	44.8%	32.2%
Module	3.3%	10.0%	27.8%	40.4%	18.5%
Article in printed media	6.7%	25.0%	38.3%	23.9%	6.1%
Radio/TV	20.9%	32.4%	30.9%	11.7%	4.1%
Picture/graphic/chart	9.6%	23.0%	37.6%	22.8%	7.0%
Recorded audio/video	24.1%	36.5%	24.8%	11.7%	2.8%
Model	20.9%	31.1%	31.7%	11.7%	4.6%
Internet	0.9%	3.3%	10.4%	39.3%	46.1%

Table 2 PC Usage

Computer usage	Never	Seldom	Enough	Often	Very often
Document (e.g. Word, excel)	0.00%	1.30%	14.30%	48.50%	35.90%
Picture editing (e.g. Photoshop)	19.40%	24.10%	34.80%	20.20%	10.40%
Audio and video editing	20.22%	26.74%	27.83%	16.52%	8.70%
Learning without internet	5.40%	5.90%	21.70%	36.70%	30.20%
Listening to music	0.70%	2.20%	8.00%	26.10%	63.00%
Playing games without internet	12.20%	9.30%	17.40%	26.10%	35.00%
Game online	28.91%	14.57%	16.09%	17.39%	23.04%
Searching information using	1.70%	2.20%	7.60%	26.70%	61.70%
internet					

Table 3 Percentage of Doing the Homework

Doing the homework	Never	Seldom	Enough	Often	Very often
Individually	1,3%	4,1%	15,0%	49,3%	30,2%
Copy the work of classmate	14,8%	27,0%	44,8%	12,8%	0,7%
Copy the work of seniors	44,6%	24,6%	23,5%	7,2%	0,2%
Work as a team	2,2%	5,4%	28,5%	48,7%	15,2%
Have recourse without payment	33,0%	14,6%	27,8%	20,4%	4,1%
Have recourse with payment	85,7%	5,9%	5,9%	2,4%	0,2%
Do nothing	60,9%	25,9%	10,4%	2,8%	0,2%

Tabel 4 Percentage of Social Media Activities

Social Media	Never	Seldom	Sometimes	Often	Very often
Facebook	7.2%	27.4%	27.0%	24.1%	14.3%
Twitter	22.2%	39.1%	24.8%	9.3%	4.6%
Path	42.8%	17.0%	15.2%	16.5%	8.5%
LinkedIn	74.3%	15.0%	6.5%	2.4%	1.7%
Instagram	14.1%	7.0%	11.7%	33.9%	33.3%
Pinterest	73.9%	10.2%	9.3%	3.7%	2.8%
Google+	38.9%	27.0%	17.6%	10.9%	5.7%

The results of Focus Group Discussion(FGD)

In the FGD all participants presented the profile of the library and its visitors, pattern or trend of the library visitors, efforts or programs which the librarians have done to facilitate the needs of the digital natives, and the future development of each library they

Table 5 Percentage of PC and Gadgets Ownership for Each University.

		·	,		_				_	
Univeristy	PC & Gadge	ets								
	PC	Laptop	Video	MP3	Digital	Smart	Modem	Printer	Scanner	Data
			Games	Player	Camera	Phone				Storage
Petra	42.5%	85.5%	26.3%	41.4%	47.3%	96.2%	41.9%	34.9%	23.7%	80.8%
Ubaya	51.1%	87.4%	20.7%	41.4%	41.4%	97.7%	34.5%	41.4%	31.0%	86.2%
UWM	47.1%	89.4%	21.3%	36.2%	38.3%	100.0%	29.8%	55.3%	25.5%	85.1%
ITS	30.4%	91.3%	6.5%	21.7%	23.9%	98.9%	30.4%	26.1%	14.1%	85.9%
UPN	45.8%	79.2%	18.8%	45.8%	39.6%	100.0%	41.7%	37.5%	20.8%	89.6%

represented. There are three publics universities in Surabaya (Institut Teknologi Sepuluh Nopember Surabaya, Universitas Airlangga and Universitas Negeri Surabaya) and more than 30 private universities (Pemkot Surabaya, 2015). However, this FGD was followed only by three universities which represents the public and private universities. The PCU was the host of this event, ITS represents the public university

and Ubaya represents the private university. The result of the discussion can be summarized as follows.

Petra Christian University Library (PCULib)

Nowadays, PCULib serves more than 8000 students from 6 faculties which includes 25 departments, and 2 post graduate programs. The PCULib is 4213.38 m2 and located in Gedung Radius Prawiro fl. 5-8. It has been operated since 1992.

In the digital native's era, the library in use is decreasing, but the visitors is increasing. The students use the library for discussions, doing their homework and discuss their activities in the student's organization.

Since 2012, for increasing the number of visitors, PCULib do several efforts such as: (1) Repositioning a new role as a community hub, where people of different communities and the campus community to interact, collaborate, and learn together.(2) Develop hybrid library concept, add digital collections through subscribe to many publishers, and produce repository. (3) Develop IT with interactive, colorful and rich of images web-based. (4) Enlarge the leisure reading room area. (5) Provide Good quality Wifi. (6) Utilize RFID for inventory control, verification and security.(7) Allowing the visitors to bring their personal books, notebooks, water junk, etc.(8) Use social media to inform, promote the library activities, gives door prize to attract visitors to attend the library promotion, etc. (9) Provide Information literacy training for students.

In near future, PCULib will provide several facilities to meet the digital natives' need. Those facilities are library/information commons, computer cluster, library training room, library cafe, audio visual room, ruang special/rare collection. PCULib will provide more ebooks and video database.

Institut Teknologi Sepuluh Nopember Surabaya Library (ITSLib)

ITSLib serves 18000 students from 6 faculties. The visitors of ITSLis is also decreasing. To increased the number of visitors ITSLib provide broadband internet, provide leisure reading room area, in which the visitors can bring food and beverage in that room. Café like reading room with good quality wifi.

ITSLib gets support from many corporates through the corporate social responsibility (CSR) programs and World Bank. Throught this program ITSLib has Sampoerna Corner, PLN Corner and IDISS ITS-World Bank.

ITSLib also develop many efforts for increasing the visitors as the PCULib has done.

Universitas Surabaya Library (UbayaLib)

UbayaLib serves students from 8 faculties and has ISO 9001:2008 certificate. It has multimedia, mini home theater and foto copy centre facitilities. UbayaLib are managed by 15 librarian with 13 stafs, who are work in 2 shift from 08.00-16.30 and 11.30-19.00.

UbayaLib has Mendeley and anti plagiarism softwares. The faculty members have Rp 400000/semester for buying books. Those books increased the UbayaLib collections significantly. Moreover, UbayaLib provides online service. All UbayaLib members can access the Ubayalib Digital Contents whereever they are. Those are some of the UbayaLib efforts to accommodate the digital natives' need.

Conclusion

It can be concluded that digital natives are generation which are always connected to the internet, no wonder they search of information through the web than going to the library. Additionally, they work in team, use social media intensively, and more than 95% of them have gadgets. This will be a challenge for the library to be exist in the digital native era.

To overcome that challenge, several efforts have to be done. The PCULib, ITSLib and UbayaLib develops digital collections, and more facilities to accommodate the needs of the digital natives.

References

- Focus Group Discussion Perpustakaan.(2005).Unpublished Research Report, Petra Christian University Library.
- Oblinger, D.G. and Oblinger, J.L. (2005). *Is it Age or IT: First Steps toward Understanding the Net Generation*. Educating the Net Generation. Retrieved from http://www.educause.edu/educatingthenetgen/
- Pemkot Surabaya. (2015). *Perguruan tinggi swasta*. Retrieved from http://www.surabaya.go.id/dinamis/?id=743
- Prensky, M. (2001). Digital Natives, Digital Immigrants. *On the Horizon*. (9) 5, pp. 1-6.
- Suprapto, Kahardityo. (March 14, 2010). Generasi Platinum yang Lekat dengan Gadget. *Tribunnews*. Retrieved April 1, 2011, from http://www.tribunnews.com/2010/03/14/generasi-platinum-yang-lekatdengan-gadget
- Wulandari, D. (2011).Mengembangkan Perpustakaan Sejalan dengan Kebutuhan Net Generation. *Visi Pustaka* 13(2), 16-24.