



ScienceDirect

## Procedia Engineering

*Open access*

Menu



Search in this journal

# Civil Engineering Innovation for a Sustainable

Edited by Antoni, Ima Muljati, Djwantoro Hardjito

Volume 125,

Pages 1-1156 (2015)

[< Previous vol/issue](#)

[Next vol/issue >](#)

Editorial *Open access*

### Preface

Antoni, Ima Muljati, Djwantoro Hardjito

Pages 1-4

[Download PDF](#)

Research article *Open access*

### Performance-based Contracting for Roads – Experiences of Australia and Indonesia

Reini Wirahadikusumah, Betty Susanti, Vaughan Coffey, Charles Adighibe

FEEDBACK

Pages 5-11

[Download PDF](#) Article preview 

Research article Open access

## Sensitivity Analysis of Risk from Stakeholders' Perception Case Study: Semarang-solo Highway Project Section I (Tembalang-Gedawang)

Asri Nurdiana, M. Agung Wibowo, Jati Utomo D. Hatmoko

Pages 12-17

[Download PDF](#) Article preview 

Research article Open access

## Returns to Scale in Buildings Construction Costs: Indonesian Cases

Andreas Wibowo

Pages 18-24

[Download PDF](#) Article preview 

Research article Open access

## The Analysis of Supply Chain Performance Measurement at Construction Project

M. Agung Wibowo, Moh Nur Sholeh

Pages 25-31

[Download PDF](#) Article preview 

Research article Open access

## The Practice of Time Management on Construction Project

Lok Siew Chin, Abdul Rahim Abdul Hamid

Pages 32-39

[Download PDF](#) Article preview 

Research article Open access

## Analysis of Factors Affecting Design Changes in Construction Project with Partial Least Square (PLS)

A.A. Gde Agung Yana, Rusdhi H.A., M. Agung Wibowo

Pages 40-45

 [Download PDF](#)    [Article preview](#) 

Research article    *Open access*

## Identification and Analyze of Influence Level on Waste Construction Management of Performance

Elizar, M. Agung Wibowo, Pinardi Koestalam

Pages 46-52


 [Download PDF](#)    [Article preview](#) 

Research article    *Open access*

## Structural Equation Model for Investigating Risk Factors Affecting Project Success in Surabaya

Herry Pintardi Chandra

Pages 53-59



 [Download PDF](#)    [Article preview](#) 

Research article    *Open access*

## Proactiveness of Contractors: A study of Indonesia

Harijanto Setiawan, Bilge Erdogan, Stephen O. Ogunlana

Pages 60-67



 [Download PDF](#)    [Article preview](#) 

Research article    *Open access*

## Competitive Aggressiveness of Contractors: A Study of Indonesia

Harijanto Setiawan, Bilge Erdogan, Stephen O. Ogunlana

Pages 68-74

 [Download PDF](#)    [Article preview](#) 

Research article    *Open access*

## Low-cost Apartment Program Implementation in Surabaya Metropolitan Area

Farida Rachmawati, Ria A.A. Soemitro, Tri Joko W. Adi, Connie Susilawati

Pages 75-82


 [Download PDF](#)    [Article preview](#) 

Research article    *Open access*

## Model of Learning/Training of Occupational Safety & Health (OSH) Based on Industry in the Construction Industry

Bambang Endroyo, Bambang E. Yuwono, Djemari Mardapi, Soenarto

Pages 83-88

 [Download PDF](#)    Article preview 

Research article    *Open access*

## Knowledge Management Maturity in Construction Companies

Mochamad Agung Wibowo, Rudi Waluyo

Pages 89-94

 [Download PDF](#)    Article preview 

Research article    *Open access*

## An Analysis of Bidding Strategy, Project Performance and Company Performance Relationship in Construction

Mohamad Agung Wibowo, I. Nyoman Yudha Astana, Rusdi H.A.

Pages 95-102



 [Download PDF](#)    Article preview 

Research article    *Open access*

## Initial Investigation for Potential Motivators to Achieve Sustainable Construction Safety and Health

Herry Pintardi Chandra

Pages 103-108

 [Download PDF](#)    Article preview 

Research article    *Open access*

## Improving Safety Among Small Organisations in the Construction Industry: Key Barriers and Improvement Strategies

Riza Yosia Sunindijo

Pages 109-116


 [Download PDF](#)    Article preview 

Research article    *Open access*

## Risk Analysis of BOT Scheme on Post-construction Toll Road

Yudi Harto Suseno, Muhammad Agung Wibowo, Bagus Hario Setiadji

Pages 117-123

 [Download PDF](#)    Article preview 

Research article    *Open access*

## Best Practice for Financial Models of PPP Projects

Fredy Kurniawan, Sri Wiwoho Mudjanarko, Stephen Ogunlana

Pages 124-132


 [Download PDF](#)    Article preview 

Research article    *Open access*

## Credit Enhancement and its Risk Factors for IPP Projects in Asia: An Analysis by Network Theory

Abu Naser Chowdhury, Po-Han Chen, Robert Tiong

Pages 133-142

 [Download PDF](#)    Article preview 

Research article    *Open access*

## Successful Criteria for Large Infrastructure Projects in Malaysia

Md. Asrul Nasid Masrom, Mohd Hilmi Izwan Abd Rahim, Sulzakimin Mohamed, Goh Kai Chen, Riduan Yunus

Pages 143-149



 [Download PDF](#)    Article preview 

Research article    *Open access*

## Analysis of Rainfall-runoff Neuron Input Model with Artificial Neural Network for Simulation for Availability of Discharge at Bah Bolon Watershed

Setiono, Rintis Hadiani

Pages 150-157

 [Download PDF](#)    Article preview 



Research article    *Open access*

FEEDBACK 

## Self and Artificial Air Entrainment in Steep Channel

Yeri Sutopo, Budi S. Wignyosukarto, Bambang Yulistyanto, Istiarto

Pages 158-165

 [Download PDF](#)   Article preview 

Research article   *Open access*

## The Application of Rainfall-Runoff-inundation (RRI) Model for Inundation Case in Upper Citarum Watershed, West Java-Indonesia

Kania Dewi Nastiti, Yeonsu Kim, Kwansue Jung, Hyunuk An

Pages 166-172

 [Download PDF](#)   Article preview 

Research article   *Open access*

## Effects of Compost Thickness and Compaction on Methane Emissions in Simulated Landfills

Gabriel Andari Kristanto, Sesaria Marina Raissa, Evi Novita

Pages 173-178

 [Download PDF](#)   Article preview 

Research article   *Open access*

## Rainfall Erosivity Estimation for Northern and Southern Peninsular Malaysia using Fournier Indexes

Zul Azmi Mohtar, Ahmad Shukri Yahaya, Fauziah Ahmad

Pages 179-184

 [Download PDF](#)   Article preview 

Research article   *Open access*

## Impact of Climate Change on Streamflow in the Tropical Lowland of Kapuas River, West Borneo, Indonesia

Henny Herawati, Suripin, Suharyanto

Pages 185-192

 [Download PDF](#)   Article preview 


Research article   *Open access*

FEEDBACK 

## Royal Commission at Yanbu Environmental Regulations

Ayedh Al Shehai

Pages 193-198

 [Download PDF](#)   Article preview 

Research article   *Open access*

## Water Turbidity Impact on Discharge Decrease of Groundwater Recharge in Recharge Reservoir

Akhmad Azis, Hamzah Yusuf, Zulfiyah Faisal, Muhammad Suradi

Pages 199-206

 [Download PDF](#)   Article preview 

Research article   *Open access*

## Mathematical Modelling of Injection Wells for Flooding Prevention in Jakarta

Mohajit

Pages 207-212

 [Download PDF](#)   Article preview 

Research article   *Open access*

## Application of Large Scale Particle Image Velocimetry (LSPIV) to Identify Flow Pattern in a Channel

Tommy Ekamitra Sutarto

Pages 213-219

 [Download PDF](#)   Article preview 

Research article   *Open access*

## Sand Dynamics as a Tool for Coastal Erosion Management: A Case Study in Darwin Harbour, Northern Territory, Australia

Silvia G. Tonyes, Robert J. Wasson, Niels C. Munksgaard, Ken G. Evans, ... David K. Williams

Pages 220-228

 [Download PDF](#)   Article preview 

Research article   *Open access*

## The Change of Hydrological Regime in Upper Cikapundung Watershed, West Java Indonesia

Hary Pradiko, Arwin, Prayatni Soewondo, Yadi Suryadi  
Pages 229-235

 [Download PDF](#)    Article preview 

Research article    *Open access*

## Study on Water Balance in Poteran – A Small Island in East Java, Indonesia

Tatas, Agung Budipriyanto, Mohamad Khoiri, Wien Lestari, Askur Rahman  
Pages 236-242

 [Download PDF](#)    Article preview 

Research article    *Open access*

## Extending Public Water Supply in Peri-Urban Area: Technical-Engineering, Economic, and Environmental Consideration

Sri Maryati, An Nisaa' Siti Humaira  
Pages 243-249

 [Download PDF](#)    Article preview 

Research article    *Open access*

## The Presence of Jeringau (*Acorus Calamus*) as Flexible Vegetation Type in the Channel Against Flow Resistance

Maimun Rizalihadi, Dian Safiana  
Pages 250-256

 [Download PDF](#)    Article preview 

Research article    *Open access*

## The Influence of Single Zigzag Type Porous Groin in the Change of Beach Profile

Eldina Fatimah, Zouhrawaty, A. Ariff, Teuku Budi Aulia  
Pages 257-262

 [Download PDF](#)    Article preview 

Research article    *Open access*



## Evaluation of Drainage Channels Capacity in Ambon City: A Case Study on Wai Batu Merah Watershed Flooding

Cilcia Kusumastuti, Ruslan Djajadi, Angel Rumihin

Pages 263-269

[Download PDF](#) [Article preview](#) 

Research article [Open access](#)

## Experimental Assessment of Integrated Technology Application Used to Rain (WM4RR) & Floods Reduction (AR-DWIS) in Jakarta

Raden Djoko Goenawan, Ridwan Ridwan, Muhammad Sadly, Teddy Sudinda, ... Budi Harsoyo

Pages 270-276

[Download PDF](#) [Article preview](#) 

Research article [Open access](#)

## Log Jams at a Bridge with a Pier and a Bridge without Pier

Muhammad Islamy Rusyda

Pages 277-283

[Download PDF](#) [Article preview](#) 

Research article [Open access](#)

## The Submerged Breakwater as Prototype of Coastal Protection in Gili Trawangan, Lombok, Indonesia

Eko Pradjoko, Imam Bachtiar, Nanang Matalatta, Gatot Sugihartono

Pages 284-290

[Download PDF](#) [Article preview](#) 

Research article [Open access](#)

## Mapping of Ozone Gas (O<sub>3</sub>) Concentrations in Padang City

Vera Surtia Bachtiar, Slamet Raharjo, Yenni Ruslinda, Fitra Hayati, Desi Ratna Komala

Pages 291-297

[Download PDF](#) [Article preview](#) 

Research article [Open access](#)

## Correlation Equation to Predict HHV of Tropical Peat Based on its Ultimate

FEEDBACK 

Wiwiek Setyawati, Enri Damanhuri, Puji Lestari, Kania Dewi

Pages 298-303

 [Download PDF](#)    Article preview 

Research article    *Open access*

## Identification of Extreme Events in Climate Data from Multiple Sites

Heri Kuswanto, Shofi Andari, Erma Oktania Permatasari

Pages 304-310


 [Download PDF](#)    Article preview 

Research article    *Open access*

## Prediction of Liquefaction Potential Study at Bantul Regency the Province of Special Region of Yogyakarta Indonesia

John T. Hatmoko, Hendra Suryadharma

Pages 311-316

 [Download PDF](#)    Article preview 

Research article    *Open access*

## Strength Performance of Iowa Soils Stabilized with Biofuel Industry Co-product

Halil Ceylan, Sungwan Kim, Ali Ulvi Uzer, Bo Yang

Pages 317-323



 [Download PDF](#)    Article preview 

Research article    *Open access*

## Physical Properties and Mineral Content of Sidoarjo Mud Volcano

Luky Handoko, Ahmad Rifa'i, Noriyuki Yasufuku, Ryohei Ishikura

Pages 324-330

 [Download PDF](#)    Article preview 

Research article    *Open access*

## Effect of Area Development on the Stability of Cut Slopes

Yulindasari Sutejo, Nurly Gofar

Pages 331-337

 [Download PDF](#)    Article preview 



FEEDBACK 

Research article   *Open access*

## The Shape of Slide Surface of Gravity Retaining Walls Construction on Sand by Small Scale Sinusoidal Dynamic Load Tests

Anissa Maria Hidayati, Sri Prabandiyani RW, I. Wayan Redana

Pages 338-344

 [Download PDF](#)   Article preview 

Research article   *Open access*

## Determination of Shear Wave Velocity Using Multi-channel Analysis of Surface Wave Method and Shear Modulus Estimation of Peat Soil at Western Johore

Adnan Zainorabidin, Mohd Jazlan Mad Said

Pages 345-350



 [Download PDF](#)   Article preview 

Research article   *Open access*

## Stress-path on the Hydraulic Fracturing Test of the Clay Core of Rock Fill Dams in the Laboratory

Didiek Djarwadi, Kabul B. Suryolelono, Bambang Suhendro, Hary C. Hardiyatmo

Pages 351-357

 [Download PDF](#)   Article preview 

Research article   *Open access*

## Analysis of Geotextile Reinforced Road Embankment Using PLAXIS 2D

Paravita Sri Wulandari, Daniel Tjandra

Pages 358-362



 [Download PDF](#)   Article preview 

Research article   *Open access*

## Analysis of Piled Raft Foundation on Soft Soil Using PLAXIS 2D

Paravita Sri Wulandari, Daniel Tjandra

Pages 363-367

 [Download PDF](#)   Article preview 

Research article   *Open access*

FEEDBACK 

## A Combined Flume-imaging Technique for Measuring Fluvial Erosion of Cohesive Stream Bank Soils

Tommy E. Sutarto

Pages 368-375

 [Download PDF](#)    Article preview 

Research article    *Open access*

## Determination of Unsaturated Soil Properties and Slope Deformation Analysis Due to the Effect of Varies Rainfall

Sony Pramusandi, Ahmad Rifa'i, Kabul B. Suryolelono

Pages 376-382

 [Download PDF](#)    Article preview 

Research article    *Open access*

## Investigation of the Consolidation Drainage of High Water Content Clay by Siphon Method through Unsaturated Filter

Shodai Soda, Ryohei Ishikura, Noriyuki Yasufuku, Luky Handoko

Pages 383-389

 [Download PDF](#)    Article preview 

Research article    *Open access*

## Dynamic Soil Compaction–recent Methods and Research Tools for Innovative Heavy Equipment Approaches

Holger Pankrath, Marco Barthel, Alexander Knut, Matteo Bracciale, Ralf Thiele

Pages 390-396

 [Download PDF](#)    Article preview 

Research article    *Open access*

## Innovative Reinforced Soil Structures for High Walls and Slopes Combining Polymeric and Metallic Reinforcements

Matteo Lelli, Riccardo Laneri, Pietro Rimoldi

Pages 397-405

 [Download PDF](#)    Article preview 

Research article   *Open access*

## Bearing Capacity of Pile Foundations Embedded in Clays and Sands Layer Predicted Using PDA Test and Static Load Test

Gogot Setyo Budi, Melisa Kosasi, Dewi Hindra Wijaya

Pages 406-410

 [Download PDF](#)   Article preview 

Research article   *Open access*

## Generalized Additive Models for Estimating Motorcycle Collisions on Collector Roads

Machsus Machsus, Rachmad Basuki, Amalia Firdaus Mawardi

Pages 411-416


 [Download PDF](#)   Article preview 

Research article   *Open access*

## Predicting the Remaining Service Life of Road Using Pavement Condition Index

Ary Setyawan, Jolis Nainggolan, Arif Budiarto

Pages 417-423

 [Download PDF](#)   Article preview 

Research article   *Open access*

## The Effect of Pavement Condition on Vehicle Speeds and Motor Vehicles Emissions

Ary Setyawan, Irvan Kusdiantoro, Syafi'i

Pages 424-430

 [Download PDF](#)   Article preview 

Research article   *Open access*

## Study on BIM Utilization for Design Improvement of Infrastructure Project

Masaru Minagawa, Shunji Kusayanagi

Pages 431-437

 [Download PDF](#)   Article preview 

Research article   *Open access*

## Needs Analysis of the Bridge Infrastructures Crossing over the Musi River of Palembang

Joni Arliansyah, Adi Taruna, Rhaptyalyani, Astri Yuli Kurnia

FEEDBACK 

Pages 438-444



 [Download PDF](#)    Article preview 

Research article    *Open access*

## Trip Attraction Model Using Radial Basis Function Neural Networks

Joni Arliansyah, Yusuf Hartono

Pages 445-451


 [Download PDF](#)    Article preview 

Research article    *Open access*

## Using Advanced Materials of Granular BRA Modifier Binder to Improve the Flexural Fatigue Performance of Asphalt Mixtures

Muhammad Karami, Hamid Nikraz

Pages 452-460

 [Download PDF](#)    Article preview 

Research article    *Open access*

## Traffic Performance Analysis of u-turn and Fly Over u-turn Scenario; A Case Study at Soekarno Hatta Road, Palembang, Indonesia

Rhaptalyani H. Della, Hanafiah, Joni Arliansyah, Riga Artiansyah

Pages 461-466

 [Download PDF](#)    Article preview 

Research article    *Open access*

## Modelling Road Traffic Noise for Collector Road (Case Study of Denpasar City)

Putu Alit Suthanaya

Pages 467-473

 [Download PDF](#)    Article preview 

Research article    *Open access*

## Development of Asphalt Pavement Temperature Model for Tropical Climate Conditions in West Bali Region

I. Made Agus Ariawan, Bambang Sugeng Subagio, Bagus Hario Setiadji

Pages 474-480

FEEDBACK 

[Download PDF](#) [Article preview](#) 

Research article [Open access](#)

## Does Demographic Pattern Matter for Sustainable Infrastructure Policy?

Ferry Hermawan, Tutik Rachmawati, Herry Ludiro Wahyono

Pages 481-488

[Download PDF](#) [Article preview](#) 

Research article [Open access](#)

## Applying Input-output Model to Estimate the Broader Economic Benefits of Cipularang Tollroad Investment to Bandung District

Ridwan Anas, Ofyar Z. Tamin, Sony S. Wibowo

Pages 489-497


[Download PDF](#) [Article preview](#) 

Research article [Open access](#)

## Optimization of River Transport to Strengthen Multimodal Passenger Transport System in Inland Region

Said

Pages 498-503


[Download PDF](#) [Article preview](#) 

Research article [Open access](#)

## An Analysis of Out-of-home Non-work Activity Time Use and Timing Behaviour Based on Work Schedule and Trip Time

Melawaty Agustien, Ade Sjafruddin, Harun Al Rasyid S. Lubis, Sony S. Wibowo

Pages 504-511

[Download PDF](#) [Article preview](#) 

Research article [Open access](#)

## Transportation Demand Management: A Park and Ride System to Reduce Congestion in Palembang City Indonesia

Erika Buchari

Pages 512-518

FEEDBACK 

[Download PDF](#) [Article preview](#) 

Research article [Open access](#)

## The Importance of Human Resources Development and its Impact in Increasing of National Port Productivity

Erika Buchari, Hasan Basri

Pages 519-525

[Download PDF](#) [Article preview](#) 

Research article [Open access](#)

## The Delays for Signalized Intersection Using ATCS Data and Field Survey Method at Kerten-Intersection of Surakarta

Alfia Magfirona, Nurul Hidayati, Ika Setyaningsih, Gotot Slamet

Pages 526-533

[Download PDF](#) [Article preview](#) 

Research article [Open access](#)

## Simultaneous in-situ Stiffness and Anomalies Measurement on Pavement Subgrade Using Tomography Surface Waves Technique

Sri Atmaja P. Rosyidi

Pages 534-540

[Download PDF](#) [Article preview](#) 

Research article [Open access](#)

## The Effective Strategy in the Management of “Pantura” Lane Road, Java - Indonesia

Hary Agus Rahardjo, Dwi Dinariana, Fitri Suryani

Pages 541-546

[Download PDF](#) [Article preview](#) 

Research article [Open access](#)

## Railway Track Subgrade Failure Mechanisms Using a Fault Chart Approach

Kristianto Usman, Michael Burrow, Gurmel Ghataora

Pages 547-555

[Download PDF](#) [Article preview](#) 

FEEDBACK 





Research article   *Open access*

## Analysis of Hub-and-spoke Airport Networks in Java Island, Based on Cargo Volume and Freight Ratio

Gito Sugiyanto, Purwanto Bektı Santosa, Aris Wibowo, Mina Yumei Santi

Pages 556-563

 [Download PDF](#)   Article preview 

Research article   *Open access*

## Traffic Flow Quality as Part of Network Quality for a Sparse Road Network

Hitapriya Suprayitno

Pages 564-570


 [Download PDF](#)   Article preview 

Research article   *Open access*

## Effect of Habit and Car Access on Student Behavior Using Cars for Traveling to Campus

Rudy Setiawan, Wimpy Santosa, Ade Sjafruddin

Pages 571-578

 [Download PDF](#)   Article preview 

Research article   *Open access*

## A Case Study of Low Compressive Strength of Concrete Containing Fly Ash in East Java Indonesia

M. Sigit Darmawan, Ridho Bayuaji, Nur Ahmad Husin, Chomaedhi, Ismail Saud

Pages 579-586


 [Download PDF](#)   Article preview 

Research article   *Open access*

## Experimental Investigation on the Properties of Lightweight Concrete Containing Waste Oil Palm Shell Aggregate

Kim Hung Mo, U. Johnson Alengaram, Mohd Zamin Jumaat

Pages 587-593

 [Download PDF](#)   Article preview 

Research article   *Open access*

FEEDBACK 

## Drying Shrinkage of Slag Blended Fly Ash Geopolymer Concrete Cured at Room Temperature

Partha Sarathi Deb, Pradip Nath, Prabir Kumar Sarker

Pages 594-600

[Download PDF](#) [Article preview](#) 

Research article [Open access](#)

## Early Age Properties of Low-calcium Fly Ash Geopolymer Concrete Suitable for Ambient Curing

Pradip Nath, Prabir Kumar Sarker, Vijaya B. Rangan

Pages 601-607

[Download PDF](#) [Article preview](#) 

Research article [Open access](#)

## Improvement of Concrete Durability by Nanomaterials

Saloma, Amrinsyah Nasution, Iswandi Imran, Mikrajuddin Abdullah

Pages 608-612

[Download PDF](#) [Article preview](#) 

Research article [Open access](#)

## Building a Green Swimming Pool by Using Concrete with Aggregates from Demolition Waste

Gerard H.P. Hol

Pages 613-616

[Download PDF](#) [Article preview](#) 

Research article [Open access](#)

## Mechanical Behavior of Reactive Powder Concrete with Glass Powder Substitute

Widodo Kushartomo, Ika Bali, Budi Sulaiman

Pages 617-622


[Download PDF](#) [Article preview](#) 

Research article [Open access](#)

## Corrosion Behaviours of High Strength TMT Steel Bars for Reinforcing Cement Concrete Structures

Md. Aminul Islam

Pages 623-630

 [Download PDF](#)    Article preview 

Research article    *Open access*

## Improving Microstructures of Concrete Using $\text{Ca}(\text{C}_{18}\text{H}_{35}\text{O}_2)_2$

Agus Maryoto

Pages 631-637

 [Download PDF](#)    Article preview 

Research article    *Open access*

## Influence of Prestressed Force in the Waste Tire Reinforced Concrete

Agus Maryoto, Nor Intang Setyo Hermanto, Yanuar Haryanto, Sugeng Waluyo, Nur Alvi Anisa

Pages 638-643


 [Download PDF](#)    Article preview 

Research article    *Open access*

## Flexural Capacity of Concrete Beams Strengthened Using GFRP Sheet after Seawater Immersion

Mufti Amir Sultan, Rudy Djamaluddin, Wihardi Tjaronge, Herman Parung

Pages 644-649

 [Download PDF](#)    Article preview 

Research article    *Open access*

## The Strength of Alkali-activated Slag/fly Ash Mortar Blends at Ambient Temperature

Arie Wardhono, David W. Law, Anthony Strano

Pages 650-656

 [Download PDF](#)    Article preview 

Research article    *Open access*

## Compressive Strength of Asphalt Concrete Binder Course (AC-BC) Mixture Using Buton Granular Asphalt (BGA)

FEEDBACK 

Abdul Gaus, Tjaronge M.W., Nur Ali, Rudy Djamaluddin

Pages 657-662

 [Download PDF](#)    Article preview 

Research article    *Open access*

## The Control of Response Time in Self-healing of Granulated Cementitious Material by Water-soluble Film Coating

Yong-Soo Lee, Hong-Gi Kim, Tae-Han Song, Jae-Suk Ryou

Pages 663-668

 [Download PDF](#)    Article preview 

Research article    *Open access*

## Optimization of the Use of Volcanic Ash of Mount Sinabung Eruption as the Substitution for Fine Aggregate

Rahmi Karolina, Syahrizal, M.Agung Putra, Tito Agung Prasetyo

Pages 669-674

 [Download PDF](#)    Article preview 

Research article    *Open access*

## Authenticity Principle in Conservation of De Javasche Bank of Surabaya: Materials, Substance and Form

Timoticin Kwanda

Pages 675-684

 [Download PDF](#)    Article preview 

Research article    *Open access*

## Use of Biofuel Co-product for Pavement Geo-materials Stabilization

Ali Ulvi Uzer

Pages 685-691

 [Download PDF](#)    Article preview 

Research article    *Open access*

## Identification of Source Factors of Carbon Dioxide (CO<sub>2</sub>) Emissions in Concreting of Reinforced Concrete

FEEDBACK 

---

[Previous vol/issue](#)

[Next vol/issue](#) 

ISSN: 1877-7058

Copyright © 2021 Elsevier Ltd. All rights reserved



Copyright © 2021 Elsevier B.V. or its licensors or contributors.  
ScienceDirect® is a registered trademark of Elsevier B.V.



# Source details

## Procedia Engineering

Scopus coverage years: from 2009 to 2019

ISSN: 1877-7058

Subject area: Engineering: General Engineering

Source type: Conference Proceeding

[View all documents >](#)

[Set document alert](#)

[Save to source list](#) [Source Homepage](#)

CiteScore 2020  
**4.0** ⓘ

SJR 2020  
**0.320** ⓘ

SNIP 2020  
**1.437** ⓘ

[CiteScore](#) [CiteScore rank & trend](#) [Scopus content coverage](#)

Improved CiteScore methodology

CiteScore 2020 counts the citations received in 2017-2020 to articles, reviews, conference papers, book chapters and data papers published in 2017-2020, and divides this by the number of publications published in 2017-2020. [Learn more >](#)

×

CiteScore 2020

**4.0** =  $\frac{23,216 \text{ Citations 2017 - 2020}}{5,804 \text{ Documents 2017 - 2020}}$

Calculated on 05 May, 2021

CiteScoreTracker 2021 ⓘ

**4.7** =  $\frac{1,867 \text{ Citations to date}}{395 \text{ Documents to date}}$

Last updated on 05 October, 2021 • Updated monthly

### CiteScore rank 2020 ⓘ

Category	Rank	Percentile
Engineering		
General Engineering	#57/297	80th

[View CiteScore methodology >](#) [CiteScore FAQ >](#) [Add CiteScore to your site](#)

### About Scopus

- What is Scopus
- Content coverage
- Scopus blog
- Scopus API
- Privacy matters

### Language

- 日本語に切り替える
- 切换到简体中文
- 切换到繁體中文
- Русский язык

### Customer Service

- Help
- Contact us





Ads by Google

[Stop seeing this ad](#)[Why this ad? ⓘ](#)

# Procedia Engineering

COUNTRY

SUBJECT AREA AND CATEGORY

PUBLISHER

H-INDEX

[Netherlands](#)[Engineering](#)  
[Engineering \(miscellaneous\)](#)[Elsevier BV](#)

74

Universities and  
research  
institutions in  
Netherlands

**Download the  
Secure  
Browser**

Secure your netv  
and endpoints with  
in malware & phis  
protection.





## PUBLICATION TYPE

## ISSN

## COVERAGE

## INFORMATION

Conferences and  
Proceedings


18777058

2009-2019

[Homepage](#)

## SCOPE

Information not localized

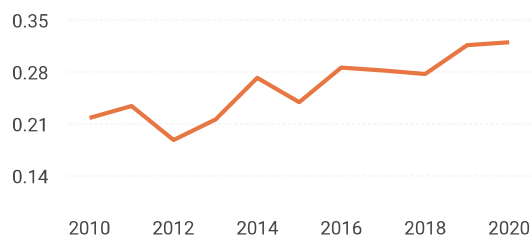
 Join the conversation about this journal

### Download the Secure Browser

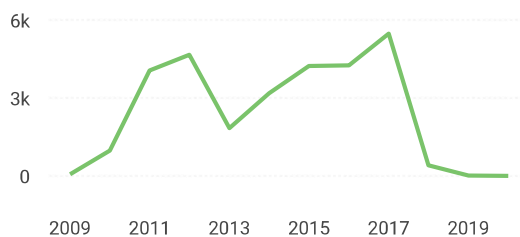
Secure your network and endpoints with built-in malware & phishing protection. Google



## SJR

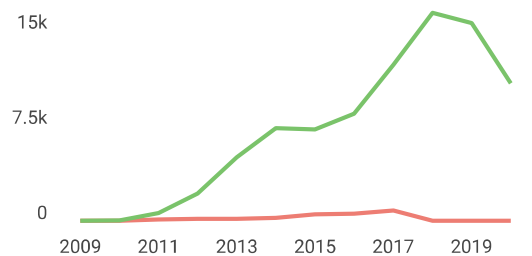


## Total Documents

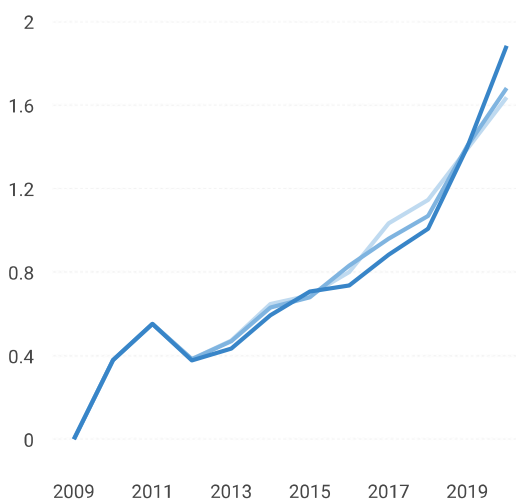


## Total Cites

## Self-Cites

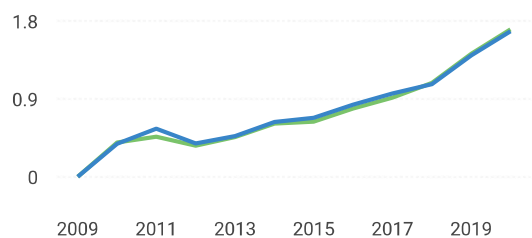


## Citations per document



## External Cites per Doc

## Cites per Doc



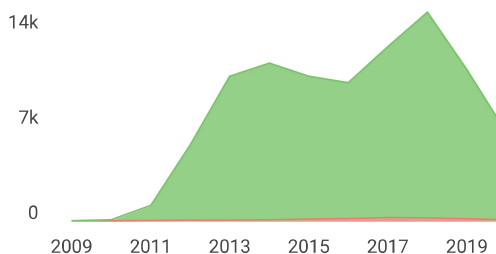
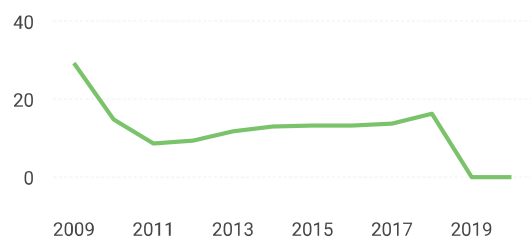
## % International Collaboration



## Citable documents

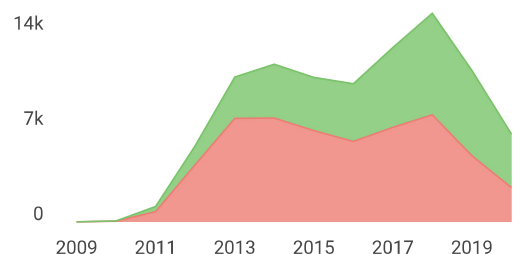
## Non-citable documents





Cited documents

Uncited documents



Procedia Engineering

Not yet assigned  
quartile

SJR 2020  
0.32

powered by scimagojr.com

← Show this widget in  
your own website

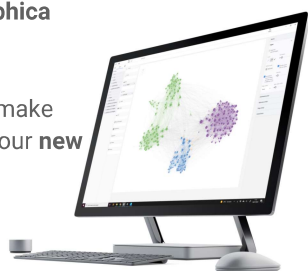
Just copy the code below  
and paste within your html  
code:

`<a href="https://www.scimag`

## SCImago Graphica

Explore, visually  
communicate and make  
sense of data with our **new  
free tool**.

Get it



## Download the Secure Browser

Secure your network and endpoints with built-in malware & phishing protection. Google

Metrics based on Scopus® data as of April 2021

**B Bambang Sabariman** 10 months ago

Indexed Procedia Engineering?

reply



**Melanie Ortiz** 10 months ago

Dear Bambang,

Thank you for contacting us.

SJR is a portal with scientometric indicators of journals indexed in Elsevier/Scopus.

Unfortunately, we cannot help you with your request referring to the index status. We

SCImago Team

suggest you consult Scopus database (see the current status of the journal) or other databases for further information. You can also check that information in the journal's website or contact directly with the editorial staff.  
Best Regards, SCImago Team

**M** **M. Gamal** 12 months ago

how can submit paper at the procedia engineering journal

reply



**Melanie Ortiz** 12 months ago

SCImago Team

Dear M. Gamal, thank you very much for your comment, we suggest you look for author's instructions/submission guidelines in the website. Best Regards, SCImago Team

**O** **Oleg Tkachenko** 1 year ago

Dear Colleagues,  
Is this magazine coming out now? The journal page is not available.  
Regards, Oleg.

reply



**Melanie Ortiz** 1 year ago

SCImago Team

Dear Oleg,

Thank you for contacting us. Apparently, this title has ceased publication but we can not confirm it.

We suggest you contact Scopus support for further details here:

[https://service.elsevier.com/app/answers/detail/a\\_id/14883/kw/scimago/supporthub/scopus/](https://service.elsevier.com/app/answers/detail/a_id/14883/kw/scimago/supporthub/scopus/)

Best Regards, SCImago Team

**D** **Davide** 1 year ago

Didn't Procedia Engineering have any ISBN code?

reply



SCImago Team

**Melanie Ortiz** 1 year ago

Dear Davide, thank you very much for your comment. Unfortunately, we cannot help you with your request, we suggest you contact the editorial staff so they could inform you more deeply. Best Regards, SCImago Team

S

**Sergey** 1 year ago

Good afternoon!

In continuation of the last question.

Why does Procedia manufacturing have a quartile, but Procedia Engineering does not?

Best regards.

reply



SCImago Team

**Melanie Ortiz** 1 year ago

Dear Sergey,

As said previously, the quartile is only assigned to Journal type's publications. Best regards, SCImago Team

S

**Sergey** 1 year ago

Good afternoon!

Please tell me how the Procedia engineering journal was not assigned a quartile, and the Materials Science Forum was assigned Q3, although both editions publish exclusively conference proceedings? According to CITESCORE, the citation of Procedia engineering and its percentile is significantly higher.

Best regards, Sergey

reply



SCImago Team

**Melanie Ortiz** 1 year ago

Dear Sergey,

Thank you for contacting us. We calculate the SJR data for all the publication types, but the Quartile data are only calculated for Journal type's publications. Best regards, SCImago Team

A

**Ahmad** 2 years ago

Is procedia engineering can be counted as peer reviewed journal

reply

F **fatima** 3 years ago

Please what the price of Publishing?

reply



**Elena Corera** 3 years ago

SCImago Team

Dear Fatima,

thank you very much for your comment, unfortunately we cannot help you with your request. We suggest you check author's instructions in journal website. You can find that information in SJR website <https://www.scimagojr.com>

Best Regards,  
SCImago Team

#### Leave a comment

Name

Email

(will not be published)



I'm not a robot

reCAPTCHA  
[Privacy](#) - [Terms](#)

Submit

The users of Scimago Journal & Country Rank have the possibility to dialogue through comments linked to a specific journal. The purpose is to have a forum in which general doubts about the processes of publication in the journal, experiences and other issues derived from the publication of papers are resolved. For topics on particular articles, maintain the dialogue through the usual channels with your editor.

Developed by:



Powered by:



Follow us on @ScimagoJR

Scimago Lab, Copyright 2007-2020. Data Source: Scopus®

EST MODUS IN REBUS

Horatio (Satire 1,1,106)

---

The 5th International Conference of Euro Asia Civil Engineering Forum (EACEF-5)

## Design capacity tables for structural steel based on SNI 03-1729-2002: built-up sections

Effendy Tanojo<sup>a,\*</sup>, Pamuda Pudjisuryadi<sup>a</sup>, Billy Prawira Candra<sup>a</sup>, Welly William<sup>a</sup>

<sup>a</sup>*Petra Christian University, Jl. Siwalankerto 121-131, Surabaya 60236, Indonesia*

---

### Abstract

Structural steel is commonly used as construction material. In designing structural steel, practitioners typically use the steel section properties table to obtain the necessary data needed to calculate the nominal strength of the selected section. The commercially available section properties tables in Indonesia typically list the weight, section area, inertia, radius of gyration, and section modulus of the commercially available steel sections. In many cases, it is not uncommon for built-up sections to be used as structural members. The section properties of these built-up sections are not readily available in the aforementioned section properties table. A series of tables have been developed to enlist the section properties of the built-up sections that are commonly used in Indonesia. Moreover, these tables also provide the nominal strength of the built-up sections with respect to several loads, i.e. tension, compression, bending, and shear. These nominal capacities will enable the practitioners to design built-up structural steel sections more easily and efficiently.

© 2015 Published by Elsevier Ltd. This is an open access article under the CC BY-NC-ND license

(<http://creativecommons.org/licenses/by-nc-nd/4.0/>).

Peer-review under responsibility of organizing committee of The 5th International Conference of Euro Asia Civil Engineering Forum (EACEF-5)

**Keywords:** structural steel; section properties; design table

---

### 1. Introduction

Steel is one of the most widely used construction materials in Indonesia. Bridges, warehouses, factories, airport terminals, office buildings, and apartments typically use structural steel. In Indonesia, steel are widely used since the 1970s. To ensure the safety of buildings constructed using structural steel, design codes have been issued by the regulators. Designing structural steel sections according to the design code requires the section properties data to

---

\* Corresponding author. *E-mail address:* [effendy@petra.ac.id](mailto:effendy@petra.ac.id)

calculate the section nominal strength with respect to the working load. Tables enlisting the section properties of commercially available structural steel sections are frequently used to help the designer obtain the required section properties such as weight, area, inertia, and radius of gyration. However, these tables do not list the section properties of the built-up sections, which are also commonly used in construction practices. The design code of structural steel in Indonesia, SNI 03-1729-2002[1], uses the Load and Resistance Factor Design (LRFD) concept. In LRFD, the factored load is compared with the nominal strength of the selected steel section. These nominal capacities can be calculated for each of the steel sections with respect to the load. In this paper, tables enlisting the section properties of built-up sections will be presented. Moreover, these tables will show the nominal strength of the built-up steel sections with respect to tension, compression, bending, and shear loads.

## 2. Scope of study

A literature study has been done to gather the required data for developing the design capacity tables. Data required are various design codes (especially the SNI 03-1729-2002[1]) and the list of the commercially available structural steel sections. A small research has also been done to find out which configurations of the built-up sections are most commonly used in construction practices. Double channels and double angles are among the most commonly used built-up steel sections in constructions practices in Indonesia. Design tables for single channel and single angle section will also be presented, to make it easier for designers to compare the cost/benefit of built-up sections (double channel and double angle sections) and single sections. All calculations for obtaining the nominal capacities presented were carried out using Microsoft Excel spreadsheets, based on the SNI 03-1729-2002[1] design code. Nominal capacities with respect to tension, compression, bending, and shear are calculated and presented. Figure 1 below gives the description of the geometry of the sections.

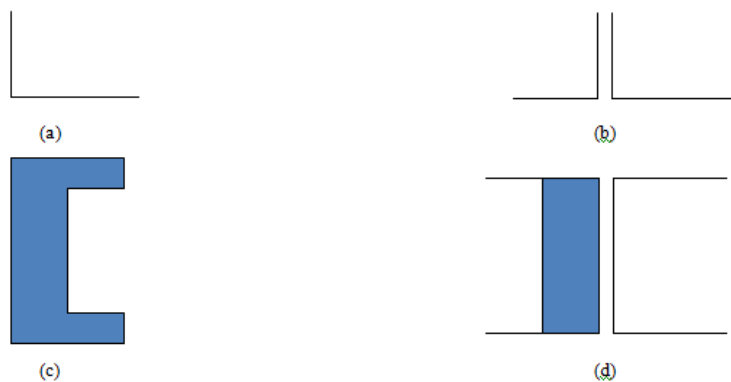


Fig. 1. (a) single angle; (b) double angle; (c) single channel; (d) double channel

## 3. Assumptions and analysis

All calculations and requirements used in developing these tables are based on the SNI 03-1729-2002[1] design code. All steel used are BJ37 structural steel, the most widely available in Indonesia. The weight of the sections are shown for all the sections in all the tables, to enable the practitioners to select the most economical sections among the members with adequate nominal strength. For obvious reason, the page limitation, the complete tables are not shown here. Instead, the examples of the design tables will be shown.



### 3.1 Nominal strength in tension

In the design tables for tension members, there are two nominal strength presented for each section. The first one, nominal yield strength, gives the nominal strength at the yielding of the gross section. While nominal fracture strength gives the nominal strength when the stress of the net section reaches the ultimate stress ( $f_u$ ).

The nominal yield strength,  $N_n$ , for tension members is calculated using Equation 1,

$$N_n = A_g \times f_y \quad (1)$$

where  $A_g$  = gross section area  
 $f_y$  = yield stress

while Equation 2 are used to calculate the nominal fracture strength.

$$N_n = A_e \times f_u \quad (2)$$

where  $A_e = U \times A_n$  = effective section area (3)  
 $U$  = reduction factor  
 $A_n$  = net section area  
 $f_u$  = ultimate stress

These following assumptions are made when calculating the nominal strength shown on the tables :

- $A_n = 85\% A_g$  (Using the maximum allowable hole area)
- $U = 1$  (other  $U$  values can be incorporated into the design by multiplying the shown nominal strength with the desired  $U$  value)

Tables 1 to 4 show examples of design tables for tension members. The nominal strength with respect to tension loads are shown on the tables for the sections.

Table 1. Nominal Strength in Tension (Single Channel)

	Weight kg/m	$\phi N_n$	
		Yield (kN)	Fracture (kN)
U 30 x 33 x 5 x 7	4.36	119.84	130.87
U 40 x 35 x 5 x 7	4.97	136.69	149.27
U 50 x 38 x 5 x 7	5.69	156.56	170.97

Table 3. Nominal Strength in Tension (Double Channel)

	Weight kg/m	$\phi N_n$	
		Yield (kN)	Fracture (kN)
U 30 x 33 x 5 x 7	8.71	239.68	261.74
U 40 x 35 x 5 x 7	9.94	273.38	298.54
U 50 x 38 x 5 x 7	11.38	313.12	341.94

Table 2 Nominal Strength in Tension (Single Angle)

	Weight kg/m	$\phi N_n$	
		Yield (kN)	Fracture (kN)
L 15 x 15 x 3	0.45	12.29	13.42
L 15 x 15 x 4	0.82	22.66	24.75
L 20 x 20 x 3	0.87	23.98	26.18

Table 4. Nominal Strength in Tension (Double Angle)

	Weight kg/m	$\phi N_n$	
		Yield (kN)	Fracture (kN)
L 15 x 15 x 3	0.89	24.59	26.85
L 15 x 15 x 4	1.65	45.32	49.49
L 20 x 20 x 3	1.74	47.95	52.36

### 3.2 Nominal Strength in Compression

Nominal strength in compression members is heavily dependent on its effective length ( $L_k$ ). The longer the effective length of the member, the more susceptible it is to buckling failure. Thus, the nominal strength for compression members are presented based on their effective length. Effective length ( $L_k$ ) shown is in 1 meter (m) increment, up to 12 m (1, 2, 3, 4, 5, 6, 7, 8, 9, 10, 11 and 12 m).

The calculation of the nominal strength for compression members, and their dependency to the member's effective length are shown in Equations 2 to 10.

$$N_n = A_g \times f_{cr} \quad (4)$$

$$\text{where } f_{cr} = \frac{f_y}{\omega} \quad (5)$$

$$\text{for } \lambda_c \leq 0.25, \omega = 1 \quad (6)$$

$$\text{for } 0.25 < \lambda_c < 1.2, \omega = \frac{1.43}{1.6 - 0.67\lambda_c} \quad (7)$$

$$\text{for } \lambda_c \geq 1.2, \omega = 1.25\lambda_c^2 \quad (8)$$

$$\text{where } \lambda_c = \frac{L_k}{\pi r} \sqrt{\frac{f_y}{E}} \quad (9)$$

These following assumptions are made when calculating the nominal strength shown on the tables :

- For double channels and double angles, the distance between the two sections is assumed to be the same value as the thickness of the single sections.
- For double channels and double angles, the recommended maximum allowable spacing of the couple plates ( $L_1 \text{ max}$ ) are shown.
- Empty value cells in the nominal strength means that the section is not recommended to be used because one or more design requirements are not met.

Tables 5 to 8 show examples of design tables for compression members. The nominal strength with respect to compression loads are shown on the tables for the sections.

Table 5. Nominal Strength in Compression (Single Channel).

	$\phi N_n$		
	$L_k = 1 \text{ m}$	$L_k = 2 \text{ m}$	$L_k = 3 \text{ m}$
	(kN)	(kN)	(kN)
U 30 x 33 x 5 x 7	68.25	-	-
U 40 x 35 x 5 x 7	81.19	23.61	-
U 50 x 38 x 5 x 7	98.98	32.13	-

Table 6. Nominal Strength in Compression (Single Angle).

	$\phi N_n$		
	$L_k = 1 \text{ m}$	$L_k = 2 \text{ m}$	$L_k = 3 \text{ m}$
	(kN)	(kN)	(kN)
L 30 x 30 x 3	8.32	-	-
L 30 x 30 x 4	10.71	-	-
L 30 x 30 x 5	12.83	-	-

Table 7. Nominal Strength in Compression (Double Channel).

	Weight kg/m	$\phi N_n$			
		$L_k = 1 \text{ m}$		$L_k = 2 \text{ m}$	
		(kN)	$L_1 \text{ max (mm)}$	(kN)	$L_1 \text{ max (mm)}$
U 30 x 33 x 5 x 7	8.71	147.01	488.69	45.10	488.69
U 40 x 35 x 5 x 7	9.94	194.00	514.48	99.36	514.48
U 50 x 38 x 5 x 7	11.38	231.06	489.79	159.59	560.86

Table 8. Nominal Strength in Compression (Double Angle).

	Weight kg/m	$\phi N_n$			
		$L_k = 1 \text{ m}$		$L_k = 2 \text{ m}$	
		(kN)	$L_1 \text{ max (mm)}$	(kN)	$L_1 \text{ max (mm)}$
L 30 x 30 x 5	4.36	60.89	440.98	-	-
L 35 x 35 x 4	4.19	69.67	526.76	20.86	526.76
L 35 x 35 x 6	6.07	99.65	517.36	29.17	517.36

### 3.3 Nominal Strength in Bending (Local Buckling)

The design tables for flexural members in bending present the nominal strength in both  $x$  and  $y$  axis of the sections. The nominal strength values shown are the most critical ones, obtained from local flange buckling and local web buckling limit states. According to local flange buckling and local web buckling limit states, there are three categories of sections: compact, non-compact, and slender. Compact sections are the least susceptible ones to local buckling failure, while slender sections are the most susceptible ones. Different range of slenderness ratio ( $\lambda$ )

values separates each categories. Equations 10 to 12 shows how to obtain the nominal strength values in local buckling for compact, non-compact, and slender sections.

$$\text{for } \lambda \leq \lambda_p, \quad M_n = M_p = Z \times f_y \quad (\text{compact}) \quad (10)$$

$$\text{for } \lambda_p < \lambda \leq \lambda_r, \quad M_n = M_r + (M_p - M_r) \frac{(\lambda_r - \lambda)}{(\lambda_r - \lambda_p)} \quad (\text{non-compact}) \quad (11)$$

$$\text{for } \lambda > \lambda_r, \quad M_n = M_r \left( \frac{\lambda_r}{\lambda} \right)^2 \quad (\text{slender}) \quad (12)$$

where  $M_r = S(f_y - f_r)$

$Z$  = plastic section modulus

$S$  = elastic section modulus

$f_r$  = residual stress

Tables 9 to 12 show examples of design tables for local buckling limit state. The nominal strength are shown on the tables for the sections.

Table 9. Nominal Strength in Local Buckling (Single Channel).

	Weight (kg/m)	$\phi$ Mn	
		$\phi$ Mn <sub>x</sub> (kNm)	$\phi$ Mn <sub>y</sub> (kNm)
U 30 x 33 x 5 x 7	4.36	1.22	1.04
U 40 x 35 x 5 x 7	4.97	1.93	1.29
U 50 x 38 x 5 x 7	5.69	2.82	1.66

Table 10. Nominal Strength in Local Buckling (Single Angle).

	Weight (kg/m)	$\phi$ Mn	
		$\phi$ Mn <sub>x</sub> = $\phi$ Mn <sub>y</sub> (kNm)	
L 15 x 15 x 3	0.45	0.04	
L 15 x 15 x 4	0.82	0.08	
L 20 x 20 x 3	0.87	0.11	

Table 11. Nominal Strength in Local Buckling (Double Channel).

	Weight (kg/m)	$\phi$ Mn	
		$\phi$ Mn <sub>x</sub> (kNm)	$\phi$ Mn <sub>y</sub> (kNm)
U 30 x 33 x 5 x 7	8.71	2.43	3.74
U 40 x 35 x 5 x 7	9.94	3.86	4.32
U 50 x 38 x 5 x 7	11.38	5.64	5.07

Table 12. Nominal Strength in Local Buckling (Double Angle).

	Weight (kg/m)	$\phi$ Mn	
		$\phi$ Mn <sub>x</sub> (kNm)	$\phi$ Mn <sub>y</sub> (kNm)
L 15 x 15 x 3	0.89	0.09	0.14
L 15 x 15 x 4	1.65	0.15	0.32
L 20 x 20 x 3	1.74	0.23	0.36

### 3.4 Nominal Strength in Bending (Lateral Torsional Buckling)

For flexural members in bending without continuous lateral support, the lateral torsional buckling limit state applies. The nominal strength due to lateral torsional buckling limit state is heavily dependent on the distance between lateral supports. The longer the distance between lateral supports the more susceptible the flexural members to lateral torsional buckling. Thus, the design tables for flexural members without continuous lateral support are presented based on the distance between their lateral supports. Distance between lateral supports ( $L$ ) are shown in 1 meter (m) increment, up to 12 m (1, 2, 3, 4, 5, 6, 7, 8, 9, 10, 11 and 12 m). Based on its  $L$  value, members are categorized into three categories: short span, medium span, and long span. Members with short span are the least susceptible ones to lateral torsional buckling, while members with long span are the most susceptible ones. Equations 13 to 15 shows how to obtain the nominal strength values in lateral torsional buckling for members with short, medium, and long span.

$$\text{for } L \leq L_p, \quad M_n = M_p = Z \times f_y \quad (\text{short span}) \quad (13)$$

$$\text{for } L_p < L \leq L_r, \quad M_n = C_b \left[ M_r + (M_p - M_r) \frac{(L_r - L)}{(L_r - L_p)} \right] \quad (\text{medium span}) \quad (14)$$

$$\text{for } L > L_r, M_n = C_b \frac{\pi}{L} \sqrt{EI_y GJ + \left(\frac{\pi E}{L}\right)^2 I_y I_w} \quad (\text{long span}) \quad (15)$$

$$\text{where } C_b = \frac{12M_{\max}}{2.5M_{\max} + 3M_A + 4M_B + 3M_C} \quad (16)$$

$G$  = shear modulus

$J$  = twist constant

$$I_w = \frac{I_y h^2}{4}$$

Tables 13 to 16 show examples of design tables for lateral torsional buckling limit state. The nominal strength are shown on the tables for the sections.

Table 13. Nominal Strength in Lateral Torsional Buckling. (Single Channel)

	$\phi M_n$	
	L = 1 m	L = 2 m
	(kNm)	(kNm)
U 30 x 33 x 5 x 7	1.19	1.14
U 40 x 35 x 5 x 7	1.88	1.77
U 50 x 38 x 5 x 7	2.74	2.55

Table 15. Nominal Strength in Lateral Torsional Buckling (Double Channel).

	$\phi M_n$	
	L = 1 m	L = 2 m
	(kNm)	(kNm)
U 30 x 33 x 5 x 7	3.64	3.43
U 40 x 35 x 5 x 7	4.28	4.10
U 50 x 38 x 5 x 7	5.07	4.90

Table 14. Nominal Strength in Lateral Torsional Buckling (Single Angle).

	$\phi M_n$	
	L = 1 m	L = 2 m
	(kNm)	(kNm)
L 15 x 15 x 3	0.09	0.05
L 15 x 15 x 4	0.19	0.16
L 20 x 20 x 3	0.27	0.20

Table 16. Nominal Strength in Lateral Torsional Buckling (Double Angle).

	$\phi M_n$	
	L = 1 m	L = 2 m
	(kNm)	(kNm)
L 15 x 15 x 3	0.13	0.10
L 15 x 15 x 4	0.30	0.26
L 20 x 20 x 3	0.33	0.29

### 3.5 Nominal Strength in Shear

In steel sections under shear, the web will completely yield long before the flanges begin to yield. Thus, yielding of the web is the most important shear limit states. The shear yield stress is typically taken as 60% of the tensile yield stress, thus:

$$f_v = \frac{V_n}{A_w} = 0.6f_y \quad (17)$$

$$V_n = 0.6f_y A_w \quad (18)$$

The Equation 18 above is the nominal strength in shear provided that there is no shear buckling of the web. Shear buckling of the web depends on its  $h/t_w$  ratio. If the ratio is too large, the web will buckle elastically or inelastically in shear.

Tables 17 to 20 show examples of design tables for flexural members in shear. The nominal strength with respect to shear loads are shown on the tables for the sections.

Table 17. Nominal Strength in Shear (Single Channel).

	Weight (kg/m)	$\phi V_n$ (kN)
U 30 x 33 x 5 x 7	4.36	19.44
U 40 x 35 x 5 x 7	4.97	25.92
U 50 x 38 x 5 x 7	5.69	32.40

Table 18. Nominal Strength in Shear (Single Angle).

	Weight (kg/m)	$\phi V_n$ (kN)
L 15 x 15 x 3	0.45	3.89
L 15 x 15 x 4	0.82	7.78
L 20 x 20 x 3	0.87	7.78

Table 19. Nominal Strength in Shear (Double Channel).

	Weight (kg/m)	$\phi V_n$ (kN)
U 30 x 33 x 5 x 7	8.71	38.88
U 40 x 35 x 5 x 7	9.94	51.84
U 50 x 38 x 5 x 7	11.38	64.80

Table 20. Nominal Strength in Shear (Double Angle).

	Weight (kg/m)	$\phi V_n$ (kN)
L 15 x 15 x 3	0.89	7.78
L 15 x 15 x 4	1.65	15.55
L 20 x 20 x 3	1.74	15.55

#### 4. Concluding remarks

Examples of the developed design capacity tables for built-up sections have been presented. The selected built-up sections are double channels, double angles, and castellated beam sections. Nominal capacities, based on SNI 03-1729-2002[1], for these sections are presented, with respect to tension, compression, bending, and shear loads.

Design capacity tables for single channels and single angles sections are also presented as they are required to make it easier for the designer to weigh the cost/benefit of using built-up sections (double channels and double angles sections) compared to single sections. The tables also provide additional information as compared to the commercially available section properties table because they not only showing the section properties values, but also shows the nominal strength values of the sections with respect to tension, compression, bending, and shear loads.

#### References

- [1] Department of Public Works, Design Code of Steel Structures for Buildings: SNI 03-1729-2002, Jakarta, 2002.
- [2] Proposed Specification for Structural Steel Beams with Web Openings, Journal of Structural Engineering. 118 (1992), 3315-3349.
- [3] Dharmawan, M., Design Tables for Structural Steel as a Tool In Steel Construction Practice, Unpublished undergraduate thesis, Petra Christian University, Surabaya, 2014.
- [4] Gunawan, R., Morisco, Section Properties Table of Structural Steel Sections, Yogyakarta, 1987.
- [5] Setiawan, A., Design of Steel Structure with LRFD Method [Based On SNI 03-1729-2002], Semarang, 2008.