Effect of Adding Acid Solution on Setting Time and Compressive Strength of High Calcium Fly Ash Based Geopolymer

by Antoni Antoni

Submission date: 13-Apr-2020 03:34PM (UTC+0700)

Submission ID: 1296348890

File name: 15._2017_AIP_1887_Acid_in_geopolymer_CF_Scopus_15.pdf (98.26K)

Word count: 2629

Character count: 12369

Effect of Adding Acid Solution on Setting Time and Compressive Strength of High Calcium Fly Ash Based Geopolymer

Antoni^{1, a)}, Jason Ghorman Herianto^{1, b)}, Evelin Anastasia^{1, c)} and Djwantoro Hardjito^{1, d)}

¹Civil Engineering Department, Petra Christian University, Surabaya, Indonesia

a)Corresponding author: antoni@petra.ac.id b)jason.ghorman@gmail.com c)anas.evelin@gmail.com d)djwantoro.h@petra.ac.id

INTRODUCTION

The effort to replace cement as construction material had been done by introducing fly ash as the binder with geopolymer reaction. The use of fly ash as a base material is very beneficial, because fly ash is by-product of the combustion products and the resulting CO₂ emissions are 80% lower than Portland cement [1]. The geopolymer reaction commences when the low calcium or high calcium fly ash, a material rich in silica element [2-6], mixed with an alkaline solution of sodium hydroxide (NaOH) and sodium silicate. There was some difficulty when using high calcium fly ash in the geopolymer reaction because of the flash setting or very rapid hardening occurrence on the mixture.

Flash setting is a condition where the process of hardening or setting time occurs very rapidly, only a few minutes after the addition of alkaline solution. This poses a big problem when the use of geopolymer concrete on a large scale and long time setting is necessary [7]. Researchers previously said if fly ash has high levels of calcium and high concentration of NaOH solution used could cause flash setting [8-10]. The occurrence flash setting is suspected due to the higher content of calcium (CaO) in the fly ash. In general, fly ash is an alkaline material, high calcium fly ash has a pH about 10-12, while low calcium type had pH about 8-9. Davidovits [11] indicates fly ash

with high pH levels higher than 11 would have a high probability of rapid hardening. The authors' previous studies

have also found that higher pH fly ash value which correlated to the higher calcium content in fly ash that leads to flash setting of the mixture [12].

Attempts to overcome the rapid setting of geopolymer had been done using superplasticizer [13,14], and sucrose or sugar [15]. The use of superplasticizer and sucrose can increase the time setting time, however, the additives decrease the final compressive strength of the mixture. Subsequent research found that the addition of borax can lengthen the setting time to some extent but still not enough for mass casting [16]. The effort to prolong the setting time of the geopolymer concrete using high calcium fly ash still continues.

The use of hydrochloric acid compounds for fly ash treatment can reduce the calcium level in fly ash was shown by Lieberman et al. [17]. This then raises the possibility that the use of acid to prevent flash setting as well as increase the setting time of high calcium fly ash by lowering the pH level. Tinnea & Young [18] also found that the addition of citrate acid can slow down the hydration process preventing excessive hardening of conventional concrete. The acid is potentially used as a retarder to slow the hydration process on cement. In subsequent research, the use of citric acid as a hydration process retarder on Portland cement also developed [19]. Other researchers also confirmed that the citric acid could slow the setting time on conventional concrete at very early age [20]. Thus, the addition of various acid solutions to fly ash can cause a decrease in pH value and reduce the free CaO levels in fly ash so that the setting time can be extended.

This research evaluates the effect of several acid solutions addition in the high calcium fly ash to its setting time and compressive strength properties of the geopolymer mortar. The acids used in this study are hydrochloric acid (HCl), sulfuric acid (H₂ SO₄), nitric acid (HNO₃) and acetic acid (CH₃ COOH).

EXPERIMENTAL METHODS

Materials

Fly ash used is high calcium fly ash obtained from Paiton Power Plant, Probolinggo, East Java. This study used two fly ash samples (F1 & F2) taken at different times. The sand used is from Lumajang quarry, East Java, and the gradation is controlled to conform to ASTM C778 [21]. The acids used in the study are 10.5 M hydrochloric acid (HCl), 16.9 M sulfuric acid ($\rm H_2$ SO₄), 16.3 M nitric acid ($\rm HNO_3$) and 17.2 M acetic acid ($\rm CH_3$ COOH). The alkali solution used in this study was sodium hydroxide (NaOH) and sodium silicate Grade 52. The XRF result and the sieve analysis results are shown in Table 1. From the XRF test results can be seen that the fly ash is categorized as type C based on ASTM C311 [22], with the content of $\rm SiO_2$ + $\rm Al_2$ O₃ + $\rm Fe_2$ O₃ more than 50% and CaO levels above 10%.

TABLE 1. Chemical and physical properties of the fly ash.

No.	Parameter	Unit	F1	F2
1	SiO ₂	% wt	35.46	34.29
2	Al_2O_3	% wt	16.91	16.62
2 3 4	Fe_2O_3	% wt	15.43	15.38
4	CaO	% wt	16.98	18.18
5	MgO	% wt	7.23	7.52
6	Na ₂ O	% wt	2.83	2.97
7	SO_3	% wt	1.72	1.63
8	K_2O	% wt	1.32	1.35
9	TiO_2	% wt	0.75	0.73
10	P_2O_5	% wt	0.26	0.25
11	MnO_2	% wt	0.18	0.17
12	LOI	% wt	0.4	0.36
13	%Passing sieve #325	% wt	88	92

The composition of mix design for making the geopolymer mortar mixture are as follows; sand to fly ash ratio of 2, free water to fly ash ratio of 0.25, the NaOH molarity is calculated to be 8 M for the given free water mass and

ratio of sodium silicate solution to sodium hydroxide solid was 2.5. All ratio is calculated in weight. Curing of the geopolymer mortar specimens are done oven at 60°C for 24 hours and then rest at room temperature until testing time. The acid solution was added at 1.67% of the fly ash weight. The addition dosage was adjusted from Kusbiantoro et al [15]. The same amount of acid solution was added to differentiate its influence on the geopolymer properties with different concentration.

The measurement of pH was done in two methods, ASTM D 5239 [23] and using Davidovits [11]. According to the ASTM method, pH testing is done by mixing 20 grams of fly ash into 80 grams of distilled water, stirring until evenly and allowed to stand approximately 15 minutes until the fly ash settles, while according to Davidovits, the pH testing is done by mixing 10 grams of fly ash into 100 grams of distilled water, stirred and allowed to settle. The test was done with digital pH meter with an accuracy of 0.1 decimal with the condition that digital pH meter should only be exposed to water and should not be exposed to fly ash deposit.

The initial setting time was conducted on geopolymer paste, excluding the sand in the mixture, using Vicat needle test based on ASTM C 191 [24]. The compressive strength test was conducted at 7, 14 and 28 days on the mortar specimens. Three replication of the compressive strength test was conducted for each age.

RESULTS AND DISCUSSION

Changes of pH with Addition of Acid Solution

Table 2 shows that the addition of the acid can cause the decrease of pH of the fly ash and distilled water solution. Both F1 and F2 fly ash have pH higher than 11, measured by two methods. F2 have higher pH that F1 shown by measurement from ASTM method, which correlates with the CaO content from XRF measurement. After the addition of 1.67% of acid solution into the fly ash powder, there was a reduction of pH at a different point depending on the acid type. Davidovits [11] mentioned that the higher pH value of fly ash could be an indication about the CaO content, causing the flash setting to occur. The authors suspect that the CaO content of fly ash could be decreasing due to the acidic solution binds to the free CaO in fly ash, shown by the reduced pH. However, the uniformity of fly ash and acid solution is still in doubt due to the low volume of acid solution.

Tribble at prior the rights of order and after acid solution detailment.					
Fly ash	Acid solution	Solution (% w FA)	ASTM 5239 (20/80)	Davidovits method (10/100)	
F1	Control	-	11.3	11.2	
	5 Control	-	11.6	11.2	
	Hydrochloric acid (HCl)		9.4	10.2	
F2	Sulfuric acid (H ₂ SO ₄)	1.67	7.3	8.0	
	Nitric acid (HNO ₃)	1.07	9.2	9.9	
	Acetic acid (CH ₃ COOH)		9.3	9.4	

TABLE 2. pH of the fly ash before and after acid solution treatment.

Setting Time of the Geopolymer Paste

The initial setting time is tested using Vicat needle on the geopolymer paste. Fig. 1 shows that there is a significant difference in initial setting time for F1 and F2. The initial setting time of the F2 was about 8 minutes faster than the F1, could be because of the CaO content in F2 fly ash is 2% higher than the F1 fly ash. The pH of the F2 is also higher than the F1, as shown in Table 2.

With the addition of acid solution in the dry fly ash, the initial setting time was considerably faster for F1, while the F2 only shown a relative small change. This could be because of the already short initial setting time of the F2. The similar effect of rapid hardening is also shown by Kusbiantoro et al [15] when citric acid was used. He suspected the reaction is due to the formation of C_3 A which can cause quick hardening. In conventional concrete, C_3 A or tricalcium aluminate reactions result in an acceleration of hydration resulting calcium hydroaluminate $(3CaO-Al_2\ O_3\ -Ca(OH)_2\ -nH_2\ O$ or hydroxy-AFm), which makes concrete paste harden faster [25]. The addition of

acid into the dry F1 fly ash accelerate its initial setting time about 40-60% when compared to the control. While for F2 samples, the addition of acid accelerates about 8% compared to the control specimen.

The addition of several type of acids namely hydrochloric acid, sulfuric acid, nitric acid, and acetic acid at 1.67% of fly ash weight, did not produce a longer initial setting time of the geopolymer. This result is similar to the previous studies with the addition of citric acid to the geopolymer paste [15]. And the acceleration of setting time was not aligned with the previous studies on the use of acid in the normal concrete, where the citric acid could act as a hydration process retarder on cement [19] and conventional concrete [18].

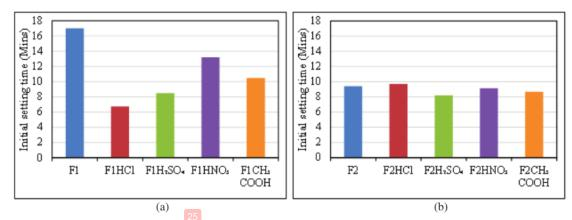


FIGURE 1. Initial setting time of fly ash reacted with the different acid solution, for (a) F1 fly ash and (b) F2 fly ash.

Compressive Strength of Geopolymer Mortar

The increase in compressive strength with age is shown in Fig. 2, the compressive strength of the F2 fly ash is higher than the F1 fly ash also correlated with the slightly higher CaO content in the F2 fly ash. For geopolymer mortar with various acid added initially in the fly ash, the addition of 1.67% of acid solution into the F1 fly ash decreases the result of the compressive strength compared to the control geopolymer mortar. Hydrochloric acid had the highest reduction of strength at 7 days testing compared to other acids, the reduction was about 40% compared with the control mortar. There was an increase of the strength at the later age, showing that reduction could be reversed. This result is similar to research on the use of citric acid in conventional concrete that causes the reduction of compressive strength of concrete at very early age [20].

For F2 fly ash, the highest reduction of strength happened on the specimens with acetic acid addition. The specimen did not increase in strength with age on contrary with the specimens with hydrochloric acid. Specimen with the addition of hydrochloric acid and nitric acid still show some increase in the compressive strength up to 28 days, showing that there could be other reaction occurring at the later age beside the initial geopolymer reaction.

This reduction in compressive strength remains with the geopolymer mortars at 14 days and 28 days for sulfuric and acetic acid when compared to the control mixture for both fly ashes. It is shown then the addition of acid solution on the initial paste, without other treatment, resulting in detrimental condition to the physical properties of the geopolymer mortar.

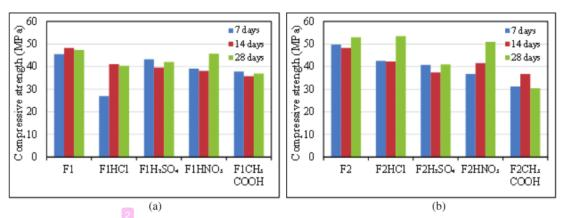


FIGURE 2. The compressive strength of geopolymer mortar for (a) F1 fly ash and (b) F2 fly ash.

Effect of Initial pH of Fly Ash on Setting Time and Compressive Strength

In previous study [26, 27], it was believed that pH could influence the initial setting time and the compressive strength of geopolymer paste. Higher pH values lead to very fast setting times because of the high CaO content in fly ash. Fig. 3 shows the results of initial pH testing of fly ash after the various acid addition measured by Davidovits' method to the initial setting time and the compressive strength. Based on the results, it is shown that the addition of sulfuric acid reduced the initial pH greater than other acid solutions. However, the initial setting time that occurs in the paste is much faster than the addition of other acids. The initial setting time was faster for lower pH when the pH is changed using acid solution.

The results also show that at the compressive strength value was lowered when the acid solution was added to the mixture with a minor influence from the pH. The type of acid have more influence on the reduction of the strength, hence adding the acid solution in fly ash would reduce the compressive strength potential of the mixture.

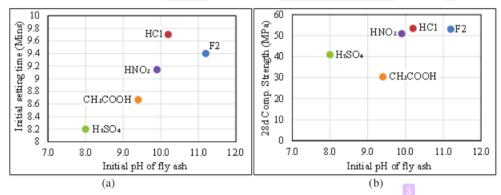


FIGURE 3. Correlation of initial pH of the fly ash with (a) initial setting time and (b) 28 days' compressive strength.

CONCLUSIONS

Based on the results of analysis and discussion in this study, the conclusions can be drawn as follows:

1. The addition of acid solution to fly ash decreases its initial pH so that it is probable that the free CaO bound to the acid solution. The pH reduced at a different rate depending on the acid type and its molarity.

- 2. The decrease in initial pH of fly ash did not result in an increase of the initial setting time but the opposite occurred. This showed that there was no connection between initial pH and initial setting time when an acid addition is used. The addition of acid solution caused acceleration of the initial setting time of the geopolymer paste consistently showed by sulfuric acid (H₂ SO₄) mixture. Initial setting time occurs quickly by various degree depending on the acid solution and fly ash material.
- 3. The addition of the acid solution causes the compressive strength of the geopolymer to be lower when compared to the control. The addition of acetic acid (CH₃ COOH) produced the lowest compressive strength compared with other mixture. Moreover, the decrease of compressive strength did not change with time, in contrast to the mortar geopolymer added with hydrochloric acid (HCl) and nitric acid (HNO₃), which have slight increase in strength as the age increases.
- 4. There is a correlation of initial pH with the setting time of the geopolymer concrete with the initial pH of fly ash, with lower pH giving the faster setting time. The compressive strength also influenced by the acid addition however the effect is more correlated to the acid type than the initial pH.

Effect of Adding Acid Solution on Setting Time and Compressive Strength of High Calcium Fly Ash Based Geopolymer

OR	IGI	IN	Α	П	T١	/ F	۲F	Р	റ	R	7	Ī

17% SIMILARITY INDEX

4%

INTERNET SOURCES

11%

PUBLICATIONS

% 11%

STUDENT PAPERS

PRIMARY SOURCES

Antoni, Juan Satria, Agung Sugiarto, Djwantoro Hardjito. "Effect of Variability of Fly Ash Obtained from the Same Source on the Characteristics of Geopolymer", MATEC Web of Conferences, 2017

2%

Publication

Antoni, Stephen Wibiatma Wijaya, Juan Satria, Agung Sugiarto, Djwantoro Hardjito. "The Use of Borax in Deterring Flash Setting of High Calcium Fly Ash Based Geopolymer", Materials Science Forum. 2016

2%

Publication

Submitted to University of Wollongong
Student Paper

1%

Submitted to Universiti Teknologi MARA
Student Paper

1%

Submitted to Drexel University

Student Paper

1%

6	Azizli, and Rashidah Mohammed Hamidi. "Effect of Alkali and Water Content on Setting Time and Strength of Fly Ash Based Geopolymer", Applied Mechanics and Materials, 2014. Publication	1%
7	Puput Risdanareni, Poppy Puspitasari, Ekaputri Januarti Jaya. "Chemical and Physical Characterization of Fly Ash as Geopolymer Material", MATEC Web of Conferences, 2017 Publication	1%
8	Submitted to Institute of Graduate Studies, UiTM Student Paper	1%
9	Ali Akbar Ramezanianpour. "Chapter 2 Fly Ash", Springer Science and Business Media LLC, 2014 Publication	1%
10	Submitted to University of Sheffield Student Paper	1%
11	geomatejournal.com Internet Source	<1%
12	www.matec-conferences.org Internet Source	<1%
13	www.freepatentsonline.com Internet Source	<1%
14	www.scientific.net Internet Source	<1%

15	www.godac.jamstec.go.jp Internet Source	<1%
16	pdfs.semanticscholar.org Internet Source	<1%
17	Submitted to Liverpool John Moores University Student Paper	<1%
18	"Index", Elsevier BV, 2015 Publication	<1%
19	docplayer.net Internet Source	<1%
20	Goenawan, Verryanto, Antoni, and Djwantoro Hardjito. "A Preliminary Study on Cracking Tendency of Cement Paste Incorporating High Calcium Fly Ash", Applied Mechanics and Materials, 2015. Publication	<1%
21	Submitted to Bolton Institute of Higher Education Student Paper	<1%
22	Ailar Hajimohammadi, Tuan Ngo, Priyan Mendis. "Enhancing the strength of pre-made foams for foam concrete applications", Cement and Concrete Composites, 2018 Publication	<1%

Submitted to Cardiff University

- 24
- Tarun R. Naik, Shiw S. Singh, Mohammad M. Hossain. "Properties of high performance concrete systems incorporating large amounts of high-lime fly ash", Construction and Building Materials, 1995

<1%

Publication

Submitted to University of Brighton Student Paper

<1%

Chindaprasirt, P.. "Workability and strength of coarse high calcium fly ash geopolymer",
Cement and Concrete Composites, 200703

<1%

Publication

Exclude quotes

Exclude matches

Off

Exclude bibliography

Off

Off

Effect of Adding Acid Solution on Setting Time and Compressive Strength of High Calcium Fly Ash Based Geopolymer

GRADEMARK REPORT			
FINAL GRADE	GENERAL COMMENTS Instructor		
PAGE 1			
PAGE 2 PAGE 3			
PAGE 4			
PAGE 5			
PAGE 6			