by Wjst Josua\_jessica

Submission date: 25-Apr-2018 10:58AM (UTC+0700)

**Submission ID: 953124983** 

File name: WJST Devie Jessica Josua ProofReading.doc (256K)

Word count: 7529

Character count: 43814

Abstract: In some developing countries such as Indonesia, there is a lack of regulatory controls in social responsibility performance and disclosure. Therefore, this paper is conducted to study the level of social responsibility performance and disclosure, as well as to investigate the relationship of environmental performance with financial outcome using environmental disclosure as the mediation variable. Firm's environmental action measured by both the extent of environmental management in their operations, which is environmental performance with PROPER score as the indicator, and the level of environmental information they disclosed in their reports, which is environmental disclosure measured with disclosure index according to GRI index. While financial outcome evaluated using both short and long term measures, with profitability and firm value. Results show that 3 out of 6 hypothesis presented in this paper are accepted. Furthermore it indicates that firms' financial outcome is significantly affected by their environmental action (PROPER score and GRI Index). However, the findings also indicate that both environmental disclosure and profitability together was able to mediate the relation between environmental performances to firm. The findings suggest that in general the majority of firms need follow the GRI guidelines for reporting environmental information, therefore the investors would consider these information when making investment decisions.

**Keywords:** Environmental performance, environmental disclosure, profitability, firm value, PROPER, GRI index

Biographical notes: (ABS)

#### 1 Introduction

Over the years, the issue of sustainability has increasingly become an important matter in the business world. Traditionally, it was widely believed that a business's sole purpose was to maximize shareholder's wealth. However, as the business world grow and changes with the passing of time, so does the way society view organizations and how they operate. It became more and more apparent that there are negative social and environmental implications caused by the companies as they try to realize their goal. As a result, corporations are facing increased pressure to serve not only for their own purposes and profits, but to work for the prosperity of the society and the surrounding environment in which they conduct their business in. This notion, commonly known as the stakeholder theory, changes the manner in which businesses operate and is considered to be the leading alternative to the traditional 'manager serving shareowners' belief. This theory claims that corporation may improve firm's image and that productivity, financial outcome, and value creation may be influenced positively by being attentive towards various stakeholders' interests (Donaldson and Preston, 1995).

Social responsibilities in general, and environmental management in particular are becoming an integral part of firm activities (Molina et al., 2009; Thiel, 2015). Therefore, it is crucial for corporations to adapt its businesses to be both socially and environmentally responsible to cope with the changes to survive in the long term. Henceforth, companies are adopting new strategies to improve their environmental performance in order to enhance their reputation in the public eye (Gallico, 2015). One of the widespread method adopted is to incorporate Corporate Social Responsibility (CSR) concept inside their business practices that rest on the concept of *triple bottom lines* (3P), as financial condition alone is not enough to guarantee that the value of the company will grow in a sustainable manner (Al-Tuwajiri et al., 2008).

The association between companies' environmental performance and financial outcome has been long argued among both researchers as well as the business society. Questions remain not only whether or not firm's environmental performance impact its financial outcome, the nature of the relationship is also debatable. Results from earlier research have been controversial, with many showing significant

positive relationship between environmental performance and financial outcome (Lawrence and Weber, 2008), whereas others concluded that the relationship is insignificant (ACCA, 2009). On the other hand, the greater proportion of the previous research regarding this issue are done in well developed economies such as Europe or United States of America, which can be regarded as countries with high level of environmental awareness. Only limited studies have focused on developing countries, such as Indonesia, where CSR is probably more necessary considering the lower social provision. This occurrence may be due to the fact that compared to developed countries, they suffer a deficiency of established methods to measure invironmental performance and the low reliability perceived in the existing measurements.

Inadequate environmental management is still a challenge for Indonesia, as it has harmed the country's economy with a total cost of environmental damages nearing 10% of its GDP per year, as stated by the Indonesia Environmental Analysis Report conducted by the World Bank in 2009 (Bank Dunia, 2009). A number of policies regarding environmental management has been issued by the government to form a balance between the business and the environment that is aligned with the norm, culture, and society's value in order to reduce the amount of environmental damage, such as pollution, that is commonly found within businesses in Indone 16, as well as to encourage companies to increase their compliance in environmental management. The Ministry of Environment also introduced Corporate Performance Rating Program in Environmental Management (PROPER) program, which is the first nation-wide corporate environmental performance evaluation.

Previous studies have shown inconclusive results (Angelia and Suryaningsih, 2015; Sarumpaet, 2005; Purnomo and Widianingsih, 2012; Saridewi and Koesrindartoto, [6]14; Suratno, et al., 2006) and the subjects are generally limited to specific industry sectors. Therefore this paper try to re-examine the relationship between environmental performance and financial outcome, with environmental disclosure as the mediation variable. From several previous studies in CSR Indonesia, the authors have concluded that there is no research evidence of a study that analyses:

- 1. Using account of all companies that is listed in IDX in order to gain a more comprehensive representation of the general relationship between the variables studied.
- 2. Utilized two measurements of firm's environmental actions: environmental performance, which measures the level of environmental management in firm's operational activities, and environmental disclosure, which evaluate the reporting behaviour of the firms regarding their environmental activities.
- 3. In addition, both short (profitability) and long (firm value) term impact on financial outcome are examined. Thus, the findings of this paper might motivate companies to increase their efforts in environmental mana 12 ment by seeing the longterm impact, not only the short tem.

The remainder of this paper is organized into four sections. The second section covers the review of variables in this research with the underlying theory for each variable and the research hypothesis. The third section describes the research methodology of the research and the sample used in this research. The fourth section covers the result with the analysis and discussion. The last section highlight the conclusion and suggestions for business and the future research.

#### 2 Literature Review

Two notable theories that explaining the motivation of organization in doing environmental management and disclosure are the stakeholder and legitimacy theory.

#### Stakeholder Theory

Stakeholders are the focus of stakeholder theory itself. According to Price (2004), stakeholders include a wide range of group people with a different interest and have some kind of involvement with organization. Furthermore, Ghozali and Chariri (2007) argued that the state of a corporation is heafly influence by the degree of support that stakeholders give towards the firm. Stakeholders theory state that all stakeholders have the right to obtain information regarding the firm's activities that could influence their decision making process. Each stakeholders has the discretion to both not using the information that they receive and to not playing an active role towards their relationship to a company. In general,

stakeholders can affect the use of various economic resources utilized in the activities of the corporation, therefore they are usually considered in the matter of disclosure of corporate information in the annual report.

#### 32

#### Legitimacy Theory

Suchman (1995) define legitimacy theory as "a generalised perception or assumption that the actions of an entity are desirable, proper, or appropriate within some socially constructed system of norms, values and beliefs". Furthermore, Deegan (2002) said that legitimacy theory focuses on various strategies for organizations which may choose to maintain hight standards to be legitimate. According to the theory, each and every company has a contract with the society to conduct their operation in accordance with the values that are uphold by the society in which they operate. By defying this contract, the corporation would face a high cost since the public would then refuse to legitimize the existence of the firm in their midst. Consequently, legitimacy from the community is constantly sought out by firms and the general practice is to implement programs that serve the society's interests.

As the public's influence has the power to decide resource allocation, corporations would try to legitimize their activities in the eye of the society by using environmental-based performances and social disclosure (Gray et al., 1993). One of the ways for firms to build, maintain, and legitimize corporate contributions, from both economic and political perspective, is to disclose corporate social responsibility information in annual or sustainability reports (Sayekti et al., 2007). Hence, the common method adopted by businesses is to incorporate corporate social responsibility programs inside the company's operation and disclose the activities in the annual or sustainability report as information that can affect investor's decision-making purposes related to the company's operation and its accordance with the society's values. With a good level of corporate social responsibility disclosure, companies hope to create a harmonious relationship with the public in order to gain the social legitimacy required to maximize its financial strength in gaining profits.

#### **Environmental Performance**

According to Darwin (2004) environmental performance is defined as corporation's mechanism to intentionally integrate environmental concerns into their operation and stakeholder interaction which exceed their legal obligation. Another definition of environmental performance as stated by Pramudya (2001) is that environmental performance can be understood as assessable results of a corporation's Environmental Management System (EMS). The measurement of environmental performance thus is an integral part of environmental management system, as it's a measure of the actual result of the system. Firm's environmental objectives, policies, and targets are used as the basis of corporation's environmental assessment. In this particular research, environmental performance will be measured using PROPER ranking scheme, which is a 5 color-codes-ranking system that assess corporations in Indonesia and rank them according to their environmental performance. The objectives of this program are to urge active response from stakeholders regarding businesses' current level of compliance and to further push organizations to improve their performance in environmental management, hence minimizing the environmental impact from their operation. Despite considerably massive scepticisms over the government rating due to low monitoring and governance in Indonesia, previous study conducted by Sarumpaet (2005) concluded that there is, in fact, a high consistency between PROPER rating and ISO 14001 which is the international standard of environmental certification. There 15 various aspects that are considered in the PROPER evaluation, for instance the compliance towards water pollution control, air pollution control, B3 waste management, EIA, and marine pollution control. To demonstrate the PROPER evaluation, a company would be given a BLUE rank if it complies with the regulations, a RED or BLACK if it doesn't, according to the extent of their non-compliance. A more detailed explanation can be seen below:

| Table | 1. | PRO | OPER | scoring |
|-------|----|-----|------|---------|
|       |    |     |      |         |

| Color Coding Description | Score |  |
|--------------------------|-------|--|
|--------------------------|-------|--|

| 10    |                    |   |  |  |
|-------|--------------------|---|--|--|
| Gold  | Exceptionally Good | 5 |  |  |
| Green | Extremely Good     | 4 |  |  |
| Blue  | Good               | 3 |  |  |
| Red   | Bad                | 2 |  |  |
| Black | Extremely Bad      | 1 |  |  |

40

Source: (Purnomo and Widianingsih, 2012)

#### **Environmental Disclosure**

Corporate social responsibility *disclosure* is defined as the method utilized by management to interact with society in order to influence public's perception towards the organization (Deegan, 2002). The nature of this disclosure can be categorized into two: mandatory disclosure and voluntary disclosure. The latter term can be described as disclosing any information associated with the organization's activity or state on their own accord. However, in reality not all information would be disclosed to the public, only those that are positive and beneficial towards the company. Businesses would disclose all information that they consider necessary in order to support the running of the capital market (Ghozali and Chariri, 2007). There are numerous reasons that encourage companies to conduct a voluntary disclosure of information regarding their CSR activities. The disclosure helping investors in understanding the strategic business management and increasing the credibility of the firm as examples of the benefits that the company can acquire. Other reasons include gaining competitive advantage through implementing CSR, legitimizing the actions of the corporation, attracting investors, and complying with existing regulations (Sayekti et al., 2007).

The concepts of sustainable development and concern for the environment are embedded inside the notion of CSR. Nevertheless, Dahlsrud (2008) stated that there are lower ratio of environmental disclosures compared to other categories. This phenomena could be due to the fact that development of social and environmental disclosure practices are still in embryonic stage if compared with financial reporting practices (Ghozali and Chariri, 2007). Though environmental disclosure is an important aspect inside company's annual report, there are still limited CSR papers conducted that concentrate on the aspect of environment (Lindrianasari, 2006). Environmental disclosure here is defined as the disclosure of information associated with environment that is stated inside the organization's annual or sustainability report. The problem may possibly be because of the voluntary nature of disclosure regarding environmental-related info in Indonesia, as there hasn't been any regulation set specific in relation to the environmental aspects of disclosure. The theory of Voluntary / discretionary disclosure, as stated by Verrecchia (1983) proposes that if we assume that corporation's exposure to future cost associated with environment would be reduced through a good performance in environmental performance, good environmental players should have higher disclosure level of environmental information (in both quality and quantity) as they believe that their performance would be perceived as good news by the capital market players, i.e. potential / existing investors and the public. Consequently, there ought to be higher quantity of disclosure of environmental-related information amongst good environmental performing companies compared to poorer engronmental performing companies.

The data for environmental disclosure can be found in the company's sustainability report or in the sustainability section of the annual report or the section that contains information regarding corporate social responsibility actions of the company. The CSR checklist, which is the instrument used in the evaluation, will be based on the GRI guidelines (G3, G3.1 & G4-core). The approach to calculate environmental disclosure is through analyzing the GRI indicator section of the sustainability Report or the environmental aspect insign the corporate social responsibility section of annual report and scoring them using dummy data, then adding the scores of each item to obtain the overall score of each company used in the Environmental index (EI) calculation, following the method used by Purnomo and Widianingsih (2012) also Sayekti et al., (2007) which will be explained below:

Table 2. Environmental Disclosure Scoring

| Environment-related Disclosure   | Score |
|----------------------------------|-------|
| Environmental item not disclosed | 0     |
| Environmental item disclosed     | 1     |

Source: (Purnomo and Widianingsih, 2012)

EDI calculation formula is as follow, which is modified from Purnomo & Widianingsih (2012): EDI $j = (\Sigma Xij)/nj$ 

EDIJ (Znij

Where

EDI<sub>i</sub> = Environmental Disclosure Index firm j;

 $n_j$  = total item for firm j, n  $\leq$  34;

 $X_{ij}$  = dummy variable, 1= if item i was disclosed; 0= if item i was not disclosed; Thus  $0 \le ED \le 1$ 

#### Financino outcome

Different measures of financial or economic performance have been used in earlier research regarding environmental performance and corporate social responsibility (Angelia and Suryaningsih, 2015; Purnomo and Widianingsih, 2012; Crisóstomo et al., 2011). As this particular study only employ data derived from public listed companies, both accounting-based and market-based financial outcome measures will be utilized in the hope of generating a more in-depth explanation of the long term impact of environmental and social performance towards a firm's financial outcome.

#### **Profitability**

Profitability, defined as the company's ability to generate profit, is commonly used as the criteria to determine the success of a business. It's a tool that demonstrates the relationship between profits and the amount of resources invested. Sarumpaet (2005) argued that an organization's financial outcome is ultimately reflected in its profits while Al-Tuwajiri et al (2008) claim that profitability is a factor that gives management the freedom and flexibility to disclose the social responsibility of the company to stakeholders. This means that high CSR disclosure is parallel with high profitability in the company.

One widely used instrument to measure profitability in environmental performance studies is Jurn on assets (Angelia and Suryaningsih, 2015; Sarumpaet, 2005; Saridewi and Koesrindartoto, 2014). Return on assets (ROA) is the measurement of the corporation, as a whole, in making profits with the overall number of assets that are available within the organization (Sabrin et al., 2016), moreover profitability measured by ROA will reflect the attractiveness of the business. Return on asset can be defined as earnings after tax divided with the corporation's total assets, which is comprised of current assets, fixed assets, and also other assets. The variable of earnings after tax may also be substituted with other earning's measurement, for instance business's operating income. Though accounting ratio still lacks in some aspects such as being influenced by the accounting method selected, ROA provides information that allow the author to analyze the association between financial and environmental performance. Therefore, in this study the author uses ROA as the instrument to measure profitability. Return on assets (ROA) here is measured as:

Return on Asset = (Net Income)/(Total Assets)

#### Firm Value

Though rarely examined, this paper also measure the impact of environmental performance towards firm's value creation. Maximizing the value of the organization is one of the main objective of financial management. Stock value maximization is often the purpose of financial management, hence the value of stock can be employed as an applia priate indicator to measure the value of the firm (Copeland et al., 2005). Thus in other words, the higher the stock price, the higher the firm's value and

ultimately, the higher the wealth of the shareholders. Tobin's Q, which can be defined as the ratio between the aganization's market value and its accounting value, is employed as the tool for measuring firm value. Developed by Professor James Tobin in 1967, this ratio is a respected concept due to its ability to depict the current estimate of the financial markets on the value of the return on every dollar of incremental investment (Sabrin et al., 2016). Tobin's Q has been broadly used as a firm value measure, for instance in Crisóstomo et al (2011) and Servaes and Tamayo (2013), as it portrays how much value is created by the organization using its assets. The ratio is computed as follows, consistent with method used by Sabrin et al (2016):

TBQ = (Market Value of Equity+Debt)/(Total Assets)

This study also employs Tobin's Q measurement, based on market value, as profitability is more of a short-term measure of the company's financial outcome. Considering that environmental efforts and other CSR activities' generally after the organization in the long term, it's more appropriate to extend the analysis to also include the long term of the firm's financial outcome. In reality, some corporations may deliberately sacrifice its current profitability to engage in CSR activities to serve the long-term interest of the firm (Servaes and Tamayo, 2013).

Relationship of Environmental Performance and Environmental Disclosure Environmental disclosure is the disclosure of information related to environment in the company's 18 tual report or sustainability report. From corporate social responsibility perspective, the correlation between environmental performance and environmental disclosure is an important aspect. Previous empirical studies has tried to examine the relationship be 18 cm this two variables, resulting in varying outcomes. As an example Patten (2002) whom studied the er 23 onmental disclosures in the annual report of the companies and found a negative relationship with environmental performance. Meanwhile, a negative relationship between environmental performance and environmental disclosure was also found in the paper conducted by Hughes et al. (2001) where they observed that firms in United States of America with poorer environmental performance te 6 to disclose more regarding their state of performance, consistent with their obligations to report according to Statement of Financial Accounting Standard/SFAS No. 5 regarding Accounting for Contingencies. On the contrary, the findings of the research done by Suratno et al. (106) was in line with the discretionary disclosure proposed by Verrecchia (1983) as it shows that environmental performance has significant positive impact towards environmental disclosure. This implies that good environmental players 2 end to have higher level of disclosure compared those with poor environmental performance as they believe that their performance represents good news to the market participants thus they should disclose them. To further support the theory, previous regarch conducted by Al-Tuwajiri et al. (2008) finds statistically significant and positive relationship between environmental performance and environmental disclosure. Hence it leads to the hypothesis below:

H1: Environmental performance positively affect environmental disclosure

#### Relationship of Env. Performance and Financial outcome

Environmental performance should be thought of as investment for the company instead of merely an expense, as the cost that the company paid associated with environmental aspect is exchanged with the positive image that the company gains in the public eye. Thus it can be regarded the same as the trade off in an investment, as companies with better environmental performance will acquire good response from stakeholders, such as shareholders and consumers, that can result in an increased revenue in the long term (Angelia and Suryaningsih, 2015). Aside from increased revenue, companies with good environmental performance (proxied with attaining gold ranking in the PROPER program) would have applied the concept of eco-efficiency in their operation, which is a concept of creating more goods or services while at the same time reducing the number of resources utilized and producing fewer waste and pollution as possible. This would create a positive impact on the company's profitability, and at last

create value for the company in the long term. This concept is consistent with the findings 1 research conducted by Purnomo and Widianingsih (2012) and Suratno et al. (2006) which found that environmental performance has positive effect on financial / economic performance. However Sarumpaet (2005) conclude that environmental performance is not significantly associated w 1 financial outcome in Indonesia. Based on the explanation above, the premise proposed regarding the effect of environmental perform 29 ce on financial outcome in this study is:

H2a: Environmental performance has positive influence on profitability
H2b: Environmental performance has positive influence on firm value

#### Relationship of Env. Disclosure and Financial outcome

Environmental efforts conducted by the company would create beneficial impact towards the firm in the form of attracting stakeholders specifically shareholders, as it indicates that the company is fulfilling its responsibility towards the society (Pflieger, 2005). In addition, from economic standpoint, an organization would disclose information regarding their firm if they consider the information would increase the value of the company (Basamalah and Jermias, 2005). Therefore, companies whom perform environmental actions would disclose them to the public as they hope to gain appreciation from the market participants. The information disclosed in the annual report or sustainability report is expected to give additional value towards the decision making process of investors, as they can get a clearer picture of the company beside the accounting information from financial statements. Results from earlier research that is in line with this idea is research done by Restuningdiah (2010) and Almilia and Wijayanto (2007) found that disclosure of corporate social responsibility had positive impact towards financial outcome measured by financial performance. Consequently, it leads to the hypothesis below:

H3a: Environmental disclosure has positive 2 fect on profitability

H3b: Environmental disclosure has positive effect on firm value

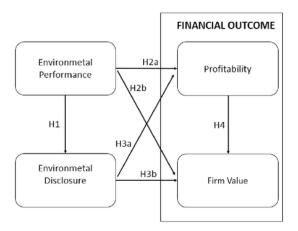
#### Relationship of Profitabilit 2and Firm Value

Profitability, which is a measure of the company's ability to generate profits, is one of the ratio considered by prospective investors and shareholder because of its role in the fluctuation of share price and level of dividends available for distribution. AlNajjar and Belkaoui (1999) and Osazuwa and Ahmad (2016) concluded that corporations are most likely to follow the notion of pecking order theory, which suggest that internal funding, with the funds derived from retained earnings and cash flow, is companies' preferred choice, followed by low-risk debt and lastly the issuance of shares. Therefore, profitability holds an influence toward the value creation of firms, achievement of profit justify the payment of dividends which shows a positive signal for the market, hence the stock price of the corporation will increase. Thus, it leads to the hypothesized relationship below:

H4: Profitability positively affect firm value

Based on the various studied discussed, the following conceptual analysis is developed as the basis of this study and illustrated in Figure 1.

Figure 1. Conceptual analysis



#### 3 Research Methodology

This research investigate the relationship between environmental performance and financial outcome using priving the relationship between environmental performance and financial outcome using priving the financial disclosure as the mediation variable. The population used in this research include 536 companies listed on the Indonesia stock exchange (IDX) during the financial year of 2013-2015. Purposive sampling is used with the criteria of 1) Listed in IDX during 2013-2015, 2) Consecutive PROPER program participant during 2013-2015, 3) Publish CSR data in sustainability or annual report during 2013-2015. In total there are 41 Indonesian companies that fit the criteria, thus resulting in a total sample of 123 reports. However, after data trimming to improve the model fit, the number of sample left is 97 reports. This research use the following model to test H1-H3:

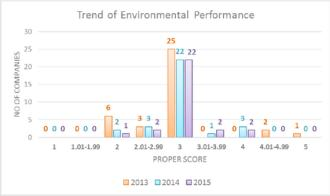
```
ED \eta 1 = \gamma 1 EP\xi 1 + \zeta 1
PROF \eta 2 = \beta 1 ED\eta 1 + \gamma 2 EP\xi 1 + \zeta 2
FV \eta 3 = \beta 2 ED\eta 1 + \gamma 3 EP\xi 1 + \zeta 3
Where:
EPξ1
                     = Environmental performance (exogenous variable)
ED\eta 1
                     = Environmental disclosure (endogenous variable)
PROF<sub>n</sub>2
                     = Profitability (endogenous variable)
FVη3
                     = Firm Value (endogenous variable)
                     = Path coefficients that link endogenous (\eta) latent variables with exogenous (\xi) latent variable
\gamma 1, \gamma 2, \gamma 3
                     = Path coefficients that link endogenous (\eta) latent variables with endogenous (\eta) latent variables
\beta 1, \beta 2
\zeta 1, \zeta 2, \zeta 3
                     = residual vector (unexplained variance)
```

20

### 4 Research Result and Analysis Descriptive analysis

Overall corporations in Indonesia has managed to achieve the level of basic compliance in their environmental management, as indicated by the PROPER score of 3, which indicates that in general firms have taken actions to minimize their environmental impact from their operation.

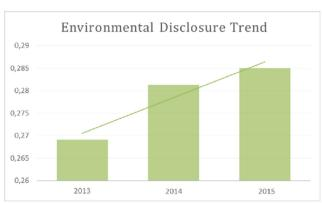
Figure 2. Trend of Environmental Performance



Source: Author's Compilation

A phenomena observed where the corporations that attain the property state of the property program tend to be dominated by mining and cement companies, such as PT Semen Indonesia (Persero), PT Holcim Tbk., PT Aneka Tambang Tbk. This trend indicates the probability that mining and cement companies tend to put more effort in improving their environmental performance as the nature of their industries tend to generate greater environmental damage. Though the average environmental disclosure in Indonesian firms faced an upward trend during the period observed, the increase is too minor to conclude that firms have improved their disclosure over the years. It is observed that the disclosure level of information related to environmental actions found in the reports is still considered as low, since the average level of disclosure during the periods examined are all below 30%. This indicates that the majority of firms still haven't paid real attention to the GRI guidelines for reporting issues related to sustainability. However from the following figure, can bee seen that this variable faces an upward trend since the mean value experienced an increasing movement year by year.

Figure 3. Trend of Environmental Disclosure



Source: Author's Compilation

However, the increase is too minor to conclude that Indonesia firms have improved their disclosure over the years. Therefore showing that there is still room for improvement in the reporting manner of Indonesian firms in terms of environmental-related issues.

#### Goodness-osfit test

The overal predictive and explanatory quality of the model is represented by the first three criteria, which is APC (Average path of ficient), ARS (Average R-squared), and AARS (Average adjusted R-squared) (Knock, 2015). The APC, ARS, and AARS in this model have satisfied the criteria

in the model fit and quality indices, with P 7 ue <0.001 (lower than 5% significance level), at 32.4%, 40,4%, and 39,4%. The next criteria, AVIF (Average block VIF) and AFVIF (Average full collinearity VIF) index, gives a more comprehensive assessment of the model's overall predictive and explanatory quality. The value of AVIF is below the ideal criteria of 3.3 and an acceptable value of 3.4 for AFVIF, which indicates that no multi-collinearity problem occur in the model. For the Tenenhaus GoF (GoF) index, the model's explanatory power, showed a value of 0.636, hence the model is considered as having a large explanatory power. This model is free 7 om Simpson's paradox instances, free from problems of negative R-squared contributions as the SPR (Sympson's paradox ratio), RSCR (R-squared contribution at SSR (Statistical suppression ratio) indices for show the ideal value of 1. In the case of NLBCDR (Nonlinear bivariate causality direction ratio), this model passed the acceptable level of 0.7 where it has an index of 0.917. To conclude, the research's model have passed the goodness-of-fit test therefore it is acceptable to be used in this paper.

#### **Profile of Weight Indicator**

The strength of each indicator in the variables are discussed in this section. Generally, the higher the weight of individual indicator signifies the higher that indicator contributes to the variable. In this particular study, however, all of the variable studied consist of only one indicator per variable. Therefore, the indicators in each variable all holds the maximum weight of 1, where each indicator wholly represent each variable as can described in the table below.

Table 3. Weight Indicator

| Variable                       | Indicator Weights |
|--------------------------------|-------------------|
| Environmental Performance (EP) | 1                 |
| Environmental Disclosure (ED)  | 1                 |
| Profitability (PROF)           | 1                 |
| Firm Value (FV)                | 1                 |

Source: Author's compilation

#### **Hypothesis testing & Analysis**

This particular section will be divided into two parts first is the discussion about the direct effect and second is the indirect effect result. The indirect is critical in the evaluation of downstream effects of latent variables that are mediated by other latent variables (Knock, 2015), especially in complex model (where there are multiple mediating effects along concurrent paths) such as this particular case. Table 4 show the the path coefficient of the direct effect at 5% level significance.

Table 4. Direct Effect Result

| Tuble 1: Bliest Bliest Result |                    |                    |                    |    |
|-------------------------------|--------------------|--------------------|--------------------|----|
|                               | EP                 | ED                 | PROF               | FV |
| EP                            | -                  | -                  | -                  | -  |
| ED                            | 0.354*<br>(<0.001) | -                  | -                  | -  |
| PROF                          | 0.397*<br>(<0.001) | -0.170*<br>(0.042) | -                  | -  |
| FV                            | 0.030<br>(0.384)   | 0.064<br>(0.260)   | 0.930*<br>(<0.001) | -  |

The impact of environmental performance to environmental disclosure

Results from the Indonesian compan 3 data showed that environmental performance, which is measured by PROPER score, has a positive significant impact towards environmental disclosure index, the measurement of environmental disclosure with the coefficient of 0.354 and p < 0.001, which is below 5% significance level. Hence H1 is accepted. This finding is in line with the theory of Voluntary/discretionary disclosure, which proposes that if we assume that corporation's exposure to future cost associated with environment would be reduced through a good performance in environmental performance, thus good environmental players would have higher disclosure level of environmental

information (in both quality and quantity) as they believe that by disclosing their performance to the public would represent as a good news towards the capital market players, i.e. potential/ existing investors and the public (Verrecchia, 1983). Therefore, the sample companies with better performance in environmental management, as measured by various instances such as compliance towards water pollution control, air pollution control, B3 waste management, EIA, and marine pollution control, the higher level of environmentally-related information they would divulged to the market, that is considered in the PROPER program have a higher disclosure level of environmental information in accordance with the GRI index.

Tas findings of this research supports the research conducted by Suratno et al (2006) and Al-Tuwajiri et al (2008) whom found a positive significant relationship between environmental performance and CSR disclosure. The object studied however differs, as previous papers have smaller number of sample, for instance Suratno et al (2006) conducted study on Indonesia but focused only on the manufacture sector, thereby raising concerns regarding whether the findings can be regarded as an accurate representative of the actual state of Indonesian market which is comprised of various industries. Whereas this study does not limit its sample into a specific industry, instead comprised of corporations from consumer goods, agroindustry, pharmacy, chemical industry, herbal, ceramics, manufacture, paper, cooking oil, automotive, animal feed, metal processing, mining & energy, petrochemical, tobacco, palm oil, cement, mineral mining, and textile industry sectors. Therefore the results provide a more universal picture of the relationship of environmental performance and disclosure in Indonesian companies.

In Indonesia the extent of disclosure of environmentally-related information is quite low, based on the analysis we can see that the average of EDI (Environmental Disclosure Index) in all 3 periods are all lower than 30%, which indicate that most Indonesian companies tend to disclose lower than 10 items out of 34 environmental items listed in the Global Reporting Initiative Index. This situation point out that majority of Indonesian firms have problems in reporting environmental information, which can be explained by the absence of mandatory requirement established in the disclosure of environmental information. Another observation found in this research is that merely 11 out of 41 sample companies have published sustainability report during the period examined, which means that around 75% of the sample was evaluated through their annual reports which usually doesn't follow the GRI reporting guidelines regarding reporting sustainability issues. Sarwono Kusumaatmadja, an Indonesia environmental expert, also expresses the necessity for established authority such as the government or IDX to follow the practices of other countries where they require companies to publish sustainability report (Putri, 2017). Therefore, though sample companies with better environmental performance does disclose more in their reports which resulted in a positive association between the variables, the analysis of the data showed that the information disclosed in the reports does not entirely reflect the environmental actions of the firm inside their operations. An example from the data is PT Semen Indonesia (Persero) Tbk., in 2015 where it managed to achieve a green rank in the PROPER program (equivalent to the score of 4), which represents that it has achieved a level of beyond compliance regarding the environmental management of their operation, has an environmental disclosure index value of 0.32, which is considered as low level of disclosure even though it is above the average data.

The impact of environmental performance to financial outcome

The impact of environmental performance to profitability, measured using ROA, shows a path coefficient of 0.397 with p < 0.001, which is below 5% significance level. Hence, **H2a is accepted**. Whereas the impact of environmental performance to firm value is found to be insignificant with the path coefficient pf 0.030 and p>0.1. Therefore, **H2b is rejected**. The findings of this research contributes to the long standing argument regarding the relationship of environmental and financial outcome. As the result shows that corporations with good environmental management are associated with higher profitability level, it supported the *win-win theory* proposed by Porter and Linde (1995). Otherwise known as the *Porter Hypothesis*, it suggest that corporations with good environmental performance will gain competitive advantages because of the way customers and shareholders view this kind of behavior (Pérez-Calderón et al, 2012). Porter propositions that managers view pollution as a source of

inefficiency, a sign of technological backwardness, poor management and inadequate use of production resources (Porter and Linde, 1995). Therefore, by reducing pollution, a firm can reduce environmental cost and production cost, attract environmentally aware customers, and differentiate them from competitors. The findings of a global survey conducted by Nielsen in 2015 discussed by Diemiko (2017) supports this theory, as it found that around 75% of millennial generation, the future consumers, are willing to pay a higher price for a product or service that are perceived to be sustainable. This is an increase compared to the previous year, where only 50% of millennials exhibit the same behavior. Another sharp increase of 17% is also found in the willingness of millennial generation to spend more towards product and services that are committed to give positive impact towards the social and environment of their surroundings.

Environmental performance alone, however, failed to show significant impact towards firm value which suggest that the environmental management efforts of the firm haven't shown any significant impact towards the long term measurement of firm's financial outcome. The findings of this paper is consistent with previous studies conducted by Angelia and Suryaningsih (2015) whom found environmental performance had significant effect on profitability metablicated by both ROA and ROE. Additionally, Purnomo and Widianingsih (2012) also discovered that environmental performance has a positive influence towards profitability.

#### The impact of environmental disclosure to financial outcome

Results indicate that in Indonesian firms, profitability is shown to be negatively influenced by environmental disclosure, as the relation has -0.17 path coefficient value with p < 0.042, which is below 5% significance level. On the other hand, the impact of environmental disclosure to firm value is found to be insignificant, with the path coefficient of 0.064 and p>0.1. Thus, both H3a and H3b are rejected. This research shows that corporations with higher level of environmental information disclosure are associated with lower profitability level, assessed by return on asset ratio. As seen by the contradicting trend of the two variables in the descriptive analysis, where environmental disclosure experienced an upward movement while profitability faced a downward trend. This negative association could perhaps be due to the fact that there is still low adoption of GRI guidelines in reporting environmental information, hence the disclosure varies between firms.

The findings of this research does not support basic theories of *stakeholder theory* and *discretionary disclosure theory* which proposes a positive relationship between the two variables, as corporations that have higher disclosure of information hoped to gain appreciation from market appreciation as it gave additional insight of the company for stakeholders in making decision. It also does not support the argument of *legitimacy theory* which suggest that good level of CSR disclosure is the goal for firms as it hope to create a harmonious relationship with the public in order to gain social legitimacy required to max a lize its financial strength in gaining profit.

Another finding is that environmental disclosure does not have significant impact towards firm value, measured by Tobin's Q. The reason for the miss prediction may due to circumstances in the Indonesian market. Earlier study conducted by Suad et al (2002) found that the Indonesia's capital market has a different characteristics compared to other, particularly western, countries as investors in Indonesia generally behave irrationally and made their investment decisions that are unsupported by rational consideration. It shows that in Indonesia annual report is the Indonesia annual report is report in Indonesia annual report in Indonesia annual report is report in Indonesia annual report in Indonesia ann

The findings are, however, in line with research conducted in Indonesia by Purnomo and Widianingsih (2012) whom found that the disclosure of corporate social responsibility weakens the influence of environmental performance to financial outcome, where CSR disclosure was employed as the moderating variable. They argue that the market may perceived the existence of disclosures as a

waste of resources since the corporation must issue a variety of activities related to the environment which creates further costs, and the firm's profit would be reduced. It also supports findings from Sarumpaet (2005) that found in Indonesian companies the disclosure level of environmental accounting, which is associated with firm's concern for the environment, is still low. Mulyadi and Anwar (2012) whom studied Indonesia companies excluding firms in natural-resource related business in the period of 2007-2009, they found no significant relationship between CSR and firm value which is measured by Tobin's Q.

The impact of profitability to firm value

This paper also measure the relationship between the aspects of financial outcome that are examined, which is the correlation between profitability and firm value. In Indonesian firms, the data represent a positive significant impact between profitability and firm value, with 0.930 value for path coefficient and p<0.001. Hence, **H4** is accepted.

The findings is in line with *signaling theory*, which proposes that actions taken by management gave cue for investors on how to look at the firm's prospect. In general, the announcement of issuance of shares is considered as a negative signal by the market, at it denotes that the corporation's prospects looked dreary. Therefore, companies will usually undertake other means to gain new capital thereby avoiding the issue of new shares. Moreover, as per the *pecking order theory* suggest, internal capital is always preferred over external capital, with issuance of new shares again in the least preferable choice. Therefore corporations with high level of profitability would have the means to gain new capital through internal source, thus giving out positive signal for the investors as it justifies the payment of dividends. It also supported previous research done by Sabrin e al (2016) whom found that profitability has a positive impact towards firm value. Whereas previous paper only focused on the manufacturing industry, this paper differs by including other industries in the sample tested, which contributes to the universality of the concept.

#### The Indirect effect

As seen in table 5 for indirect effects in the model, it can be seen that environmental disclosure has failed to become a mediation variable in the relationship of environmental performance to profitability (PROF) due to the insignificance of P-values. This situation indicates environmental performance is able to positively affect the profitability level of firms without going through environmental disclosure, as environmental disclosure cannot mediate the relation between environmental performance and profitability.

On the other hand, both environmental disclosure and profitability was able to mediate the relation between environmental performance to firm value, as it has a path coefficient of 0.336 with p < 5%. This findings support the suggestion that profitability plays a big role in the investment decisions of Indonesia capital market players, as an vironmental performance alone is not able to enhance firm value, however it has positive significant indirect impact to firm value through an vironmental disclosure and profitability. Profitability is also able to be the mediation variable in the impact of environmental disclosure to firm value. However the indirect effect shows negative significant result with -0.158 value for path coefficient and p<5%. ED however also has a negative direct effect towards profitability.

Table 5. Indirect effect result

| Predictor | Respon<br>dent | 1 <sup>st</sup><br>Media<br>tion | 2 <sup>nd</sup><br>Media<br>tion | Indirect<br>Effect |
|-----------|----------------|----------------------------------|----------------------------------|--------------------|
| EP        | PROF           | ED                               | -                                | -0.060<br>(0.199)  |
| EP        | FV             | ED                               | PROF                             | 0.336<br>(<0.001)  |
| ED        | FV             | PROF                             | -                                | -0.158<br>(0.012)  |

Source: Author's compilation

#### 5 Conclusion, suggestion and future research

This objective of this paper is to examine the impact of corporations' environmental performance towards their financial outcome, as well as whether environmental disclosure is able to become a mediation variable to the relation. The result of the research has shown that firms' financial outcome is significantly affected by their environmental action. However, different measures of corporation's environmental activities (PROPER score) have different impact to financial outcome. In case of environtal disclosure (GRI score), the majority of firms still haven't follow to the GRI guidelines for reporting environmental information. Therefore showing that there is still room for improvement in the reporting manner of Indonesian firms in terms of environmental-related issues. Profitability is found as the variable with the highest contribution to firm value which indicates that in investment decisions, Indonesia capital market participant still pay more attention to profitability compared to the firm's environmental actions.

This study calls for policymakers to establish a mandatory tone in the report of environmental activities through regulations and reinforcements, given the tendency of Indonesian firms to oblige to the existing regulations as indicated by the environmental performance trend. The findings on this paper point out that different measures of environmental related behaviour for Indonesian companies result in a contradicting impact to the financial outcome. The problem perhaps lies in the lack of adoption of GRI guidelines for reporting environmental-related issues, as the environmental information vary across companies in both quality and quantity. The adoption of GRI index guidelines is required so that the information disclosed in the reports across companies can paint a more comprehensive picture of the company's environmental actions.

This research can be utilized as an additional tool for further future research or act as a confirming tool for previous papers. The examination of the correlation between environmental performance, environmental disclosure and financial outcome (profitability and firm value) for Indonesia context is originallay can be found on this paper. As large number of previous research generally investigate only some part of those examination. Furthermore the model of this research was created in this study, focusing on environmental performance, environmental disclosure, profitability and firm value. The result of the paper strengthen existing researches and theories, hence it contributes to the incremental knowledge linked with this topic. The limitation of this research is that it only employs independent and mediation variable, future research is expected to include also control variables in the assessment of the impact between environmental activity and financial outcome of a company. The instance of control variables could be size of company and industry sector.

## **ORIGINALITY REPORT** SIMILARITY INDEX INTERNET SOURCES **PUBLICATIONS** STUDENT PAPERS **PRIMARY SOURCES** sibresearch.org 1% Internet Source b sundari.staff.gunadarma.ac.id Internet Source www.scriptwarp.com Internet Source Refandi Budi Deswanto, Sylvia Veronica Siregar. "The associations between environmental disclosures with financial performance, environmental performance, and firm value", Social Responsibility Journal, 2018 Publication Submitted to iGroup Student Paper Arafat, M. Yasser, Ari Warokka, and Siska Dewi, "Does Environmental Performance Really Matter? A Lesson from the Debate of **Environmental Disclosure and Firm**

# Performance", Journal of Organizational Management Studies, 2012.

Publication

H Hendrarini, E S Rahayu, Kusnandar, R J Sunarsono, T Soedarto. "The influence of ihsan attitude and economic condition to farmer household food security", IOP Conference Series: Earth and Environmental Science, 2018

<1%

Publication

8 www.mdpi.com

<1%

Abbas Mardani, Dalia Streimikiene, Edmundas Zavadskas, Fausto Cavallaro, Mehrbakhsh Nilashi, Ahmad Jusoh, Habib Zare. "Application of Structural Equation Modeling (SEM) to Solve Environmental Sustainability Problems: A Comprehensive Review and Meta-Analysis", Sustainability, 2017

<1%

Submitted to Binus University International Student Paper

<1%

Rusmin Rusmin, John Evans. "Audit quality and audit report lag: case of Indonesian listed companies", Asian Review of Accounting, 2017

<1%

Publication

Publication

ojs.francoangeli.it

| 13 | eprints.unsri.ac.id Internet Source   | <1% |
|----|---|-----|
| 14 | www.shs-conferences.org Internet Source   | <1% |
| 15 | semenindonesia.com Internet Source  | <1% |
| 16 | www.gjbssr.org Internet Source  | <1% |
| 17 | Submitted to University of Hull Student Paper   | <1% |
| 18 | studentsrepo.um.edu.my Internet Source  | <1% |
| 19 | Servaes, H., and A. Tamayo. "The Impact of Corporate Social Responsibility on Firm Value: The Role of Customer Awareness", Management Science, 2013.  Publication                     | <1% |
| 20 | Chirața Caraiani, Camelia I. Lungu, Cornelia<br>Dascălu, Florian Colceag. "chapter 10 Models<br>for Measuring and Reporting of Green<br>Performance", IGI Global, 2018<br>Publication | <1% |
| 21 | www.jaabc.com Internet Source   | <1% |

| 22 | Submitted to Daystar University Student Paper   | <1% |
|----|---|-----|
| 23 | Submitted to University of Glasgow Student Paper  | <1% |
| 24 | Submitted to University of South Australia Student Paper  | <1% |
| 25 | waikato.researchgateway.ac.nz Internet Source   | <1% |
| 26 | cs.uno.edu<br>Internet Source   | <1% |
| 27 | Tandry, Agatha Yosephine, Lulu Setiawati, and Evelyn Setiawan. "The effect of CSR disclosure to firm value with earning management as moderating variable: case study of nonfinancing firms listed at Indonesia Stock Exchange", International Journal of Trade and Global Markets, 2014. | <1% |
| 28 | Heny Sidanti, Alfian Syaikhori. "ANALISIS PERBEDAAN PELAPORAN CSR PADA BUMN DAN BUMS YANG TERDAFTAR DI BEI TAHUN 2014", INVENTORY: JURNAL AKUNTANSI, 2018 Publication   | <1% |
| 29 | Chuang, Shun-Pin, and Sun-Jen Huang. "The   | <1% |

Effect of Environmental Corporate Social Responsibility on Environmental Performance and Business Competitiveness: The Mediation of Green Information Technology Capital", Journal of Business Ethics, 2016.

Publication

30

Divya P. Velayudhan, Sam Thomas. "Role of technological uncertainty, technical complexity, intuition and reflexivity in project planning - a study on software development projects", International Journal of Project Organisation and Management, 2018

<1%

Publication

31

Nigro, Héctor Oscar, and Sandra Elizabeth González Císaro. "The citizen satisfaction index: Adapting the model in Argentine cities", Cities, 2016. <1%

Publication

32

Submitted to Massey University

Student Paper

<1%

Exclude quotes On Exclude bibliography On

Exclude matches

Off

| PAGE 1  |  |
|---------|--|
| PAGE 2  |  |
| PAGE 3  |  |
| PAGE 4  |  |
| PAGE 5  |  |
| PAGE 6  |  |
| PAGE 7  |  |
| PAGE 8  |  |
| PAGE 9  |  |
| PAGE 10 |  |
| PAGE 11 |  |
| PAGE 12 |  |
| PAGE 13 |  |
| PAGE 14 |  |