#### BUKTI KORESPONDENSI ARTIKEL JURNAL INTERNASIONAL BEREPUTASI

Judul Artikel : The contribution of perceived food consumption value on

destination attractiveness and revisit intention

Jurnal : Journal of Culinary Science & Technology, May 2022,

DOI: 10.1080/15428052.2022.2074331

Penulis : **Sienny Thio (2022)**, Regina Jokom, Deborah C. Widjaja

No	Tahapan Korespondensi	Tanggal
1.	Bukti konfirmasi submit artikel dan artikel	25 Agustus 2021
	yang disubmit	
2.	Bukti konfirmasi review dan hasil review	10 Desember 2021
	pertama	
3.	Bukti konfirmasi submit revisi pertama,	14 April 2022
	respon kepada reviewer, dan artikel yang	
	diresubmit	
4.	Bukti konfirmasi artikel accepted	4 Mei 2022
	-	
5.	Bukti konfirmasi artikel published	9 Mei 2022

# 1.Bukti konfirmasi submit artikel dan artikel yang disubmit

(25 Agustus 2021)



Sienny Thio <sienny@petra.ac.id>

## Submission received for Journal of Culinary Science & Technology (Submission ID: 215535855)

1 message

**WCSC-peerreview@journals.tandf.co.uk** < WCSC-peerreview@journals.tandf.co.uk > To: sienny@petra.ac.id

Wed, Aug 25, 2021 at 9:42 AM



Dear Sienny Thio,

Thank you for your submission.

Submission ID **215535855** 

Manuscript Title

The Contribution of Local Food Consumption Values to

**Destination Attractiveness and Revisit Intention** 

Journal Journal of Culinary Science & Technology

You can check the progress of your submission, and make any requested revisions, on the Author Portal.

Thank you for submitting your work to our journal.

If you have any queries, please get in touch with WCSC-peerreview@journals.tandf.co.uk.

Kind Regards.

Journal of Culinary Science & Technology Editorial Office

Taylor & Francis is a trading name of Informa UK Limited, registered in England under no. 1072954.

Registered office: 5 Howick Place, London, SW1P 1W.

## The Contribution of Local Food Consumption Values to Destination Attractiveness and Revisit Intention

Sienny Thio<sup>a</sup>\*, R. Jokom<sup>b</sup> and D. C. Widjaja<sup>c</sup>

<sup>a,b,c</sup>Hotel Management Program, Petra Christian University, Surabaya, Indonesia <sup>b</sup>

\*sienny@petra.ac.id, regina@petra.ac.id, and dwidjaja@petra.ac.id

#### The Contribution of Local Food Consumption Values to Destination Attractiveness and Revisit Intention

This study aims to examine the impact of local food consumption values on the attractiveness of tourist destinations and revisit intentions of domestic tourists visiting a culinary destination in Indonesia. The survey data was collected from 462 Indonesian visitors who visited three gastronomic regions of Central Java (Jogjakarta, Solo, and Semarang). Partial Least-Squares structural equation modeling (PLS-SEM) was performed to examine the relationship amongst the constructs. The results indicate that local food consumption values have a significant effect on destination attractiveness and revisit intention. Moreover, the attractiveness of tourism destination has a direct and significant influence on revisit intention. This study suggests the need of destination operators to create appropriate marketing strategies to promote food tourism to attract more visitors to a destination.

Keywords: local food; consumption value; destination attractiveness; revisit intention

#### Introduction

One of the attractions for tourists while visiting a tourist site is its local food. During their stay, the majority will dine out (Guan & Jones, 2014). Local cuisine in a tourist destination might inspire the creation of new and exciting activities (Björk & Kauppinen-Räisänen, 2016). It can be observed in the enthusiasm and the eagerness of tourists in general to explore the local cuisine of one of the tourist destinations they visit, because the food can be one part of the unforgettable moments of the trip and enhance the whole experience (Guan & Jones, 2014). Consuming local food, on the other hand, results in a distinct and enjoyable experience (Quan & Wang, 2004). Tourists are becoming increasingly interested in taking special journeys to experience the native cuisine of a tourist site (Mitchell & Hall, 2003).

Local food has become an important component that shapes the overall tourist experience of a tourist destination (Almeida & Garrod, 2017). Moreover, tourist perceptions will influence their perceptions of the destinations visited (Björk & Kauppinen-Räisänen, 2016). The better the tourist perception of local food from a destination, the better the perception of the destination as a whole. Tourists are more likely to visit a tourist destination that offers a diverse range of activities, such as sight-seeing, tasting local food, shopping, and playing (Pearce, 2005). Tourists who are willing to know about or familiar with local food may find a tourist destination more appealing to visit because of the attractiveness of its local food (Björk & Kauppinen-Räisänen, 2016). Identifying the value of local food from a tourist perspective and observing the impact of local food on tourists' views of a destination are critical for destination tourism development and marketing (Guan & Jones, 2014).

Despite the fact that many studies have been conducted to determine how local food consumption becomes the attraction of a destination, there are still few that analyze the contribution of domestic tourists' local food consumption values to the attractiveness of destinations and revisit intentions specifically in culinary tourism destinations within that country. By connecting the domestic tourist perspective on local food and indicating how the destination becomes desirable to visit, therefore this study intends to investigate how local food consumption values affect destination attractiveness and revisit intention simultaneously. The results of this study contribute to the existing knowledge by investigating the effect of local food consumption on the attractiveness of a destination which ultimately has an impact on tourists' eagerness to visit the destination particularly for domestic tourists. By investigating the relationships, will allow destination operators or stakeholders to improve their gastronomic tourism to attract more tourists to visit the

city. The government in this case plays a significant role in actively assist the growth of a destination through the appeal of its local food.

#### Literature review

#### Local Food Consumption Value

Local food is the major attraction of a tourist destination for tourists. Tourists are interested in visiting a tourist destination because they want to try local authentic food at the destination (Karim & Chi, 2010; Brokaj, 2014). In other words, food can serve as a motivator for people taking the trip (Quan & Wang, 2004) and might become one of the exciting activities for tourists on vacation (Ryan, 1997). The real taste of local food enjoyed by the tourists can be classified as cultural tourism attraction that enhances the overall experience of the trip (Giampiccoli & Kalis, 2012) and plays a major role in distinguishing tourist destinations to visit (Okumus, Okumus & Mckercher, 2007). Therefore, it is unsurprising that an increasing number of people are traveling just to enjoy food.

The theoretical framework of *consumption value* was first developed by Shet, Newman, & Gross (1991) which was then developed with various contexts in the field of hospitality and tourism. This consumption value varies depending on the products offered (Choe & Kim, 2019). The local food that tourists try and taste when travelling differs from that of manufactured products or other services products, and hence the consumption value differs as well. The local Food consumption value tends to have many different elements compared to the other products or services (Dagevos & van Ophem, 2013). Basically, people will pay more for the added value provided because of their perceived eating experience (Richards, 2012).

In-depth measurements were conducted by (Choe & Kim, 2019) to identify the consumption value of local food to determine tourists' behavior and experiences when consuming local food in a destination. The first is the functional utilitarian value associated with the food selection (Kim, Tang, & Bosselman, 2018; Kim, Choe, & Lee, 2018) in which tourists evaluate it from three aspects of functional value when enjoying the local food, namely taste/quality value, price value, and health value (Kim & Eves, 2012). Moreover, Kim & Eves (2012) stated that the functional aspects provided by the local food itself become the basic element for tourists when visiting a destination. The second is the *emotional value*, which refers to the pleasure and satisfaction experienced when eating (Kim & Eves, 2012) where enjoying local food in a new destination may provide a different emotional experience. As a result, the emotional value provides great benefits through the experience of enjoying the local food (Choe & Kim, 2019). The third is the *prestige value*, which refers to social image that occurs when eating at an expensive restaurant, which might be associated with a higher social status (Kim & Lee, 2017). Different or special local food can motivate tourists to increase status and prestige (Mak et al, 2012). Trying local food gives travelers a higher sense of social prestige and they are pleased to share their experience of eating local food with their friends after their trip (Chang, Kivela, & Mak, 2010). Next is the interaction value, which emphasizes on the importance of togetherness and social interaction with friends and relations/ colleagues/ associates for tourists to enjoy food (Goolaup & Mossberg, 2017). Social interactions among family members, food providers, and consumers are deemed to be valuable while eating (Williams et al, 2015). The last is the epistemic value which occurs when local food becomes the primary medium for appreciating the culture of a destination (Bardhi, Ostberg, & Bengtsson, 2010). Tourists who use chopsticks to enjoy a meal after visiting Hong Kong, for example, can contribute *epistemic value*, allowing them to accumulate cultural capital (Mak et al, 2012) and effectively absorb the local culture (Björk & Kauppinen-Räisänen, 2016). Understanding domestic tourists' value of local food consumption is useful for destination marketers to provide and promote better products and services to tourists.

#### Destination Attractiveness and Revisit intention

The role of food in destination selection and tourist consumption has led to the increased culinary tourism growth which offers high-quality local products (Gaztelumendi, 2012). In addition, tourists who enjoy culinary-related activities will engage in other tourism activities such as visiting historical sites and participating in outdoor activities that benefit the local economy (Gilmore, 2015). Food can be considered as one of the main factors that determine the tourist experience of a destination (Almeida & Garrod, 2017). The consumption value offered by local food can be used for promoting culinary tourism destinations (Choe & Kim, 2019). Tourist perceptions of local food have a significant impact on their perceptions of destinations (Guan & Jones, 2014). Tourist participation in local food consumption has a direct effect on the attractiveness of the destination. Therefore, eating local food can be regarded as a tourist activity from a destination, as this activity influences not only the tourist's selection of a destination but also their perception of the destination.

Local food has the potential to be the major attraction with a high selling value among many destinations (Okumus et al, 2013). Local food specialties from a destination can be exploited as an attraction to entice tourists to return (Harrington, Ottenbache, & Löwenhagen, 2015). This is due to the fact that each destination's food and cultural products are unique and difficult to duplicate by other destinations (Horng & Tsai, 2010). Local products including food and the intention in revisiting to a destination are complement one another (Alderighi, Bianchi, & Lorenzini, 2016). Food selection is an

essential attribute for tourists when they perceive the attractiveness of a destination, as revealed by Remmington and Yusel (1998), and this might be an important reason why they return to the destination. Interesting local food has its own charm to influence the decisions of a tourist while selecting and determining their holiday destination (Karim & Chi, 2010). In other words, the more local food or products you consume, the more likely you urge to revisit the destination.

Several previous studies have revealed that the attractiveness of a destination can encourage tourists' interest in visiting a destination (Guan & Jones, 2014; Harrington, Ottenbache, & Löwenhagen, 2015; Horng & Tsai, 2010; Alderighi, Bianchi, & Lorenzini, 2016; Okumus et al, 2013). However, little attention has been given to the correlation between local food, attractiveness of a destination, and the intention to visit simultaneously. Therefore, the researcher finds an intriguing study gap that needs to be filled, particularly in the context of Indonesian domestic tourists' favorite culinary tourism destinations.

#### **Research Model and Hypotheses**

The present study measures local food consumption value developed by Choe and Kim (2019) and its effect on destination attractiveness and visit intention simultaneously. The analysis involves testing the relationship between local food consumption value and destination attractiveness, local food consumption value, and visit intention, as well as destination attractiveness and visit intention. Based on the literature reviews discussed, the hypotheses are formulated as follows:

Hypothesis 1. Tourists' perceptions of local food consumption value have a positive effect on their perceptions of destination attractiveness

Hypothesis 2. Destination attractiveness has a positive effect on their intention to revisit

Hypothesis 3. Tourists' perceptions local food consumption values have a direct effect on revisit intention

A conceptual model framework was designed for this study to examine the relationships between hypotheses as represented in Figure 1.

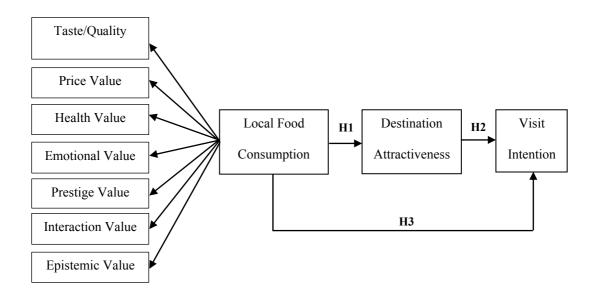


Figure 1. Research Model

#### Methodology

#### Research Design

This study was conducted using a quantitative approach to examine the effect of local consumption values on destination attractiveness and intention to revisit of domestic tourists to gastronomic destinations in Indonesia. Specifically, the first section dealt with the socio-demographic profile of respondents such as gender, age groups, education levels, hometown, and occupation. The second section assessed the perception of domestic tourists' local food consumption values which were divided into seven dimensions, namely taste/quality, price, health, emotional, prestige, interaction, and

epistemic value which were adopted from Choe & Kim (2019), the third section evaluated the attractiveness of destination which the items were derived from Guan & Jones (2014), and the final section examined tourists' intentions to visit a destination from Horng et al (2012). The respondents were asked to indicate their answers using a 7-point Likert scale as the measurement scale ranging from 1 (strongly disagree) to 7 (strongly agree).

#### Data Collection

Since the target population of this study is Indonesian domestic adult tourists, the questionnaire was translated into Indonesian to assist the respondents in comprehending and understanding the questions provided. In early December 2020, a pilot study was conducted by distributing the questionnaires randomly to ensure that all question items had good validity and reliability. Based on the result of the pilot study, the questionnaires were adjusted and finalized for the main survey.

In terms of data collection, this study used the purposive sampling technique to ensure that the sample data matched the aims of the study. At each destination survey, screening questions were performed at each destination survey to guarantee that respondents who were not originating from the destination and had experienced local food in their destination in the last two years (Januari 2019 - Desember 2020) were included. The researchers selected three cities in Central Java, namely Jogjakarta, Solo, and Semarang which are commonly referred to as "Joglosemar". The three cities were selected because they are close geographically and are popular culinary tourism destinations for Indonesians, particularly those on the island of Java. The questionnaires were collected through online survey, using google form between January and February 2021. A total of 559 responses were collected through the online survey with the support

of research assistants, of which 462 were valid (151 visitors to Jogjakarta, 150 visitors to Solo, and 161 visitors to Semarang) and used further for the main survey.

#### Data analysis

A structural equation modelling using Partial Least Square (PLS) technique was employed to analyze the data (i.e., using SmartPLS version 3). Given this, a two-step approach (Anderson & Gerbing, 1988) was used to check measurement fit prior to structural fit testing the hypothesized relationships. In the first step, both convergent and discrimant validity were ensured to confirm unidimensionality of measurements, followed by composite reliability assessments for internal consistency. Prior to testing the hypotheses, a multicollinearity test was first established and analysis of R Square and Stone-Geisser's Q Square (Stone, 1974; Geisser, 1975) were analyzed to assess model's predictive accuracy and relevance, respectively. Finally, a significance testing using 5000 bootstrap resampling was used to substantiate or reject research hypotheses.

#### **Findings and Discussion**

#### **Profile of Respondents**

The respondents of this study were domestic tourists who have travelled to a destination survey (Jogjakarta, Solo, and Semarang) in Indonesia which areas are nearby. The 462 respondents in this study were sorted into three groups depending on their perceived destinations: Yogyakarta had 151 respondents (32,7%), Solo had 150 respondents (32,5%) dan Semarang had 161 respondents (34,8%). Female respondents made up 58% of the sample and roughly 49% were university graduates. 59% of the respondents were between the ages of 17 and 25, while 18% were between the ages of 26 and 35. Most of the respondents were students (48,5%), business owners (21%), and employees (18%) were from East Java (56%), followed by Central Java (17%) and West

Java (11%). Regarding the frequency to visit the destinations in the last 2 years, 54% of the respondents were visiting once and 30% were 2-4 times. The most common purpose for visiting was for leisure or vacation (60%), followed by visiting family/relative/friends (21%), and business trips (12%).

#### Measurement Fit

The measurement properties resulting from PLS Algorithm are summarized in Table 1. Factor loadings, average variance extracted (AVE), composite reliability (CR), and Cronbach's Alpha assessments are performed to assess convergence validity of each construct (Hair et al., 2017). The results confirmed convergence validity and internal consistency reliability of each construct in their respective cut-off values of AVE (>0.50) and CR (>0.70) (Hair et al., 2017). From Table 1, it can be seen that the AVE values were ranged from 0.586-0.879, all composite reliability and Cronbach's alpha scores were far exceeded the threshold which were between 0.845-0.956. These results indicated measurement fit for each construct under evaluation.

Table 1. Results Summary for Reflective Measurement Model

Measurement Items	Loadings	AVE	Composite Reliability	Cronbach 's Alpha
Epistemic Value (EPV)				
EPV1.Seek out more information about the	0.659			
Local food.		_		
EPV2.More curious about the local food.	0.704	_		
EPV3.Good opportunity to learn new	0.640			
things.		_		
EPV4. Willing to try more diverse local	0.684			
food.		- 0.586	0 907	0.950
EPV5.Knowledge of local culture has	0.530	0.580	0.907	0.930
increased.		_		
EPV6.Learn Local dining habits	0.445	_		
Emotional Value (EV)		_		
EV1.Eating local food makes me feel	0.747			
happy		_		
EV2.Eating local food gives me pleasure	0.746			

EV3.Eating local food changes my mood	0.734			
positively  EVA Feting legal food foodington ma	0.701	_		
EV4.Eating local food fascinates me	0.781	<del>_</del>		
EV5.Eating local food makes me crave it	0.730	<u>—</u>		
EV5.Eating local food makes me feel	0.807			
excited		<del>_</del>		
Health Value (HV)	0.626			
HV1.Local food is Hygienic	0.626	<del>_</del>		
HV2. Local food makes me healthy	0.588	<u> </u>		
HV3. Local food is safe	0.651	<u> </u>		
HV4. Local food provides good nutrition	0.668	<u> </u>		
Interaction Value (IV)	0.711			
IV1. Friendship has Increased while eating	0.711			
local food	0 = 4 4	_		
IV2. Eating local food help interact with	0.714			
travel companion		<u> </u>		
Price Value (PI)				
PI1. Local food is reasonably priced	0.433			
PI2. Local food offers value for money	0.485	<u> </u>		
Prestige Value (PV)		<u> </u>		
PV1.Eating local food gives a chance to	0.685			
show off Local food experiences		<u> </u>		
PV2. Higher social status when eating well-	0.588			
known local food.		<u>—</u>		
PV3. Worthwhile to share pictures of Local	0.669			
food experiences to others.		<u> </u>		
PV4. Eating well-known local food gives	0.606			
prestige.		<u> </u>		
Taste Value (TV)		<u> </u>		
TV1.Local food provides a variety	0.573			
ingredient.				
TV2. Local food provides good quality	0.627			
ingredients	0.650	<u> </u>		
TV3.Local food provides appealing flavors.	0.653	<u> </u>		
TV4.Local food is tasty.	0.579			
TV5.Local food provides a high standard of	0.629			
quality.				
Destination Attractiveness (DA)	0.077			
DA1. The destination has high	0.877			
attractiveness.	0.052	_ 0.762	0.006	0.045
DA2. The expectations of the destination	0.853	0.763	0.906	0.845
have been met.	0.001	<u> </u>		
DA3. Appealed by the destination	0.891			
Travel Intention (TI)	0.007			
TI1. After the pandemic of Covid-19 is	0.937			
over, I may revisit the destination for				
culinary tourism.				
TI2. After the pandemic of Covid-19 is	0.940	0.879	0.956	0.931
over, I plan to revisit the destination for		-	-	
culinary tourism.	0.025	_		
TI3.I wish to revisit the destination for	0.935			
culinary tourism.	0.755			

From Table 1, it can be observed that feeling excited when eating out enjoying the local food in a particular destination is a leading indicator of local food consumption value (factor loading=0.807). Interaction with fellow travellers has improved (factor loading=0.714) and curiosity about the uniqueness of local food (factor loading=0.704) also contributed highly to the establishment of perception of local food values. This could be due to the fact that when people go on vacation, they prefer to plan a trip and make it an expected activity, resulting in feelings of pleasure and excitement. Especially if the trip is taken with fun-loving family and friends. In addition, it is interesting to find out that respondents' perceptions of the value for money of local food consumed is the lowest, indicating that the price of food is not an essential factor for visitors when visiting a destination to enjoy food. It could happen since food prices in culinary hotspots such as Yogyakarta, Solo, and Semarang are regarded acceptable and affordable to food tourists, therefore price is not an issue when consuming local food.

Table 2 shows the moderate discriminant validity assessment (i.e., Fornel-Larcker criterion), which substantiated the result of the HTMT criterion. All the values of AVE were used to assess the discriminant validity of all constructs by comparing AVE scores with the squared correlations (R<sup>2</sup>) between constructs (Fornell & Larcker, 1981). The results indicated that all the AVE for the three constructs were greater than the variance explained between constructs and Heterotrait and Monotrait (HTMT) ratio do not violate the threshold value of 0.85 (Hair et al, 2017), ensuring a satisfactory level of discriminant validity. A consecutive HTMT test through bootstrapping routine also substantiated discriminant validity.

**Table 2.** Discriminant Validity

	Local Food Consumption Value	Destination Attractiveness	Visit Intention
Fornell-Larcker Criterion			
Local Food Consumption Value	0,766		
Destination Attractiveness	0,742	0,874	
Visit Intention	0,705	0,698	0,937
Heterotrait-Monotrait Ratio			
Local Food Consumption Value			
Destination Attractiveness	0,821		
Visit Intention	0,733	0,782	

#### Structural Fit

The proposed structural model was tested to examine the causal relationship between constructs and to test the hypotheses. Prior to this, a multicollinearity assessment through Variance Inflation Factor (VIF) criterion was ensured and the results showed no multicollinearity issues (VIF < 5) (Hair et al., 2017). In verifying the structural relationships among variables (bootstrap routine, 5000 resampling, two-tailed), we first assessed both the model's predictive accuracy and relevance. Table 3 showed that the effect of Consumption Value on Destination Attractiveness and the combined effects of Consumption Value and Destination Attractiveness on Travel Intention were moderate. In addition, all the predictors for destination attractiveness and travel intention were deemed to be relevant given above zero Q Square value.

**Table 3**. Model's Predictive Accuracy and Relevance

	R Square (R²)	Q Square (Q <sup>2</sup> )
Destination Attractiveness (DA)	0.550	0.415
Travel Intention (TI)	0.565	0.491

The significance of the path coefficient was estimated for hypothesis testing. Table 4 shows that all structural path estimates were significant, and all hypotheses were statistically accepted at p<0.01.

Table 4. Path Coefficients Among Constructs

	Path Coefficients	t Values	p Values	Decision
Consumption Value ->	0.742	29.104***	0.000	Supported
Destination Attractiveness				
Consumption Value -> Travel	0.416	7.957***	0.000	Supported
Intention				
Destination Attractiveness ->	0.390	7.240***	0.000	Supported
Travel Intention				

<sup>\*\*\*</sup>p < .01

Hypothesis 1 was tested by examining the path coefficient between "local food consumption value" and "destination attractiveness" (t=29.104, p<0.01). The results shows that there is a significant effect of local food consumption value on destination attractiveness, supporting H1. Tourists who perceived high value when eating local food in a destination were likely to create the attractiveness of the destination. In other words, the attractiveness of a destination will also be determined by its local food. This finding is consistent with previous studies (Guan & Jones, 2014; Karim & Chi, 2010; Okumus et al. 2013; Harrington, Ottenbache, & Löwenhagen, 2015) which stated that local food has the potential to increase the attractiveness of a destination that is visited. Culinary entrepreneurs can exploit the uniqueness of their local food to make a destination become attractive particularly for tourists who are food enthusiasts and like to try new things. Tourists do not merely spend their time eating when they visit a destination, they also visit other destinations, and the positive perception of the local food consumed makes this destination more appealing to visit.

In addition, Hypothesis 2 was tested by examining the path coefficient between "destination attractiveness" and "visit intention" (t=7.420, p<0.001). The results show that destination attractiveness has a positive and significant effect on tourists' visit intention, supporting H2. The more attractive the destination, the more intention of

tourists to visit the destination. This result is the same as our expectation because a number of previous studies show that if a destination is attractive and memorable for tourists, it will generate more intention of tourist to visit the destination (Guan & Jones, 2014; Horng & Tsai, 2010; Alderighi et al, 2016; Okumus et al, 2013). The findings of this study have confirmed previous studies regarding the significant relationship between destination attractiveness and revisit intention. Tourists are more likely to revisit to a destination that is memorable, appealing, and offers an unforgettable experience.

Finally, hypothesis 3 was tested by examining the path coefficient between "local food consumption value" and "visit intention" (t=7.957, p<0.001). The results reveal that tourists who perceived high values of local food have a positive attitude toward the destination and most likely to visit the destination in the future, thereby supporting H3. The effect of local food consumptions on revisit intention has been revealed in other studies (Harrington, Ottenbache, & Löwenhagen, 2015; Alderighi et al, 2016). High appreciation of local food consumed by domestic tourists has a positive and direct influence on the intention to visit without destination attractiveness as a mediating variable. It demonstrates that if a destination is unique in its local food, it will directly have an impact on the interest in visiting (Alderighi et al, 2016). This study reveals that emphasizing on the attractiveness of a destination and the uniqueness of local food can increase the attraction of a destination and tourists' desire to revisit.

#### Conclusions

This study investigates the contribution of tourists' local food consumption value on destination attractiveness and intention to visit the destination for food tourism. The study adopted measurement scale from previous studies (Choe & Kim, 2018; Guan & Jones, 2014; and Horng et al, 2012) to examine the relationship among those three constructs simultaneosly on food tourism in three culinary destinations in Indonesia. The

findings show that consumption of local food has positive and direct effects on the attractiveness of the destination and their intention to visit. The attractiveness of the destinations positively and significantly affect tourists' intention to visit the destination. The attractiveness of a destination and the intention to revisit to a culinary destination can be shaped by building a positive view on the local food consumption value.

This study should benefit local food business providers to be more creative and aggresive to promote and develop their foods particularly to domestic tourists as their main target. Indonesian Government needs to support and encourage local restaurants or food providers to design menus that are fascinating and are accepted on the palate of Indonesians to attract Indonesian tourists to visit these culinary destinations. Furthermore, destination marketers need to take advantage of these tourists' gastronomic opportunities in order to entice them to visit other tourist destinations, which in turn can increase tourist visit to the area.

This paper is an initial attempt to examine local food consumption and its relationship to destination attractiveness and tourists' intentions to visit Yogyakarta, Solo, and Semarang. Additional research should be conducted to employ more diverse regions which are also culinary tourism destinations for Indonesian people, such as Bali and Makassar. The current study only identified the local tourists' perspectives as the study sample most of whom are young people with an age of 17-25 years, which may not be generalized to all ages and may not provide a complete picture of the contribution of local food consumption to destination image and attractiveness. Future study is suggested to carry out an investigation from foreign tourists' perspectives towards local food experiences when visiting Indonesia. Moreover, adding more dimensions such as tourist satisfaction in the research model might provide a more comprehensive picture.

#### Acknowledgement

The authors would like to thank Institute for Research and Community Service of Petra Christian University for financial support.

#### References

- Alderighi, M., Bianchi, C. & Lorenzini, E. (2016). The impact of local food specialities on the decision to (re)visit a tourist destination: Market-expanding or business-stealing? *Tourism Management* 57, 323-333. doi:10.1016/j.tourman.2016.06.016
- Anderson, J., & Gerbing, D. (1988). Structural equation modeling in practice: A review and recommended two-step approach. *Psychological Bulletin*, 103 (3), 411–423.
- Almeida, A., & Garrod, B. (2017). Experiences with local food in a mature tourist destination: The importance of consumers' motivations. *Journal of Gastronomy and Tourism*, 2(3), 173–187. doi:10.3727/216929717X14870140201116
- Bardhi, F., Ostberg, J. & Bengtsson, A. (2010). Negotiating cultural boundaries: food, travel and consumer identities. *Consumption markets & culture*, 13 (2), 133–157. doi: 10.1080/10253860903562148
- Björk, P., & Kauppinen-Räisänen, H. (2016). Local food: a source for destination attraction. *International Journal of Contemporary Hospitality Management*, 28 (1), 177-194. doi:10.1108/IJCHM-05-2014-0214
- Brokaj, M. (2014). The impact of the gastronomic offer in choosing tourism destination.

  \*\*Academic Journal of Interdisciplinary Studies\*, 3(2), 249-258. doi: 10.5901/ajis.2014.v3n2p249
- Chang, R.C.Y., Kivela, J. & Mak, A.H.N. (2010). Food preferences of Chinese tourists.

  Annals Tourism Research, 37 (4), 989–1011. doi: 10.1016/j.annals.2010.03.007

- Choe, J.J., & Kim, S.S. (2019). Development and validation of a multidimensional tourist's local food consumption value (TLFCV) scale. *International Journal of Hospitality Management*, 77, 245-259. doi: 10.1016/j.ijhm.2018.07.004
- Dagevos, H., & van Ophem, J. (2013). Food consumption value: developing a consumer centred concept of value in the field of food. *British Food Journal*, 115 (10), 1473–1486. doi: 10.1108/BFJ-06-2011-0166
- Fornell, C., & Larcker, D. F. (1981). Evaluating structural equation models with unobservable variables and measurement error. *Journal of Marketing Research*, 18(1), 39–50. doi: 10.1177/002224378101800104
- Gaztelumendi, I. (2012). Global Trends in Food Tourism pp 10-15 in Global Report on Food Tourism. WTO World Tourism Organization, Madrid. Retrieved July 1, 2021, from <a href="https://webunwto.s3.eu-west-1.amazonaws.com/s3fs-public/2019-09/food\_tourism\_ok.pdf">https://webunwto.s3.eu-west-1.amazonaws.com/s3fs-public/2019-09/food\_tourism\_ok.pdf</a>
- Geisser, S. (1975). The predictive sample reuse method with applications. *Journal of the American Statistical Association*, 70(350), 320–328
- Giampiccoli, A., & Kalis, J. H. (2012). Tourism, food, and culture: Community-based tourism, local food, and community development in Mpondoland. *Culture, Agriculture, Food and Environment*, 34(2), 101–123. doi: 10.1111/j.2153-9561.2012.01071.x
- Gilmore, J. (2015). The Rise of food tourism. Retrieved May 2021 from. . https://ontarioculinary.com/the-rise-of-food-tourism-trend-report.
- Goolaup, S., & Mossberg, L. (2017). Exploring the concept of extraordinary related to food tourists' nature-based experience. *Scandinavian Journal of Hospitality and Tourism*, 17(1), 27–43. doi:10.1080/15022250.2016.1218150

- Guan, J., & Jones, D.L. (2014). The Contribution of local cuisine to destination attractiveness: An analysis involving Chinese tourists' heterogeneous preferences.

  \*\*Asia Pacific Journal of Tourism Research\*, 20(4), 416-434. doi: 10.1080/10941665.2014.889727
- Hair, J. F., Jr., Hult, G. T. M., Ringle, C., & Sarstedt, M. (2017). A primer on partial least squares structural equation modeling (PLS-SEM) (2nd ed.). Thousand Oaks, CA: Sage Publications.
- Harrington, R. J., Ottenbacher, M., & Löwenhagen, N. (2015). Are culinary and hospitality service attributes key predictors of returning visits for culinary tourism locations? *Journal of Gastronomy and Tourism*, 1(1), 45–55. doi: 10.3727/216929715X14298190828877
- Horng, J. S., & Tsai, C. T. S. (2010). Government websites for promoting East Asian
   culinary tourism: A cross-national analysis. *Tourism Management*, 31(1), 74–85.
   Doi: 10.1016/j.tourman.2009.01.009
- Karim, S. A., & Chi, C. G.-Q. (2010). Culinary tourism as a destination attraction: an empirical examination of destinations' food image. *Journal of Hospitality Marketing and Management*. 19(6), 531-555. doi: 10.1080/19368623.2010.493064
- Kim, Y.G., & Eves, A. (2012). Construction and validation of a scale to measure tourist motivation to consume local food. *Tourism management*, 33 (6), 1458–1467. doi: 10.1016/j.tourman.2012.01.015
- Kim, J.J. & Lee, A.J. (2017). A study on the effect of consumption value with planned behavior theory on purchase intention of the consumers of the Michelin-starred restaurant in Seoul. *Food service industry journal*, 13 (3), 171–190.

- Kim, S., Choe, J., & Lee, S. (2018). How are food value video clips effective in promoting food tourism? Generation Y versus non–Generation Y. *Journal of Travel & Tourism Marketing*, 35 (3), 377–393. doi: 10.1080/10548408.2017.1320262
- Kim, E., Tang, L.R., & Bosselman, R. (2018). Measuring customer perceptions of restaurant innovativeness: Developing and validating a scale. *International Journal of Hospitality Management*, 74, 85–98. doi: 10.1016/j.ijhm.2018.02.018
- Mak, A.H.N., Lumbers, M., Eves, A., & Chang, R.C.Y. (2012). Factors influencing tourist food consumption. *International Journal of Hospitality Management*, 31 (3), 928–936. doi: 10.1016/j.ijhm.2011.10.012
- Mitchell, R. & Hall, M. C. (2003). Consuming tourist: Food tourism consumer behaviour.
  In M. C. Hall, L. Sharples, R. Mitchell, N. Macionis & B. Cambourne (Eds.),
  Food tourism around the world: Development, management and markets. Oxford and Burlington: Butterworth-Heinemann, 60-80
- Okumus, F., Kock, G., Scantbury, M., & Okumus, B. (2013). Using local cuisines when promoting small Caribbean Island destinations. *Journal of Travel and Tourism Marketing*, 30(4), 410-429. doi: 10.1080/10548408.2013.784161
- Okumus, B., Okumus, F., & McKercher, B. (2007). Incorporating local and international cuisines in the marketing of tourism destinations: The cases of Hong Kong and Turkey. *Tourism Management*, 28 (1), 253–261. doi: 10.1016/j.tourman.2005.12.020
- Pearce, P. (2005). *Tourist behaviour: Themes and conceptual schemes*. Clevedon: Channel View Publications.
- Quan, S., Wang, N., 2004. Toward a structural model of the tourist experience: an illustration from food experiences in tourism. *Tourism Management*, 25 (3), 297–305. doi: 10.1016/S0261-5177(03)00130-4

- Remmington, M., & Yuksel, A. (1998). Tourist satisfaction and food service experience:

  Results of an empirical investigation. *Anatolia*, 9(1), 37–57.

  doi:10.1080/13032917.1998.9686958
- Richards (2012). Food and the tourism experience pp. 20-21 in Global Report in Food

  Tourism. WTO World Tourism Organization, Madrid. Retrieved July 1, 2021,

  from <a href="https://webunwto.s3.eu-west-1.amazonaws.com/s3fs-public/2019-09/food\_tourism\_ok.pdf">https://webunwto.s3.eu-west-1.amazonaws.com/s3fs-public/2019-09/food\_tourism\_ok.pdf</a>
- Ryan, C. (1997). The tourist experience: The new introduction. London: Cassell.
- Sheth, J.N., Newman, B.I., & Gross, B.L. (1991). *Consumption values and market choices: Theory and Applications*. Cincinnati, South-Western Pub.
- Stone, M. (1974). Cross-validatory choice and assessment of statistical predictions. *Journal of the Royal Statistical Society*, 36(2), 111–147
- Williams, L.T., Germov, J., Fuller, S. & Freij, M. (2015). A taste of ethical consumption at a slow food festival. *Appetite*, 91, 321–328. doi: 10.1016/j.appet.2015.04.066

# 2. Bukti konfirmasi review dan hasil review pertama

(10 Desember 2021)



Sienny Thio <sienny@petra.ac.id>

## 215535855 (Journal of Culinary Science & Technology) A revise decision has been made on your submission

Journal of Culinary Science & Technology <onbehalfof@manuscriptcentral.com>

Fri, Dec 10, 2021 at 10:35 PM

Reply-To: iahmad@fiu.edu To: sienny@petra.ac.id

10-Dec-2021

Dear Dr Sienny Thio:

Your manuscript entitled "The Contribution of Local Food Consumption Values to Destination Attractiveness and Revisit Intention", which you submitted to Journal of Culinary Science & Technology, has been reviewed. The reviewer comments are included at the bottom of this letter.

The reviewer(s) would like to see some revisions made to your manuscript before publication. Therefore, I invite you to respond to the reviewer(s)' comments and revise your manuscript.

When you revise your manuscript please highlight the changes you make in the manuscript by using the track changes mode in MS Word or by using bold or colored text.

To submit a revision, go to https://rp.tandfonline.com/submission/flow?submissionId=215535855&step=1. If you decide to revise the work, please submit a list of changes or a rebuttal against each point which is being raised when you submit the revised manuscript.

If you have any questions or technical issues, please contact the journal's editorial office at WCSC-peerreview@journals.tandf.co.uk.

Because we are trying to facilitate timely publication of manuscripts submitted to Journal of Culinary Science & Technology, your revised manuscript should be uploaded by 08-Feb-2022. If it is not possible for you to submit your revision by this date, we may have to consider your paper as a new submission.

Once again, thank you for submitting your manuscript to Journal of Culinary Science & Technology and I look forward to receiving your revision.

Sincerely,
Dr Ahmad
Editor in Chief, Journal of Culinary Science & Technology
iahmad@fiu.edu

Comments from the Editors and Reviewers:

Reviewer: 1

Comments to the Author

Introduction

The authors have a done a fairly good job setting up the overall study. However, one piece that I find lacking is the justification for using local (and I would argue, they should change this to 'domestic') tourists as a sample. You have no discussion of their economic impact on the region. How important are those tourists to the economy of the Central Java region? The authors need to strengthen this argument. WHY is this important??

I would like to see the term changed throughout from 'local' to 'domestic'. Local has a connotation that the people are from the region from where the sample is being collected. However, it is my understanding that the sample is from Indonesia, but NOT Jogjakarta, Solo, or Semarang. This would make them NOT local, but rather domestic.

The authors continually use the phrase 'local food consumption values' and/or something very similar throughout the manuscript. This is very misleading as what you are actually measuring is the consumer's 'perceived consumption value' or 'perceived value of consumption'. The way it is written throughout makes it sound like you are measuring the values held by the locals about their food. This is not the case. You are actually measuring the perceived value experienced by the domestic consumer. This should be corrected throughout.

This is a sentence fragment. "By connecting the domestic tourist perspective on local food and indicating how the

destination becomes desirable to visit, therefore this study intends to investigate how local food consumption values affect destination attractiveness and revisit intention simultaneously."

"The government in this case plays a significant role in actively assist the growth of a destination through the appeal of its local food." This may be true, but it seems like this is the only place where government is mentioned? I recommend either adding more, or deleting.

#### Literature Review

"Tourists are interested in visiting a tourist destination because they want to try local authentic food at the destination (Karim & Chi, 2010; Brokaj, 2014)." This makes it sound like this is the only reason... there are many others. Please revise, and be careful with these kind of statements.

When you introduce 'consumption value' you need to go into more detail about the original construct. You don't really explain the original at all, you just jump into the modified version for food. I also recommend separating each of the dimensions of 'consumption value' into its own paragraph.

How are you defining 'destination attractiveness' it is very unclear in the lit review. You need more here...this seems very nebulous.

I would like to see a more robust discussion of revisit intention. What are some of the other major drivers of revisit intention. Start with an overview and then delve more deeply into how it relates to attractiveness.

#### Methodology

For each scale, please provide if you adopted it directly or adapted it by making changes. If you made changes, provide examples of how the wording was changed. You also provide a sample question for each scale with the exact framing and wording.

I am not clear at all on how your data was collected. Did you go there in person? How did you approach and gather the sample? Where was the data collection done? Was it all done online? What is a 'destination survey'? Did you mean 'survey destination?

What was the justification for allowing the participants to have consumed the local cuisine so long ago?? 2 years is a VERY long time between when they had the experience to you asking about it. For me that calls into question the validity of their responses and recollection of the consumption event.

You did not discuss how COVID-19 impacted data collection, the sample, or the results.

Since you are using a reflective variable, you should be using PLS Consistent as it is more conservative. This reduces the chance of showing significant relationship when there is none.

In addition, all the Factor loadings should be above .70 to be included. If it is less than .7 the item should be dropped. Why were these not removed?

#### Conclusions

This is very weak. I would like to see a much more robust discussion here about how this contributes to the body of knowledge (theoretical contribution) as well as to industry practitioners (practical implications). While you have some of this, it is very lack luster and predictable. If you re going to talk about the government, again, you need to justify WHY? Why would they care? Why would the government be the ones to implement these ideas?

Other than the above, my biggest issue here is... So what? Why should anyone care? I need you to find something exciting here that stands out! You need to sell the research. Everything here just seems predictable and what one would expect just from thinking about the relationships between the constructs.

# 3. Bukti konfirmasi submit revisi pertama, respon kepada reviewer, dan artikel yang diresubmit

(14 April 2022)



Sienny Thio <sienny@petra.ac.id>

#### 215535855.R1 (Journal of Culinary Science & Technology) A revise decision has been made on your submission

Journal of Culinary Science & Technology <onbehalfof@manuscriptcentral.com>

Thu, Mar 17, 2022 at 1:40 AM

Reply-To: iahmad@fiu.edu To: sienny@petra.ac.id

16-Mar-2022

Dear Dr Sienny Thio:

Your manuscript entitled "The Contribution of Perceived Food Consumption Value on Destination Attractiveness and Revisit Intention", which you submitted to Journal of Culinary Science & Technology, has been reviewed. The reviewer comments are included at the bottom of this letter.

The reviews are in general favourable and suggest that, subject to minor revisions, your paper could be suitable for publication. Please consider these suggestions, and I look forward to receiving your revision.

When you revise your manuscript please highlight the changes you make in the manuscript by using the track changes mode in MS Word or by using bold or colored text.

To submit a revision, go to https://rp.tandfonline.com/submission/flow?submissionId=215535855.R1&step=1. If you decide to revise the work, please submit a list of changes or a rebuttal against each point which is being raised when you submit the revised manuscript.

If you have any questions or technical issues, please contact the journal's editorial office at WCSCpeerreview@journals.tandf.co.uk.

Because we are trying to facilitate timely publication of manuscripts submitted to Journal of Culinary Science & Technology, your revised manuscript should be uploaded by 15-Apr-2022. If it is not possible for you to submit your revision by this date, we may have to consider your paper as a new submission.

Once again, thank you for submitting your manuscript to Journal of Culinary Science & Technology and I look forward to receiving your revision.

Sincerely, Dr Ahmad Editor in Chief, Journal of Culinary Science & Technology iahmad@fiu.edu

Comments from the Editors and Reviewers:

Reviewer: 1

Comments to the Author Introduction Good!

Literature Review Good!

Methodology

This still needs to be addressed:

- 10. For each scale, please provide if you adopted it directly or adapted it by making changes. If you made changes, provide examples of how the wording was changed. You also provide a sample question for each scale with the exact framing and wording.
- 11. I'm still not clear on how you found your participants. Did you approach them in person? Were they emailed? How did you find them? Did you really use purposive sampling??

The whole point of a methods section is that another researcher could replicate exactly what you did. That is not possible from what you have provided. Please provide a much more detailed discussion of your data collection procedures.

#### Conclusions

15. p. 19 In16-17. Make a new paragraph that starts with 'The findings show...' What you should put here is what you consider to be the most impactful or important finding from your study, not a confirmation of pervious studies. This is great place to demonstrate the WHY anyone should care. When you completed your analysis, what was the finding you were most excited about? What piece of this research is the most impactful for academics and practitioners? Once you figure that part out, I recommend you add that to the abstract as well.

I thank the authors for their work on the manuscript. There are still a few points left to be addressed. I look forward to reviewing the next draft.



Sienny Thio <sienny@petra.ac.id>

#### Revised submission received for Journal of Culinary Science & Technology (Submission ID: 215535855.R2)

1 message

WCSC-peerreview@journals.tandf.co.uk < WCSC-peerreview@journals.tandf.co.uk> To: sienny@petra.ac.id

Thu, Apr 14, 2022 at 10:15 PM



Dear Sienny Thio,

Thank you for submitting your revised manuscript.

Submission ID 215535855

The Contribution of Perceived Food Consumption Value on Manuscript Title

**Destination Attractiveness and Revisit Intention** 

**Journal of Culinary Science & Technology** Journal

You can check the progress of your submission, and make any requested revisions, on the Author Portal.

Thank you for submitting your work to our journal.

If you have any queries, please get in touch with WCSC-peerreview@journals.tandf.co.uk.

Kind Regards.

Journal of Culinary Science & Technology Editorial Office

Taylor & Francis is a trading name of Informa UK Limited, registered in England under no. 1072954. Registered office: 5 Howick Place, London, SW1P 1W.



Sienny Thio <sienny@petra.ac.id>

### Journal of Culinary Science & Technology - Decision on Manuscript ID WCSC-08-2021-0105.R2

Journal of Culinary Science & Technology <onbehalfof@manuscriptcentral.com>

Wed, May 4, 2022 at 12:30 AM

Reply-To: iahmad@fiu.edu To: sienny@petra.ac.id

03-May-2022

Dear Dr Thio:

Ref: The Contribution of Perceived Food Consumption Value on Destination Attractiveness and Revisit Intention

Our reviewers have now considered your paper and have recommended publication in Journal of Culinary Science & Technology. We are pleased to accept your paper in its current form which will now be forwarded to the publisher for copy editing and typesetting. The reviewer comments are included at the bottom of this letter.

You will receive proofs for checking, and instructions for transfer of copyright in due course.

The publisher also requests that proofs are checked through the publisher's tracking system and returned within 48 hours of receipt.

Thank you for your contribution to Journal of Culinary Science & Technology and we look forward to receiving further submissions from you.

Sincerely,
Dr Ahmad
Editor in Chief, Journal of Culinary Science & Technology
iahmad@fiu.edu

Reviewer(s)' Comments to Author:

Reviewer: 1

Comments to the Author accept

Comments from the Editors and Reviewers:

Comments to the Author

#### Introduction

- 1. The authors have a done a fairly good job setting up the overall study. However, one piece that I find lacking is the justification for using local (and I would argue, they should change this to 'domestic') tourists as a sample. You have no discussion of their economic impact on the region. How important are those tourists to the economy of the Central Java region? The authors need to strengthen this argument. WHY is this important??
- --> added in the Introduction section
- 2. I would like to see the term changed throughout from 'local' to 'domestic'. Local has a connotation that the people are from the region from where the sample is being collected. However, it is my understanding that the sample is from Indonesia, but NOT Jogjakarta, Solo, or Semarang. This would make them NOT local, but rather domestic. --> Changed already. in some parts, term "local" is still used which refer to food provided/offered by local destination.
- 3. The authors continually use the phrase 'local food consumption values' and/or something very similar throughout the manuscript. This is very misleading as what you are actually measuring is the consumer's 'perceived consumption value' or 'perceived value of consumption'. The way it is written throughout makes it sound like you are measuring the values held by the locals about their food. This is not the case. You are actually measuring the perceived value experienced by the domestic consumer. This should be corrected throughout.
- --> Changed already
- 4. This is a sentence fragment. "By connecting the domestic tourist perspective on local food and indicating how the destination becomes desirable to visit,......therefore this study intends to investigate how local food consumption values affect destination attractiveness and revisit intention simultaneously."
- --> modified already, becomes: Understanding the domestic tourist perspective on local food and finding out how the destination becomes desirable to visit are essential to strategically develop and promote inbound culinary tourism. As such, this study intends to investigate how the perceived value experienced by domestic tourists affect destination attractiveness and revisit intention simultaneously --> page 2
- 5. "The government in this case plays a significant role in actively assist the growth of a destination through the appeal of its local food." This may be true, but it seems like this is the only place where government is mentioned? I recommend either adding more, or deleting.
- --> we preferred to be deleted

#### **Literature Review**

- 6. "Tourists are interested in visiting a tourist destination because they want to try local authentic food at the destination (Karim & Chi, 2010; Brokaj, 2014)." This makes it sound like this is the only reason... there are many others. Please revise, and be careful with these kind of statements.
- --> revised already
- 7. When you introduce 'consumption value' you need to go into more detail about the original construct. You don't really explain the original at all, you just jump into the modified version for food. I also recommend separating each of the dimensions of 'consumption value' into its own paragraph.
- --> We added the original contruct of 'consumption value" and separated each of the dimensions into its own paragraph
- 8. How are you defining 'destination attractiveness' it is very unclear in the lit review. You need more here...this seems very nebulous.
- --> We added some explanations related to destination attractiveness
- 9. I would like to see a more robust discussion of revisit intention. What are some of the other major drivers of revisit intention. Start with an overview and then delve more deeply into how it relates to attractiveness.
- --> We added more explanation about revisit intention

#### **Methodology**

- 10. For each scale, please provide if you adopted it directly or adapted it by making changes. If you made changes, provide examples of how the wording was changed. You also provide a sample question for each scale with the exact framing and wording. --> it should be adapted NOT adopted, because there were some changes made according to content and face validity result, --- the information was added in the methodology, second paragraph
- 11. I am not clear at all on how your data was collected. Did you go there in person? How did you approach and gather the sample? Where was the data collection done? Was it all done online? What is a 'destination survey'? Did you mean 'survey destination?
- --> The data collection was all done by online survey therefore the term "destination survey" has been changed in the methodology, third paragraph
- 12. What was the justification for allowing the participants to have consumed the local cuisine so long ago?? 2 years is a VERY long time between when they had the

experience to you asking about it. For me that calls into question the validity of their responses and recollection of the consumption event.

You did not discuss how COVID-19 impacted data collection, the sample, or the results --> Covid-19 pandemic is the major barrier in data collection since number of domestic tourists was decreasing significantly in 2020. added the justification in the data collection and also added it as the limitation of this study.

13. Since you are using a reflective variable, you should be using PLS Consistent as it is more conservative. This reduces the chance of showing significant relationship when there is none.

In addition, all the Factor loadings should be above .70 to be included. If it is less than .7 the item should be dropped. Why were these not removed?

--> According to Hair et al (2017, p.128), researcher should carefully eliminate indicators. Generally, indicators with outer loading 0.40 and 0.70 should be considered for removal from the scale ONLY when it leads to increase in the composite reliability and content validity. In this study the composite reliability and content validity was met the requirement as mentioned in "measurement fit" section, thus we didn't removed the items.

#### **Conclusions**

- 14. This is very weak. I would like to see a much more robust discussion here about how this contributes to the body of knowledge (theoretical contribution) as well as to industry practitioners (practical implications). While you have some of this, it is very lack luster and predictable. If you re going to talk about the government, again, you need to justify WHY? Why would they care? Why would the government be the ones to implement these ideas?
- --> we added some more discussion in conclusion
- 15. Other than the above, my biggest issue here is... So what? Why should anyone care? I need you to find something exciting here that stands out! You need to sell the research. Everything here just seems predictable and what one would expect just from thinking about the relationships between the constructs.
- --> we added some more discussion in conclusion

# The Contribution of Perceived Food Consumption Value on Destination Attractiveness and Revisit Intention

Sienny Thio<sup>a</sup>\*, R. Jokom<sup>b</sup> and D. C. Widjaja<sup>c</sup>

a,b,c Hotel Management Program, Petra Christian University, Surabaya, Indonesia b

\*sienny@petra.ac.id, regina@petra.ac.id, and dwidjaja@petra.ac.id

# The Contribution of Perceived Food Consumption Value Local Food Consumption Values on Destination Attractiveness and Revisit Intention

This study aims to examine the impact of perceived food consumption values local food consumption values on the attractiveness of tourist destinations and revisit intentions of domestic tourists visiting a culinary destination in Indonesia. The survey data was collected from 462 Indonesian visitors who visited three gastronomic regions of Central Java (Jogjakarta, Solo, and Semarang). Partial Least-Squares structural equation modeling (PLS-SEM) was performed to examine the relationship amongst the constructs. The results indicate that local

food consumption values consumer's perceived consumption value has a significant effect on destination attractiveness and revisit intention. Moreover, the attractiveness of tourism destination has a direct and significant influence on revisit intention. This study suggests the need of destination operators to create appropriate marketing strategies to promote food tourism to attract more visitors to a destination.

Keywords: local food; consumption value; destination attractiveness; revisit intention

## Introduction

One of the attractions for tourists while visiting a tourist site is its local food. During their stay, the majority will dine out (Guan & Jones, 2014). Local cuisine in a tourist destination might inspire the creation of new and exciting activities (Björk & Kauppinen-Räisänen, 2016). It can be observed in the enthusiasm and the eagerness of tourists in general to explore the local cuisine of one of the tourist destinations they visit, because the food can be one part of the unforgettable moments of the trip and enhance the whole experience (Guan & Jones, 2014). Consuming local food, on the other hand, results in a distinct and enjoyable experience (Quan & Wang, 2004). Tourists are becoming increasingly interested in taking special journeys to experience the native cuisine of a tourist site (Mitchell & Hall, 2003).

Local food has become an important component that shapes the overall tourist experience of a tourist destination (Almeida & Garrod, 2017). Moreover, tourist perceptions will influence their perceptions of the destinations visited (Björk & Kauppinen-Räisänen, 2016). The better the tourist perception of local food from a destination, the better the perception of the destination as a whole. Tourists are more likely to visit a tourist destination that offers a diverse range of activities, such as sight-seeing, tasting local food, shopping, and playing (Pearce, 2005). Tourists who are willing

to know about or familiar with local food may find a tourist destination more appealing to visit because of the attractiveness of its local food (Björk & Kauppinen-Räisänen, 2016). Identifying the value of local food from a tourist perspective and observing the impact of local food on tourists' views of a destination are critical for destination tourism development and marketing (Guan & Jones, 2014).

Despite the fact that many studies have been conducted to determine how local food consumption becomes the attraction of a destination, there are still few that analyze the contribution of domestic tourists' perception of consumption value local food consumption values on the attractiveness of destinations and revisit intentions specifically in culinary tourism destinations within that country. By connecting the domestic tourist perspective on local food and indicating how the destination becomes desirable to visit, Understanding the domestic tourist perspective on local food and finding out how the destination becomes desirable to visit are essential to strategically develop and promote inbound culinary tourism. As such, Therefore this study intends to investigate how the perceived value experienced by domestic tourists local food consumption values affect destination attractiveness and revisit intention simultaneously. The results of this study contribute to the existing knowledge by investigating the effect of food consumption on the attractiveness of a destination which ultimately has an impact on tourists' eagerness to visit the destination particularly for domestic tourists. By investigating the relationships, will allow destination operators or stakeholders to improve their gastronomic tourism to attract more tourists to visit the city. The government in this case plays a significant role in actively assist the growth of a destination through the appeal of its local food

Indonesia is a country in South East Asia with its rich culture and traditional ethnic food which has been one of the attractive tourist destinations. There are 1,340 different

ethnics in Indonesia, 652 spoken local languages and more than 5,300 kinds of ethnic food ("Suku bangsa", 2017; Widiyanto, 2018; Andriani, 2013) The tourism in Indonesia has a significant role in the national Gross Domestic Product (GDP). It has contributed about 5.5 percent of the total national gross domestic product (Susanto, 2020). Meanwhile, Central Java Province as one of the most productive regions in Indonesia indicates that tourism has become one of the most prospective contributors on Central Java regional GDP. Tourism in Central Java, especially the domestic tourists, has contributed roughly 3.4 percent of the regional GDP and it is expected to contribute up to 7 percent in 2023 (Hafiyyan, 2019). Among the many tourist destinations in Central Java, Jogjakarta, Solo and Semarang are the most prospective ones to attract inbound touristst. As such, the researchers decided to use those three cities as the sample of this study.

# Literature review

# Local Food Consumption Value

The theoretical framework of consumption value was first developed by Shet, et al. (1991) which was then widely developed in various contexts including in the field of hospitality and tourism to examine consumer preferences in buying particular products. Shet, et al. (1991) proposed multiple dimensions of consumption value, namely functional, social, emotional, epistemic, and conditional value. Choe and Kim (2019) postulated that consumption value in the context of manufactured and non-manufactured product are different due to the characteristics of the industry.

Local food is one of the major attractions of a tourist destination for travelers. Authentic and delicious food are considered as a driving force for tourists to visit a destination that will create an overall impression of a holiday destination (Karim & Chi, 2010; Brokaj, 2014). As such, the linking between food and tourism are deemed to be

essential. The consumption of local food is important to build the whole tourist experience (Kandampully et al., 2018). Tourists are interested in visiting a tourist destination because they want to try local authentic food at the destination (Karim & Chi, 2010; Brokaj, 2014). In other words, food can serve as a motivator for people taking the trip (Quan & Wang, 2004) and might become one of the exciting activities for tourists on vacation (Ryan, 1997). The real taste of local food enjoyed by the tourists can be classified as cultural tourism attraction that enhances the overall experience of the trip (Giampiccoli & Kalis, 2012) and plays a major role in distinguishing tourist destinations to visit (Okumus, Okumus & Mckercher, 2007). Therefore, it is unsurprising that an increasing number of people are traveling just to enjoy food. Several studies have been undertaken to measure food consumption value of tourists and to investigate factors that influence consumption of local food in a destination (Choe & Kim, 2019; Kim & Eves 2012; Kim & Lee, 2017; Kim et al., 2018; Mak et al., 2012). The food consumption value tends to have many different elements compared to the other products or services (Dagevos & van Ophem, 2013).

In-depth measurements were conducted by Choe & Kim (2019) to identify the consumption value of local food to determine tourists' behavior and experiences when consuming local food in a destination. They tested the theory of consumption value to examine whether it can be applied in a food tourism destination and then develop a multidimensional value scale to measure food consumption value perceived by foreign tourists when visiting a holiday destination. The first is the *functional utilitarian value* associated with the food selection (Kim, Tang, & Bosselman, 2018; Kim, Choe, & Lee, 2018) in which tourists evaluate it from three aspects of functional value when enjoying the local food, namely taste/quality value, price value, and health value (Kim & Eves,

2012). Moreover, Kim & Eves (2012) stated that the functional aspects provided by the local food itself become the basic element for tourists when visiting a destination. Traditionally, functional value has been deemed to be the main reason in influencing consumer decision-making (Williams & Soutar, 2009).

The second is the *emotional value*, which refers to the pleasure and satisfaction experienced when eating food (Kim & Eves, 2012). Enjoying local food in a new destination may provide a different emotional experience, which builds tourists' attitudes on a destination and ultimately encourages them to revisit the destination (Sanchez et al., 2006). Thus, the emotional value provides great benefits through the experience of enjoying the local food which is different from the food at his or her place of origin (Choe & Kim, 2019).

The third is the *prestige value*, which refers to social image that occurs when eating at an expensive restaurant, which might be associated with a higher social status (Kim & Lee, 2017). Different or special local food can motivate tourists to increase status and prestige (Mak et al, 2012). Trying local food gives travelers a higher sense of social prestige and they are pleased to share their experience of eating local food with their friends after their trip (Chang, Kivela, & Mak, 2010).

The fourth is the *interaction value*, which emphasizes on the importance of togetherness and social interaction with friends and relations/ colleagues/ associates for tourists to enjoy food (Goolaup & Mossberg, 2017). Social interactions among family members, food providers, and consumers are deemed to be valuable while eating (Williams et al, 2015). Socializing with the love ones is an essential element during vacation as it provides an opportunity to interact one another (Williams & Soutar, 2009).

The last is the *epistemic value* which occurs when local food becomes the primary medium for appreciating the culture of a destination (Bardhi, Ostberg, & Bengtsson,

2010). Tourists who use chopsticks to enjoy a meal after visiting Hong Kong, for example, can contribute *epistemic value*, allowing them to accumulate cultural capital (Mak et al, 2012) and effectively absorb the local culture (Björk & Kauppinen-Räisänen, 2016). Understanding domestic tourists' perceived value of local food consumption is useful for destination marketers to provide and promote better products and services to tourists.

## Destination Attractiveness and Revisit intention

Hu and Ritchie (1993) stated that "travel destination attractiveness reflects the feelings, beliefs, and opinions that an individual has about a destination's perceived ability to provide satisfaction in relation to his or her special vacation needs" (p. 25). In other words, a destination will be more attractive for tourists, when the destination can satisfy the vacation needs of individual and ultimately make the destination as his or her selected holiday destination. The destination should be able to provide benefits to travelers (Mayo & Jarvis, 1981). Consuming food in a destination may create unique experience and shape the image of the destination (Karim & Chi, 2010).

The role of food in destination selection and tourist consumption has led to the increased culinary tourism growth which offers high-quality local products (Gaztelumendi, 2012). In addition, tourists who enjoy culinary-related activities will engage in other tourism activities such as visiting historical sites and participating in outdoor activities that benefit the local economy (Gilmore, 2015). Food can be considered as one of the main factors that determine the tourist experience of a destination (Almeida & Garrod, 2017). The consumption value offered by local food can be used for promoting culinary tourism destinations (Choe & Kim, 2019). Tourist perceptions of local food have a significant impact on their perceptions of destinations (Guan & Jones, 2014). Tourist participation in local food consumption has a direct effect on the attractiveness of the

destination. Therefore, eating local food can be regarded as a tourist activity from a destination, as this activity influences not only the tourist's selection of a destination but also their perception of the destination.

Local food has the potential to be the major attraction with a high selling value among many destinations (Okumus et al, 2013). Local food specialties from a destination can be exploited as an attraction to entice tourists to return (Harrington, Ottenbache, & Löwenhagen, 2015). This is due to the fact that each destination's food and cultural products are unique and difficult to duplicate by other destinations (Horng & Tsai, 2010). Local products including food and the intention in revisiting to a destination are complement one another (Alderighi, Bianchi, & Lorenzini, 2016). Food selection is an essential attribute for tourists when they perceive the attractiveness of a destination, as revealed by Remmington and Yusel (1998), and this might be an important reason why they return to the destination. Interesting local food has its own charm to influence the decisions of a tourist while selecting and determining their holiday destination (Karim & Chi, 2010). In other words, the more local food or products you consume, the more likely you urge to revisit the destination.

## Revisit Intention

Revisit intention is derived from the repurchase construct which defined as customers' decision and willingness to attach in upcoming activities with a service operators (Hume et al., 2007). According to Chen and Tsai (2007), revisit intention can be defined as "visitor's judgement about the likeliness to revisit the same destination" (p.1116). Thus, it is essential to identify the elements that make a destination attractive in order to draw more tourists to visit a destination.

Tourists are most likely to make a repeat visitation and spend more in a destination if their expectation are met with the service quality they receive (Quintal & Polczynski, 2010). Tourists' perceptions of their prior trip experiences can be a driver of their travel intention (Horng et al., 2012). Spark et al. (2003) in their study from the Australian population when visiting a wine tourist region found out that individual's attitudes in his or her past experiences and perceived behaviour control have a direct and significant effect on tourist intention to visit. Accordingly, Alderighi et al. (2016) using Italians as their sample study confirmed that tourist experience of local food product has a direct and positive effect on the intention to revisit the destination. Tourist appreciation for a local food specialty followed by a positive image and strong identity of the place of origin will encourage tourists to return to the destination. In addition, the lower risks perceived by tourists in their holiday destination can also create a safety image of the place which finally influence their return to the destination (Kozak et al., 2007).

Several previous studies have revealed that the attractiveness of a destination can encourage tourists' interest in visiting a destination (Guan & Jones, 2014; Harrington, Ottenbache, & Löwenhagen, 2015; Horng & Tsai, 2010; Alderighi, Bianchi, & Lorenzini, 2016; Okumus et al, 2013). However, little attention has been given to the correlation between local food, attractiveness of a destination, and the intention to visit simultaneously. Therefore, the researchers find an intriguing study gap that needs to be filled, particularly in the context of Indonesian domestic tourists' favorite culinary tourism destinations.

# **Research Model and Hypotheses**

The present study measures local food consumption value developed by Choe and Kim (2019) and its effect on destination attractiveness and visit intention simultaneously.

The analysis involves testing the relationship between perceived value of local food consumption local food consumption value and destination attractiveness; perceived value of local food consumption and revisit intention, local food consumption value, and visit intention; as well as destination attractiveness and intention to revisit visit intention.

Based on the literature reviews discussed, the hypotheses are formulated as follows:

Hypothesis 1. Perceived value of food consumption Tourists' perceptions of local food consumption value has a positive effect on their perceptions of destination attractiveness

Hypothesis 2. Destination attractiveness has a positive effect on the intention to revisit

Hypothesis 3. Perceived value of food consumption Tourists' perceptions local food

consumption values has a direct effect on revisit intention

A conceptual model framework was designed for this study to examine the relationships between hypotheses as represented in Figure 1.

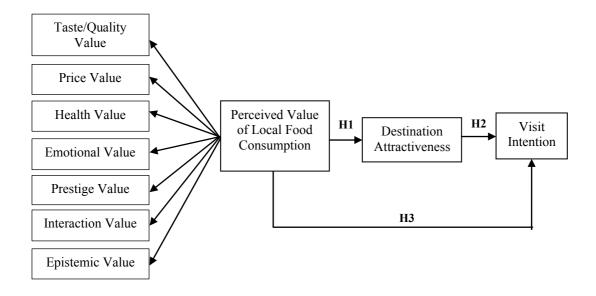


Figure 1. Research Model

# Methodology

# Research Design

This study was conducted using a quantitative approach to examine the effect of tourist's perceived local consumption values on destination attractiveness and intention to revisit of domestic tourists to gastronomic destinations in Indonesia. Specifically, the first section dealt with the socio-demographic profile of respondents such as gender, age groups, education levels, hometown, and occupation. The second section assessed the perception of domestic tourists' local food consumption values which were divided into seven dimensions, namely taste/quality, price, health, emotional, prestige, interaction, and epistemic value which were adapted adopted from Choe & Kim (2019), the third section evaluated the attractiveness of destination which the items were derived from Guan & Jones (2014), and the final section examined tourists' intentions to visit a destination from Horng et al (2012). The respondents were asked to indicate their answers using a 7-point Likert scale as the measurement scale ranging from 1 (strongly disagree) to 7 (strongly agree).

Since the population of this study was Indonesian domestic tourists, the questionnaire was translated into Indonesian to assist respondents in comprehending and understanding the questions provided. In early December 2020, a pilot study was conducted by distributing the questionnaires randomly to ensure that all the question items had good validity and reliability. The face and content validity of the questionnaires were conducted by testing it on a small sample of tourists (n = 30) and inviting comments from several participants. Based on the result of the pilot study, the questions represented interaction value were adjusted, for example, the original question was "Eating Hong Kong food helps me interact with the people I travel with", and it was modified into "I

feel easier to interact with the people I travel with, while enjoying local food". After making a minor correction, the final version of the questionnaire was developed.

## Data Collection

Since the target population of this study is Indonesian domestic adult tourists, the questionnaire was translated into Indonesian to assist the respondents in comprehending and understanding the questions provided. In early December 2020, a pilot study was conducted by distributing the questionnaires randomly to ensure that all question items had good validity and reliability. Based on the result of the pilot study, the questionnaires were adjusted and finalized for the main survey.

In terms of data collection, this study used the purposive sampling technique to ensure that the sample data matched the aims of the study. In the questionnaire At each destination survey, screening questions were performed at each destination survey to guarantee that respondents who were not originating from the destination. Moreover, considering the travel restriction regulation from the government during Covid-19 pandemic, the researchers decided that respondents of this study should have experienced local food in their destination in the last two years (January 2019 - December 2020). The researchers selected three cities in Central Java, namely Jogjakarta, Solo, and Semarang which are commonly referred to as "Joglosemar". The three cities were selected because they are close geographically and are popular culinary tourism destinations for Indonesians, particularly those on the island of Java. The questionnaires were collected through online survey, using google form between January and February 2021. A total of 559 responses were collected through the online survey with the support of research assistants, of which 462 were valid (151 visitors to Jogjakarta, 150 visitors to Solo, and 161 visitors to Semarang) and used further for the main survey.

# Data analysis

A structural equation modelling using Partial Least Square (PLS) technique was employed to analyze the data (i.e., using SmartPLS version 3). Given this, a two-step approach (Anderson & Gerbing, 1988) was used to check measurement fit prior to structural fit testing the hypothesized relationships. In the first step, both convergent and discrimant validity were ensured to confirm unidimensionality of measurements, followed by composite reliability assessments for internal consistency. Prior to testing the hypotheses, a multicollinearity test was first established and analysis of R Square and Stone-Geisser's Q Square (Stone, 1974; Geisser, 1975) were analyzed to assess model's predictive accuracy and relevance, respectively. Finally, a significance testing using 5000 bootstrap resampling was used to substantiate or reject research hypotheses.

# **Findings and Discussion**

# **Profile of Respondents**

The respondents of this study were domestic tourists who have travelled to a destination survey (Jogjakarta, Solo, and Semarang) in Indonesia which areas are nearby. The 462 respondents in this study were sorted into three groups depending on their perceived destinations: Yogyakarta had 151 respondents (32,7%), Solo had 150 respondents (32,5%) dan Semarang had 161 respondents (34,8%). Female respondents made up 58% of the sample and roughly 49% were university graduates. 59% of the respondents were between the ages of 17 and 25, while 18% were between the ages of 26 and 35. Most of the respondents were students (48,5%), business owners (21%), and employees (18%) were from East Java (56%), followed by Central Java (17%) and West Java (11%). Regarding the frequency to visit the destinations in the last 2 years, 54% of the respondents were visiting once and 30% were 2-4 times. The most common purpose

for visiting was for leisure or vacation (60%), followed by visiting family/relative/friends (21%), and business trips (12%).

# Measurement Fit

The measurement properties resulting from PLS Algorithm are summarized in Table 1. Factor loadings, average variance extracted (AVE), composite reliability (CR), and Cronbach's Alpha assessments are performed to assess convergence validity of each construct (Hair et al., 2017). The results confirmed convergence validity and internal consistency reliability of each construct in their respective cut-off values of AVE (>0.50) and CR (>0.70) (Hair et al., 2017). From Table 1, it can be seen that the AVE values were ranged from 0.586-0.879, all composite reliability and Cronbach's alpha scores were far exceeded the threshold which were between 0.845 – 0.956. These results indicated measurement fit for each construct under evaluation.

 Table 1. Results Summary for Reflective Measurement Model

Measurement Items	Loadings	AVE	Composite Reliability	Cronbach 's Alpha
Epistemic Value (EPV)				
EPV1.Seek out more information about the	0.659			
Local food.		_		
EPV2.More curious about the local food.	0.704	_		
EPV3.Good opportunity to learn new	0.640			
things.		_		
EPV4.Willing to try more diverse local	0.684			
food.		_		
EPV5.Knowledge of local culture has	0.530			
increased.				
EPV6.Learn Local dining habits	0.445			
Emotional Value (EV)		- - 0.586	0.907	0.950
EV1.Eating local food makes me feel	0.747	0.380	0.907	0.930
happy		_		
EV2. Eating local food gives me pleasure	0.746			
EV3. Eating local food changes my mood	0.734	='		
positively				
EV4.Eating local food fascinates me	0.781			
EV5. Eating local food makes me crave it	0.730			
EV5.Eating local food makes me feel	0.807	='		
excited				
Health Value (HV)		_		
HV1.Local food is Hygienic	0.626			

HV2. Local food makes me healthy	0.588			
HV3. Local food is safe	0.651	_		
HV4. Local food provides good nutrition	0.668	<del></del>		
Interaction Value (IV)		<del></del>		
IV1. Friendship has Increased while eating	0.711			
local food				
IV2. Eating local food help interact with	0.714			
travel companion				
Price Value (PI)				
PI1. Local food is reasonably priced	0.433			
PI2. Local food offers value for money	0.485	_		
Prestige Value (PV)		<u>—</u>		
PV1.Eating local food gives a chance to	0.685	<u>—</u>		
show off Local food experiences				
PV2. Higher social status when eating well-	0.588			
known local food.				
PV3.Worthwhile to share pictures of Local	0.669	<del></del>		
food experiences to others.				
PV4. Eating well-known local food gives	0.606			
prestige.		<u></u>		
Taste Value (TV)		<u></u>		
TV1.Local food provides a variety	0.573			
ingredient.		_		
TV2. Local food provides good quality	0.627			
ingredients		_		
TV3.Local food provides appealing flavors.	0.653	_		
TV4.Local food is tasty.	0.579	_		
TV5.Local food provides a high standard of	0.629			
quality.				
Destination Attractiveness (DA)				
DA1. The destination has high	0.877			
attractiveness.		<u> </u>		
DA2. The expectations of the destination	0.853	0.763	0.906	0.845
have been met.		<u> </u>		
DA3. Appealed by the destination	0.891			
Travel Intention (TI)				
TI1.After the pandemic of Covid-19 is	0.937			
over, I may revisit the destination for				
culinary tourism.	0.040	_		
TI2. After the pandemic of Covid-19 is	0.940	0.879	0.956	0.931
over, I plan to revisit the destination for			<del>-</del> <del>-</del>	<del>-</del> -
culinary tourism.	0.027			
TI3.I wish to revisit the destination for	0.935			
culinary tourism.				_

From Table 1, it can be observed that feeling excited when eating out enjoying the local food in a particular destination is a leading indicator of perceived local food consumption value (factor loading=0.807). Interaction with fellow travellers has improved (factor loading=0.714) and curiosity about the uniqueness of local food (factor

loading=0.704) also contributed highly to the establishment of perception of local food values. This could be due to the fact that when people go on vacation, they prefer to plan a trip and make it an expected activity, resulting in feelings of pleasure and excitement. Especially if the trip is taken with fun-loving family and friends. In addition, it is interesting to find out that respondents' perceptions of the value for money of local food consumed is the lowest, indicating that the price of food is not an essential factor for visitors when visiting a destination to enjoy food. It could happen since food prices in culinary hotspots such as Yogyakarta, Solo, and Semarang are regarded acceptable and affordable to food tourists, therefore price is not an issue when consuming local food.

Table 2 shows the moderate discriminant validity assessment (i.e., Fornel-Larcker criterion), which substantiated the result of the HTMT criterion. All the values of AVE were used to assess the discriminant validity of all constructs by comparing AVE scores with the squared correlations (R<sup>2</sup>) between constructs (Fornell & Larcker, 1981). The results indicated that all the AVE for the three constructs were greater than the variance explained between constructs and Heterotrait and Monotrait (HTMT) ratio do not violate the threshold value of 0.85 (Hair et al, 2017), ensuring a satisfactory level of discriminant validity. A consecutive HTMT test through bootstrapping routine also substantiated discriminant validity.

Table 2. Discriminant Validity

	Local Food Consumption Value	Destination Attractiveness	Visit Intention
Fornell-Larcker Criterion			
Local Food Consumption Value	0,766		
Destination Attractiveness	0,742	0,874	
Visit Intention	0,705	0,698	0,937
Heterotrait-Monotrait Ratio			
Local Food Consumption Value			
Destination Attractiveness	0,821		
Visit Intention	0,733	0,782	

# Structural Fit

The proposed structural model was tested to examine the causal relationship between constructs and to test the hypotheses. Prior to this, a multicollinearity assessment through Variance Inflation Factor (VIF) criterion was ensured and the results showed no multicollinearity issues (VIF < 5) (Hair et al., 2017). In verifying the structural relationships among variables (bootstrap routine, 5000 resampling, two-tailed), we first assessed both the model's predictive accuracy and relevance. Table 3 showed that the effect of Consumption Value on Destination Attractiveness and the combined effects of Consumption Value and Destination Attractiveness on Travel Intention were moderate. In addition, all the predictors for destination attractiveness and travel intention were deemed to be relevant given above zero Q Square value.

 Table 3. Model's Predictive Accuracy and Relevance

	R Square (R <sup>2</sup> )	Q Square (Q <sup>2</sup> )
Destination Attractiveness (DA)	0.550	0.415
Travel Intention (TI)	0.565	0.491

The significance of the path coefficient was estimated for hypothesis testing. Table 4 shows that all structural path estimates were significant, and all hypotheses were statistically accepted at p<0.01.

 Table 4. Path Coefficients Among Constructs

	Path	t Values	p	<b>Decision</b>
	Coefficients		Values	
Consumption Value ->	0.742	29.104***	0.000	Supported
Destination Attractiveness				
Consumption Value -> Travel	0.416	7.957***	0.000	Supported
Intention				
Destination Attractiveness ->	0.390	7.240***	0.000	Supported
Travel Intention				

<sup>\*\*\*</sup>p < .01

Hypothesis 1 was tested by examining the path coefficient between "perceived value of local food consumption"—local food consumption value" and "destination

attractiveness" (t=29.104, p<0.01). The results shows that there is a significant effect of local food consumption value perceived by domestic tourists on destination attractiveness, supporting H1. Tourists who perceived high value when eating local food in a destination were likely to create the attractiveness of the destination. In other words, the attractiveness of a destination will also be determined by its local food. This finding is consistent with previous studies (Guan & Jones, 2014; Karim & Chi, 2010; Okumus et al. 2013; Harrington, Ottenbache, & Löwenhagen, 2015) which stated that local food has the potential to increase the attractiveness of a destination that is visited. Culinary entrepreneurs can exploit the uniqueness of their local food to make a destination become attractive particularly for tourists who are food enthusiasts and like to try new things. Tourists do not merely spend their time eating when they visit a destination, they also visit other destinations, and the positive perception of the local food consumed makes this destination more appealing to visit.

In addition, Hypothesis 2 was tested by examining the path coefficient between "destination attractiveness" and "visit intention" (t=7.420, p<0.001). The results show that destination attractiveness has a positive and significant effect on tourists' visit intention, supporting H2. The more attractive the destination, the more intention of tourists to visit the destination. This result is the same as our expectation because a number of previous studies show that if a destination is attractive and memorable for tourists, it will generate more intention of tourist to visit the destination (Guan & Jones, 2014; Horng & Tsai, 2010; Alderighi et al, 2016; Okumus et al, 2013). The findings of this study have confirmed previous studies regarding the significant relationship between destination attractiveness and revisit intention. Tourists are more likely to revisit to a destination that is memorable, appealing, and offers an unforgettable experience.

Finally, hypothesis 3 was tested by examining the path coefficient between "perceived value of local food consumption" local food consumption value" and "visit intention" (t=7.957, p<0.001). The results reveal that tourists who perceived high values of local food have a positive attitude toward the destination and most likely to visit the destination in the future, thereby supporting H3. The effect of local food consumptions on revisit intention has been revealed in other studies (Harrington, Ottenbache, & Löwenhagen, 2015; Alderighi et al, 2016). High appreciation of local food consumed by domestic tourists has a positive and direct influence on the intention to visit without destination attractiveness as a mediating variable. It demonstrates that if a destination is unique in its local food, it will directly have an impact on the interest in visiting (Alderighi et al, 2016). This study reveals that emphasizing on the attractiveness of a destination and the uniqueness of local food can increase the attraction of a destination and tourists' desire to revisit.

## **Conclusions**

This study investigates the contribution of tourist's perceived local food consumption value on destination attractiveness and intention to visit the destination for food tourism. The study adopted measurement scale from previous studies (Choe & Kim, 2018; Guan & Jones, 2014; and Horng et al, 2012) to examine the relationship among those three constructs simultaneosly on food tourism in three culinary destinations in Indonesia. The findings show that consumption of local food has positive and direct effects on the attractiveness of the destination and their intention to visit. The findings of this study confirm the results of the previous study by (Guan & Jones, 2014; Karim & Chi, 2010; Okumus et al. 2013; Harrington, Ottenbache, & Löwenhagen, 2015). Again, the findings of this study confirms that local food is an important motivating factor that tourists consider when choosing a destination to visit (Soltani et al, 2020). The

attractiveness of the destinations positively and significantly affect tourists' intention to visit the destination. This result is in line with the previous studies by (Guan & Jones, 2014; Horng & Tsai, 2010; Alderighi et al, 2016; Okumus et al, 2013). The attractiveness of a destination and the intention to revisit to a culinary destination can be shaped by building a positive view on the local food consumption.

The findings of the study also indicate that domestic tourists are likely to consider that a destination is attractive and are willing to revisit in the future when they perceive high emotional value, interaction value, epistemic value, prestige value, health value, taste value and price value of the local food that they consumme. They expect to experience the excitement of tasting and enjoying the local food. The excitement coming from the unique and authentic taste of the local food as well as the unique way of food presentation. This is part of the emotional value that tourists look for when consumming local food. In this case, it is very important for local food providers to maintain the authentic taste of the food as well as the traditional way of presenting and serving the food as it can be a unique selling point that domestic tourists expect to get. Moreover, providing a comfortable and cozy dining area is also important because tourists expect to interact comfortably while enjoying the local food. Besides the dining area, the local food providers should also provide information about the history of certain specialty local food, how it is cooked as well as the ingredients, either at the dining area or on social media to attract tourists to come.

The study findings also suggest that local food is a good selling point of a tourist destination. Therefore, in order to promote a tourist destination, the local government needs to promote the local food in a destination by stressing on each of the consumption values that tourists can get from consumming local food in a particular destination. Since the local government of central Java is planning to boost the number of the domestic

tourists, it is suggested that the government promote the destination by promoting the local food. In this case, the government needs to support and encourage local restaurants or food providers to design menus that are fascinating and are accepted on the palate of Indonesians to attract Indonesian tourists to visit these culinary destinations. Furthermore, destination marketers need to take advantage of these tourists' gastronomic opportunities in order to entice them to visit other tourist destinations, which in turn can increase tourist visit to the area.

This paper is an initial attempt to examine local food consumption and its relationship to destination attractiveness and tourists' intentions to visit Yogyakarta, Solo, and Semarang. The main limitation of this study is the two-year time for participants to consume local cuisine in those destinations. This is due to the Covid-19 pandemic, which has significantly reduced domestic tourist visits to the destinations. Thus, the next study should be undertaken when the Covid-19 pandemic is over to confirm the result of this current study with shortened consumption time. Additional research should be conducted to employ more diverse regions which are also culinary tourism destinations for Indonesian people, such as Bali and Makassar. The current study only identified the local tourists' perspectives as the study sample most of whom are young people with an age of 17-25 years, which may not be generalized to all ages and may not provide a complete picture of the contribution of locFInal food consumption to destination image and attractiveness. Future study is suggested to carry out an investigation from foreign tourists' perspectives towards local food experiences when visiting Indonesia. Moreover, adding more dimensions such as tourist satisfaction in the research model might provide a more comprehensive picture.

# Acknowledgement

The authors would like to thank Institute for Research and Community Service of Petra Christian University for financial support.

## References

- Alderighi, M., Bianchi, C. & Lorenzini, E. (2016). The impact of local food specialities on the decision to (re)visit a tourist destination: Market-expanding or business-stealing? *Tourism Management*, 57, 323-333. doi:10.1016/j.tourman.2016.06.016
- Almeida, A., & Garrod, B. (2017). Experiences with local food in a mature tourist destination: The importance of consumers' motivations. *Journal of Gastronomy and Tourism*, 2(3), 173–187. doi:10.3727/216929717X14870140201116
- Anderson, J., & Gerbing, D. (1988). Structural equation modeling in practice: A review and recommended two-step approach. *Psychological Bulletin*, 103 (3), 411–423.
- Andriani, D. (2013). "Kuliner Indonesia, potensi masakan nusantara di pasar dunia" (August 22, 2013). Bisnis.com. Retrieved February 6, 2022, from <a href="https://entrepreneur.bisnis.com/read/20130822/263/158136/kuliner-indonesia-potensi-masakan-nusantara-di-pasar-dunia">https://entrepreneur.bisnis.com/read/20130822/263/158136/kuliner-indonesia-potensi-masakan-nusantara-di-pasar-dunia</a>
- Bardhi, F., Ostberg, J. & Bengtsson, A. (2010). Negotiating cultural boundaries: Food, travel and consumer identities. *Consumption markets & culture*, 13 (2), 133–157. doi: 10.1080/10253860903562148
- Björk, P., & Kauppinen-Räisänen, H. (2016). Local food: A source for destination attraction. *International Journal of Contemporary Hospitality Management*, 28 (1), 177-194. doi:10.1108/IJCHM-05-2014-0214
- Brokaj, M. (2014). The impact of the gastronomic offer in choosing tourism destination. *Academic Journal of Interdisciplinary Studies*, 3(2), 249-258. doi: 10.5901/ajis.2014.v3n2p249
- Chang, R.C.Y., Kivela, J. & Mak, A.H.N. (2010). Food preferences of Chinese tourists. Annals Tourism Research, 37 (4), 989–1011. doi: 10.1016/j.annals.2010.03.007
- Chen, C. & Tsai, D. (2007). How destination image and evaluative factors affect behavioural intentions. *Tourism Management*, 28(4), 1115-1122. doi:10.1016/j.tourman.2006.07.007
- Choe, J.J., & Kim, S.S. (2019). Development and validation of a multidimensional tourist's local food consumption value (TLFCV) scale. *International Journal of Hospitality Management*, 77, 245-259. doi: 10.1016/j.ijhm.2018.07.004
- Dagevos, H., & van Ophem, J. (2013). Food consumption value: developing a consumer centred concept of value in the field of food. *British Food Journal*, 115(10), 1473–1486. doi: 10.1108/BFJ-06-2011-0166
- Fornell, C., & Larcker, D. F. (1981). Evaluating structural equation models with unobservable variables and measurement error. *Journal of Marketing Research*, 18(1), 39–50. doi: 10.1177/002224378101800104
- Gaztelumendi, I. (2012). Global Trends in Food Tourism. WTO World Tourism Organization, Madrid. Retrieved from <a href="https://webunwto.s3.eu-west-1.amazonaws.com/s3fs-public/2019-09/food\_tourism\_ok.pdf">https://webunwto.s3.eu-west-1.amazonaws.com/s3fs-public/2019-09/food\_tourism\_ok.pdf</a>
- Geisser, S. (1975). The predictive sample reuse method with applications. *Journal of the American Statistical Association*, 70(350), 320–328.

- Giampiccoli, A., & Kalis, J. H. (2012). Tourism, food, and culture: Community-based tourism, local food, and community development in Mpondoland. *Culture, Agriculture, Food and Environment*, 34(2), 101–123. doi: 10.1111/j.2153-9561.2012.01071.x
- Gilmore, J. (2015). The Rise of food tourism. Retrieved from https://ontarioculinary.com/the-rise-of-food-tourism-trend-report.
- Goolaup, S., & Mossberg, L. (2017). Exploring the concept of extraordinary related to food tourists' nature-based experience. *Scandinavian Journal of Hospitality and Tourism*, 17(1), 27–43. doi:10.1080/15022250.2016.1218150
- Guan, J., & Jones, D.L. (2014). The Contribution of local cuisine to destination attractiveness: An analysis involving Chinese tourists' heterogeneous preferences. *Asia Pacific Journal of Tourism Research*, 20(4), 416-434. doi: 10.1080/10941665.2014.889727
- Hafiyyan (2019). "Sektor pariwisata diharapkan dongkrak ekonomi jateng" (November 19, 2019). Bisnis.com. Retrieved from <a href="https://semarang.bisnis.com/read/20191119/536/1172180/sektor-pariwisata-diharapkan-dongkrak-ekonomi-jateng#:~:text=Dalam">https://semarang.bisnis.com/read/20191119/536/1172180/sektor-pariwisata-diharapkan-dongkrak-ekonomi-jateng#:~:text=Dalam</a>
- Hair, J. F., Jr., Hult, G. T. M., Ringle, C., & Sarstedt, M. (2017). A primer on partial least squares structural equation modeling (PLS-SEM) (2nd ed.). Thousand Oaks, CA: Sage Publications.
- Horng, J.S., Liu, C.H., Chou, H. Y., & Tsai, C. Y. (2012). Understanding the impact of culinary brand equity and destination familiarity on travel intentions. *Tourism Management*, 33(4), 815-824. doi:10.1016/j.tourman.2011.09.004
- Horng, J. S., & Tsai, C. T. S. (2010). Government websites for promoting East Asian culinary tourism: A cross-national analysis. *Tourism Management*, 31(1), 74–85. doi: 10.1016/j.tourman.2009.01.009
- Harrington, R. J., Ottenbacher, M., & Löwenhagen, N. (2015). Are culinary and hospitality service attributes key predictors of returning visits for culinary tourism locations? *Journal of Gastronomy and Tourism*, 1(1), 45–55. doi: 10.3727/216929715X14298190828877
- Hume, M., Mort, G. & Winzar, H. (2007). Exploring repurchase intention in a performing arts context: who comes and why do they come back? *International Journal of Non-profit and Voluntary Sector Marketing*, 12(2), 135-48. doi:10.1002/nvsm.284
- Kandampully, J., Zhang, T. & Jaakkola, E. (2018). Customer experience management in hospitality: A literature synthesis, new understanding and research agenda. *International Journal of Contemporary Hospitality Management*, 30 (1), 21-56. doi:10.1108/IJCHM-10-2015-0549
- Karim, S. A., & Chi, C. G.-Q. (2010). Culinary tourism as a destination attraction: an empirical examination of destinations' food image. *Journal of Hospitality Marketing and Management*. 19(6), 531-555. doi: 10.1080/19368623.2010.493064
- Kim, D. & Perdue, R. (2011). The Influence of Image on Destination Attractiveness. *Journal of Travel & Tourism Marketing*, 28(3), 225-239. doi:10.1080/10548408.2011.562850
- Kim, E., Tang, L.R., & Bosselman, R. (2018). Measuring customer perceptions of restaurant innovativeness: Developing and validating a scale. *International Journal of Hospitality Management*, 74, 85–98. doi: 10.1016/j.ijhm.2018.02.018

- Kim, J.J. & Lee, A.J. (2017). A study on the effect of consumption value with planned behavior theory on purchase intention of the consumers of the Michelin-starred restaurant in Seoul. *Food service industry journal*, 13 (3), 171–190.
- Kim, S., Choe, J., & Lee, S. (2018). How are food value video clips effective in promoting food tourism? Generation Y versus non–Generation Y. *Journal of Travel & Tourism Marketing*, 35 (3), 377–393. doi: 10.1080/10548408.2017.1320262
- Kim, Y.G., & Eves, A. (2012). Construction and validation of a scale to measure tourist motivation to consume local food. *Tourism management*, 33 (6), 1458–1467. doi: 10.1016/j.tourman.2012.01.015
- Kozak, M., Crotts, J. & Law, R. (2007). The impact of the perception of risk on international travelers. *International Journal of Tourism Research*, 9(4), 233-242. doi.org/10.1002/jtr.607
- Mak, A.H.N., Lumbers, M., Eves, A., & Chang, R.C.Y. (2012). Factors influencing tourist food consumption. *International Journal of Hospitality Management*, 31 (3), 928–936. doi: 10.1016/j.ijhm.2011.10.012
- Mayo, E. J., & Jarvis, L.P. (1981). The psychology of leisure travel. Effective marketing and selling of travel services. Boston: CBI. Publishing Company
- Mitchell, R. & Hall, M. C. (2003). Consuming tourist: Food tourism consumer behaviour. In M. C. Hall, L. Sharples, R. Mitchell, N. Macionis & B. Cambourne (Eds.), Food tourism around the world: Development, management and markets. Oxford and Burlington: Butterworth-Heinemann, 60-80
- Okumus, B., Okumus, F., & McKercher, B. (2007). Incorporating local and international cuisines in the marketing of tourism destinations: The cases of Hong Kong and Turkey. *Tourism Management*, 28 (1), 253–261. doi: 10.1016/j.tourman.2005.12.020
- Okumus, F., Kock, G., Scantbury, M., & Okumus, B. (2013). Using local cuisines when promoting small Caribbean Island destinations. *Journal of Travel and Tourism Marketing*, 30(4), 410-429. doi: 10.1080/10548408.2013.784161
- Pearce, P. (2005). *Tourist behaviour: Themes and conceptual schemes*. Clevedon: Channel View Publications.
- Quan, S., Wang, N. (2004). Toward a structural model of the tourist experience: An illustration from food experiences in tourism. *Tourism Management*, 25 (3), 297–305. doi: 10.1016/S0261-5177(03)00130-4
- Quintal, V. A. & Polczynski, A. (2010). Factors influencing tourists' revisit intentions. Asia Pacific Journal of Marketing and Logistics, 22(4), 554-578. doi: 10.1108/13555851011090565
- Remmington, M., & Yuksel, A. (1998). Tourist satisfaction and food service experience: Results of an empirical investigation. *Anatolia*, 9(1), 37–57. doi:10.1080/13032917.1998. 9686958
- Richards (2012). Food and the tourism experience. WTO World Tourism Organization, Madrid. Retrieved from https://webunwto.s3.eu-west-1.amazonaws.com/s3fs-public/2019-09/food\_tourism\_ok.pdf
- Ryan, C. (1997). The tourist experience: The new introduction. London: Cassell.
- Sanchez, J., Callarisa, L., Rodriguez, R. & Moliner, M. (2006). Perceived value of the purchase of a tourism product. *Tourism Management*, 27(3), 394-409. doi:10.1016/j.tourman.2004.11.007
- Sheth, J.N., Newman, B.I., & Gross, B.L. (1991). Consumption values and market choices: Theory and Applications. Cincinnati, South-Western Pub.
- Soltani, M., Soltani Nejad, N., Taheri Azad, F., Taheri, B. & Gannon, M.J. (2021). Food consumption experiences: a framework for understanding food tourists'

- behavioral intentions. *International Journal of Contemporary Hospitality Management*. 33(1), 75-100. doi: 10.1108/IJCHM-03-2020-0206
- Sparks, B., Bowen, J., & Klag, S. (2003). Restaurants and the tourist market. *International Journal of Contemporary Hospitality Management*, 15(1), 6-13. doi.org/10.1108/09596110310458936
- Stone, M. (1974). Cross-validatory choice and assessment of statistical predictions. *Journal of the Royal Statistical Society*, 36(2), 111–147.
- "Suku Bangsa" (December 3, 2017). Portal Informasi Indonesia. Retrieved from https://indonesia.go.id//profil/suku-bangsa/kebudayaan/suku-bangsa?lang=1
- Susanto, V. Y. (2020). "Sepanjang 2019, Devisa Sektor Pariwisata Mencapai Rp 280 Triliun" (January 29, 2020). Kontan.co.id. Retrieved from <a href="https://nasional.kontan.co.id/news/sepanjang-2019-devisa-sektor-pariwisata-mencapai-rp-280-triliun">https://nasional.kontan.co.id/news/sepanjang-2019-devisa-sektor-pariwisata-mencapai-rp-280-triliun</a>
- Ting, H., Fam, K.S., Hwa, J.C.J., Richard, J.E. & Xing, N. (2019). Ethnic food consumption intention at the touring destination: The national and regional perspectives using multi-group analysis. *Tourism Management*, 71, 518–529. doi.org/10.1016/j.tourman.2018.11.001
- Widiyanto, N. (2018). "Badan Bahasa Petakan 652 Bahasa Daerah di Indonesia" (July 24, 2018). Kementerian Pendidikan dan Kebudayaan. Retrieved from <a href="https://www.kemdikbud.go.id/main/blog/2018/07/badan-bahasa-petakan-652-bahasa-daerah-di-indonesia">https://www.kemdikbud.go.id/main/blog/2018/07/badan-bahasa-petakan-652-bahasa-daerah-di-indonesia</a>
- Williams, L.T., Germov, J., Fuller, S. & Freij, M. (2015). A taste of ethical consumption at a slow food festival. *Appetite*, 91, 321–328. doi: 10.1016/j.appet.2015.04.066
- Williams, P., & Soutar, G.N. (2009). Value, satisfaction and behavioral intentions in an adventure tourism context. *Annals of Tourism Research*, 36 (3), 413–438. doi.org/10.1016/j.annals.2009.02.002
- Hu, Y. & Ritchie, J. (1993). Measuring destination attractiveness: A contextual approach. *Journal of Travel Research*, 32(2), 25-34. doi: 10.1177/004728759303200204

# 4. Bukti konfirmasi artikel accepted (4 Mei 2022)



Sienny Thio <sienny@petra.ac.id>

# Journal of Culinary Science & Technology - Decision on Manuscript ID WCSC-08-2021-0105.R2

Journal of Culinary Science & Technology <onbehalfof@manuscriptcentral.com>

Wed, May 4, 2022 at 12:30 AM

Reply-To: iahmad@fiu.edu To: sienny@petra.ac.id

03-May-2022

Dear Dr Thio:

Ref: The Contribution of Perceived Food Consumption Value on Destination Attractiveness and Revisit Intention

Our reviewers have now considered your paper and have recommended publication in Journal of Culinary Science & Technology. We are pleased to accept your paper in its current form which will now be forwarded to the publisher for copy editing and typesetting. The reviewer comments are included at the bottom of this letter.

You will receive proofs for checking, and instructions for transfer of copyright in due course.

The publisher also requests that proofs are checked through the publisher's tracking system and returned within 48 hours of receipt.

Thank you for your contribution to Journal of Culinary Science & Technology and we look forward to receiving further submissions from you.

Sincerely,
Dr Ahmad
Editor in Chief, Journal of Culinary Science & Technology
iahmad@fiu.edu

Reviewer(s)' Comments to Author:

Reviewer: 1

Comments to the Author accept

# 5. Bukti konfirmasi artikel published

(09 Mei 2022)



Sienny Thio <sienny@petra.ac.id>

# Taylor & Francis author update: congratulations, your article is published!

Taylor & Francis <noreply@tandfonline.com>

Reply-To: support@tandfonline.com

To: sienny@petra.ac.id







The online platform for Taylor & Francis Group content

Author Services | FAQ | Twitter | Facebook | LinkedIn

Dear Sienny Thio,

Congratulations, we're delighted to let you know that your final published article (the Version of Record) is now on Taylor & Francis Online.

The contribution of perceived food consumption value on destination attractiveness and revisit intention

# Want to tell others you're published? Use your free eprints today

Every author at Taylor & Francis (including all co-authors) gets 50 free online copies of their article to share with friends and colleagues as soon as their article is published. Your eprint link is now ready to use and is:

https://www.tandfonline.com/eprint/58CJHVVDPXQ2Q4NIPUIF/ full?target=10.1080/15428052.2022.2074331









You can paste this into your emails, on social media, or anywhere else you'd like others to read your article. Author feedback tells us this is a highly effective way of highlighting your research. Using this link also means we can track your article's downloads and citations, so you can measure its impact. Find out more about sharing your work, how you can work with us to highlight your article.



If you haven't already done so, now is the time to register for your Authored Works, our dedicated center for all Taylor & Francis published authors. Authored Works gives you instant access to your article, and is where you can go to see how many people have downloaded it, cited it and access your Altmetric data.

To access your Authored Works, you will need to register with the email address below:

# sienny@petra.ac.id

Once you've completed the quick registration you'll be sent an email asking you to confirm. Click on the verification link and you can then login (using the above email address) whenever you want to by going to Taylor & Francis Online. Once you have logged in. click on "Your Account" at the top of the page to see the latest updates on your article.

## **Next steps**

We'll be in touch as soon as your article is assigned to the latest issue of Journal of Culinary Science & Technology, but if you've any queries in the interim don't hesitate to contact us.

Kind regards,

Stewart Gardiner Global Production Director, Journals Taylor & Francis Group

Interested in insights, tips, and updates for Taylor & Francis authors? Be part of our researcher community on:

**Twitter Facebook** LinkedIn


Taylor & Francis Author Services

Please do not reply to this email. To ensure that you receive your alerts and information from Taylor & Francis

Online, please add "alerts@tandfonline.com" and "info@tandfonline.com" to your safe senders list.

Taylor & Francis, an Informa business.

Taylor & Francis is a trading name of Informa UK Limited, registered in England under no. 1072954. Registered office: 5 Howick Place, London, SW1P 1WG.



Taylor & Francis



Sienny Thio <sienny@petra.ac.id>

# Welcome to Taylor & Francis Production: Journal of Culinary Science & Technology 2074331

1 message

WCSC-production@journals.taylorandfrancis.com < cats@taylorandfrancis.com >

Wed, May 4, 2022 at 9:33 AM

Reply-To: WCSC-production@journals.taylorandfrancis.com

To: sienny@petra.ac.id

Any copyrighted material reproduced in your paper must include an accompanying attribution. Brief extracts of third-party material may be cleared for use under the fair use / fair dealing policy, and don't require full copyright clearance from the Rightsholder. For further information and to access a template form for requesting permission, please see <a href="https://authorservices.taylorandfrancis.com/using-third-party-material-in-your-article/">https://authorservices.taylorandfrancis.com/using-third-party-material-in-your-article/</a>. Please keep copies of all correspondence.

Article: The Contribution of Perceived Food Consumption Value on Destination Attractiveness and Revisit Intention

Journal: Journal of Culinary Science & Technology WCSC

Article ID: WCSC 2074331

Dear Sienny Thio,

We are delighted that you have chosen to publish your article in *Journal of Culinary Science & Technology*. I will be your Production Editor and will work with you to oversee the production of your article through to publication. My contact details are given at the end of this email.

• Please log in to CATS to complete your Author Publishing Agreement. Your user name and password are given below. If you have any questions on the process of completing your agreement, please contact me.

Proofs will be ready for you to check in approximately 7 working days and we would like you to return your corrections within 3 days. Please let me know if there will be any difficulty in meeting this schedule.

We will be sending proofs to you through our online proofing system. You will receive notification when your proofs are available and the link to access them from the email address: <a href="mailto:iproof@integra.co.in">iproof@integra.co.in</a>.

- You can check the status of your paper online through the CATS system at: https://cats.informa.com/PTS/in?ut= 218062FB0AD54FD5B2269C9261D375C0
- Your User Name is: thios9
- Your Password is: Thio7395\$\$ (You will be required to change this first time you log in)

# Open Access

When you complete your Author Publishing Agreement you will also be asked whether you wish to make your article open access using our Open Select option. Articles published Open Select with Taylor & Francis typically receive 32% more citations\* and over 6 times as many downloads\*\* compared to those that are not published Open Select.

If you select the option to make your article open access you will receive an invoice for the article publishing charge (APC). Some funders mandate open access publishing and your research funder or institution may be able to cover the cost of the article publishing charge.

Find out more about publishing your article open access.

\*Citations received up to Jan 31st 2020 for articles published in 2015-2019 in journals listed in Web of Science®. 
\*\*Usage in 2017-2019 for articles published in 2015-2019.

## F1000Research

We would like to inform you of an additional option to further increase the transparency of your research if you have data or software that underpins this article.

You can publish a data note or software tool article via F1000Research, now part of the Taylor & Francis Group, and use their rapid publication model to help ensure reproducibility and replicability of your research. These publications

are fully peer-reviewed and published open access, allowing you to tell the full story of your research.

Data notes are brief descriptions of scientific datasets that promote the potential reuse of research data and include details of why and how the data were created. Find out more.

Software tool articles allow you to describe new software you have created to support or conduct research in any field. Find out more.

• The DOI of your paper is: 10.1080/15428052.2022.2074331. Once your article has published online, it will be available at the following permanent link: https://doi.org/10.1080/15428052.2022.2074331.

Yours sincerely,

Sabari Ramakrishnan

Email:WCSC-production@journals.taylorandfrancis.com



Sienny Thio <sienny@petra.ac.id>

# Author corrections submitted for Manuscript ID: WCSC A 2074331

1 message

iauthorsupport@integra.co.in <iauthorsupport@integra.co.in>

Mon, May 9, 2022 at 3:02 PM

To: sienny@petra.ac.id

Cc: sabari.ramakrishnan@integra.co.in

Manuscript Title: WCSC - (The Contribution of Perceived Food Consumption Value on Destination

Attractiveness and Revisit Intention)

Manuscript DOI: 10.1080/15428052.2022.2074331

Journal: WCSC-Journal of Culinary Science & Technology

Date proof corrections submitted: 9 May 2022

Dear Sienny Thio,

This email confirms that you have submitted corrections to your proofs via the Taylor & Francis online proofing system. Your record of corrections are now available using the Taylor & Francis online proofing system.

# Click here

If any of this information is incorrect, please contact the Production Editor: Sabari Ramakrishnan

Email: WCSC-production@journals.taylorandfrancis.com

We would be grateful if you could answer this very short questionnaire to provide feedback on how you found the online proofing process. It should take about 1-2 minutes to complete: http://www.surveygizmo.eu/s3/90026339/Taylor-Francis-Online-Correction-Tool-I

Thank you.

Yours sincerely,

Taylor & Francis Online Proofing Team

"In accordance with the requirement of any applicable Data Protection Laws, "By including any personal data in your response to this email, you are freely consenting to this being used and stored by the company for the purpose of service delivery. This email and any accompanying attachments is for the sole use of the intended recipient(s) and may contain confidential and privileged information. Any unauthorized review, use, disclosure, distribution, or copying is strictly prohibited. If you are not the intended recipient of this communication or received the email by mistake, please notify the sender and destroy all copies. Integra Software Services Pvt Ltd. reserves the right, subject to applicable local law, to monitor and review the content of any electronic message or information sent to or from its company allotted employee email address/ID without informing the sender or recipient of the message."



Sienny Thio <sienny@petra.ac.id>

# Welcome to Taylor & Francis Production: Journal of Culinary Science & Technology 2074331

1 message

WCSC-production@journals.taylorandfrancis.com < cats@taylorandfrancis.com >

Wed, May 4, 2022 at 9:33 AM

Reply-To: WCSC-production@journals.taylorandfrancis.com

To: sienny@petra.ac.id

Any copyrighted material reproduced in your paper must include an accompanying attribution. Brief extracts of third-party material may be cleared for use under the fair use / fair dealing policy, and don't require full copyright clearance from the Rightsholder. For further information and to access a template form for requesting permission, please see <a href="https://authorservices.taylorandfrancis.com/using-third-party-material-in-your-article/">https://authorservices.taylorandfrancis.com/using-third-party-material-in-your-article/</a>. Please keep copies of all correspondence.

Article: The Contribution of Perceived Food Consumption Value on Destination Attractiveness and Revisit Intention

Journal: Journal of Culinary Science & Technology WCSC

Article ID: WCSC 2074331

Dear Sienny Thio,

We are delighted that you have chosen to publish your article in *Journal of Culinary Science & Technology*. I will be your Production Editor and will work with you to oversee the production of your article through to publication. My contact details are given at the end of this email.

• Please log in to CATS to complete your Author Publishing Agreement. Your user name and password are given below. If you have any questions on the process of completing your agreement, please contact me.

Proofs will be ready for you to check in approximately 7 working days and we would like you to return your corrections within 3 days. Please let me know if there will be any difficulty in meeting this schedule.

We will be sending proofs to you through our online proofing system. You will receive notification when your proofs are available and the link to access them from the email address: <a href="mailto:iproof@integra.co.in">iproof@integra.co.in</a>.

- You can check the status of your paper online through the CATS system at: https://cats.informa.com/PTS/in?ut= 218062FB0AD54FD5B2269C9261D375C0
- Your User Name is: thios9
- Your Password is: Thio7395\$\$ (You will be required to change this first time you log in)

# Open Access

When you complete your Author Publishing Agreement you will also be asked whether you wish to make your article open access using our Open Select option. Articles published Open Select with Taylor & Francis typically receive 32% more citations\* and over 6 times as many downloads\*\* compared to those that are not published Open Select.

If you select the option to make your article open access you will receive an invoice for the article publishing charge (APC). Some funders mandate open access publishing and your research funder or institution may be able to cover the cost of the article publishing charge.

Find out more about publishing your article open access.

\*Citations received up to Jan 31st 2020 for articles published in 2015-2019 in journals listed in Web of Science®. 
\*\*Usage in 2017-2019 for articles published in 2015-2019.

## F1000Research

We would like to inform you of an additional option to further increase the transparency of your research if you have data or software that underpins this article.

You can publish a data note or software tool article via F1000Research, now part of the Taylor & Francis Group, and use their rapid publication model to help ensure reproducibility and replicability of your research. These publications

are fully peer-reviewed and published open access, allowing you to tell the full story of your research.

Data notes are brief descriptions of scientific datasets that promote the potential reuse of research data and include details of why and how the data were created. Find out more.

Software tool articles allow you to describe new software you have created to support or conduct research in any field. Find out more.

• The DOI of your paper is: 10.1080/15428052.2022.2074331. Once your article has published online, it will be available at the following permanent link: https://doi.org/10.1080/15428052.2022.2074331.

Yours sincerely,

Sabari Ramakrishnan

Email:WCSC-production@journals.taylorandfrancis.com



Sienny Thio <sienny@petra.ac.id>

# Author corrections submitted for Manuscript ID: WCSC A 2074331

1 message

iauthorsupport@integra.co.in <iauthorsupport@integra.co.in>

Mon, May 9, 2022 at 3:02 PM

To: sienny@petra.ac.id

Cc: sabari.ramakrishnan@integra.co.in

Manuscript Title: WCSC - (The Contribution of Perceived Food Consumption Value on Destination

Attractiveness and Revisit Intention)

Manuscript DOI: 10.1080/15428052.2022.2074331

Journal: WCSC-Journal of Culinary Science & Technology

Date proof corrections submitted: 9 May 2022

Dear Sienny Thio,

This email confirms that you have submitted corrections to your proofs via the Taylor & Francis online proofing system. Your record of corrections are now available using the Taylor & Francis online proofing system.

# Click here

If any of this information is incorrect, please contact the Production Editor: Sabari Ramakrishnan

Email: WCSC-production@journals.taylorandfrancis.com

We would be grateful if you could answer this very short questionnaire to provide feedback on how you found the online proofing process. It should take about 1-2 minutes to complete: http://www.surveygizmo.eu/s3/90026339/Taylor-Francis-Online-Correction-Tool-I

Thank you.

Yours sincerely,

Taylor & Francis Online Proofing Team

"In accordance with the requirement of any applicable Data Protection Laws, "By including any personal data in your response to this email, you are freely consenting to this being used and stored by the company for the purpose of service delivery. This email and any accompanying attachments is for the sole use of the intended recipient(s) and may contain confidential and privileged information. Any unauthorized review, use, disclosure, distribution, or copying is strictly prohibited. If you are not the intended recipient of this communication or received the email by mistake, please notify the sender and destroy all copies. Integra Software Services Pvt Ltd. reserves the right, subject to applicable local law, to monitor and review the content of any electronic message or information sent to or from its company allotted employee email address/ID without informing the sender or recipient of the message."



Sienny Thio <sienny@petra.ac.id>

# Welcome to Taylor & Francis Production: Journal of Culinary Science & Technology 2074331

1 message

WCSC-production@journals.taylorandfrancis.com < cats@taylorandfrancis.com >

Wed, May 4, 2022 at 9:33 AM

Reply-To: WCSC-production@journals.taylorandfrancis.com

To: sienny@petra.ac.id

Any copyrighted material reproduced in your paper must include an accompanying attribution. Brief extracts of third-party material may be cleared for use under the fair use / fair dealing policy, and don't require full copyright clearance from the Rightsholder. For further information and to access a template form for requesting permission, please see <a href="https://authorservices.taylorandfrancis.com/using-third-party-material-in-your-article/">https://authorservices.taylorandfrancis.com/using-third-party-material-in-your-article/</a>. Please keep copies of all correspondence.

Article: The Contribution of Perceived Food Consumption Value on Destination Attractiveness and Revisit Intention

Journal: Journal of Culinary Science & Technology WCSC

Article ID: WCSC 2074331

Dear Sienny Thio,

We are delighted that you have chosen to publish your article in *Journal of Culinary Science & Technology*. I will be your Production Editor and will work with you to oversee the production of your article through to publication. My contact details are given at the end of this email.

• Please log in to CATS to complete your Author Publishing Agreement. Your user name and password are given below. If you have any questions on the process of completing your agreement, please contact me.

Proofs will be ready for you to check in approximately 7 working days and we would like you to return your corrections within 3 days. Please let me know if there will be any difficulty in meeting this schedule.

We will be sending proofs to you through our online proofing system. You will receive notification when your proofs are available and the link to access them from the email address: <a href="mailto:iproof@integra.co.in">iproof@integra.co.in</a>.

- You can check the status of your paper online through the CATS system at: https://cats.informa.com/PTS/in?ut= 218062FB0AD54FD5B2269C9261D375C0
- Your User Name is: thios9
- Your Password is: Thio7395\$\$ (You will be required to change this first time you log in)

#### Open Access

When you complete your Author Publishing Agreement you will also be asked whether you wish to make your article open access using our Open Select option. Articles published Open Select with Taylor & Francis typically receive 32% more citations\* and over 6 times as many downloads\*\* compared to those that are not published Open Select.

If you select the option to make your article open access you will receive an invoice for the article publishing charge (APC). Some funders mandate open access publishing and your research funder or institution may be able to cover the cost of the article publishing charge.

Find out more about publishing your article open access.

\*Citations received up to Jan 31st 2020 for articles published in 2015-2019 in journals listed in Web of Science®. 
\*\*Usage in 2017-2019 for articles published in 2015-2019.

#### F1000Research

We would like to inform you of an additional option to further increase the transparency of your research if you have data or software that underpins this article.

You can publish a data note or software tool article via F1000Research, now part of the Taylor & Francis Group, and use their rapid publication model to help ensure reproducibility and replicability of your research. These publications

are fully peer-reviewed and published open access, allowing you to tell the full story of your research.

Data notes are brief descriptions of scientific datasets that promote the potential reuse of research data and include details of why and how the data were created. Find out more.

Software tool articles allow you to describe new software you have created to support or conduct research in any field. Find out more.

• The DOI of your paper is: 10.1080/15428052.2022.2074331. Once your article has published online, it will be available at the following permanent link: https://doi.org/10.1080/15428052.2022.2074331.

Yours sincerely,

Sabari Ramakrishnan

Email:WCSC-production@journals.taylorandfrancis.com



Sienny Thio <sienny@petra.ac.id>

### Author corrections submitted for Manuscript ID: WCSC A 2074331

1 message

iauthorsupport@integra.co.in <iauthorsupport@integra.co.in>

Mon, May 9, 2022 at 3:02 PM

To: sienny@petra.ac.id

Cc: sabari.ramakrishnan@integra.co.in

Manuscript Title: WCSC - (The Contribution of Perceived Food Consumption Value on Destination

Attractiveness and Revisit Intention)

Manuscript DOI: 10.1080/15428052.2022.2074331

Journal: WCSC-Journal of Culinary Science & Technology

Date proof corrections submitted: 9 May 2022

Dear Sienny Thio,

This email confirms that you have submitted corrections to your proofs via the Taylor & Francis online proofing system. Your record of corrections are now available using the Taylor & Francis online proofing system.

#### Click here

If any of this information is incorrect, please contact the Production Editor: Sabari Ramakrishnan

Email: WCSC-production@journals.taylorandfrancis.com

We would be grateful if you could answer this very short questionnaire to provide feedback on how you found the online proofing process. It should take about 1-2 minutes to complete: http://www.surveygizmo.eu/s3/90026339/Taylor-Francis-Online-Correction-Tool-I

Thank you.

Yours sincerely,

Taylor & Francis Online Proofing Team

"In accordance with the requirement of any applicable Data Protection Laws, "By including any personal data in your response to this email, you are freely consenting to this being used and stored by the company for the purpose of service delivery. This email and any accompanying attachments is for the sole use of the intended recipient(s) and may contain confidential and privileged information. Any unauthorized review, use, disclosure, distribution, or copying is strictly prohibited. If you are not the intended recipient of this communication or received the email by mistake, please notify the sender and destroy all copies. Integra Software Services Pvt Ltd. reserves the right, subject to applicable local law, to monitor and review the content of any electronic message or information sent to or from its company allotted employee email address/ID without informing the sender or recipient of the message."



# **Journal of Culinary Science & Technology**



ISSN: (Print) (Online) Journal homepage: https://www.tandfonline.com/loi/wcsc20

# The contribution of perceived food consumption value on destination attractiveness and revisit intention

Sienny Thio, R. Jokom & D. C. Widjaja

To cite this article: Sienny Thio, R. Jokom & D. C. Widjaja (2022): The contribution of perceived food consumption value on destination attractiveness and revisit intention, Journal of Culinary Science & Technology, DOI: 10.1080/15428052.2022.2074331

To link to this article: <a href="https://doi.org/10.1080/15428052.2022.2074331">https://doi.org/10.1080/15428052.2022.2074331</a>

Published online: 11 May 2022.	
Submit your article to this journal 🗹	
Article views: 77	
View related articles 🗹	
View Crossmark data 🗹	





## The contribution of perceived food consumption value on destination attractiveness and revisit intention

Sienny Thio , R. Jokom, and D. C. Widjaja

Hotel Management Program, Petra Christian University, Surabaya, Indonesia

#### **ABSTRACT**

This study aims to examine the impact of food consumption values on the attractiveness of tourist destinations and revisit intentions of domestic tourists visiting a culinary destination in Indonesia. The survey data was collected from 462 Indonesian visitors who visited three gastronomic regions of Central Java (Jogjakarta, Solo, and Semarang). Partial Least-Squares Structural Equation Modeling (PLS-SEM) was performed to examine the relationship amongst the constructs. The results indicate that consumer's perceived consumption value has a significant effect on destination attractiveness and revisit intention. Moreover, the attractiveness of tourism destination has a direct and significant influence on revisit intention. The findings confirm the potential role of food in tourism as a development tool to promote a destination and to enhance tourists when visiting the destination. This study suggests the need of destination stakeholders to contribute to the development of local regions by promoting their food and destination uniqueness.

#### **ARTICLE HISTORY**

Received 25 August 2021 Revised 18 April 2022 Accepted 3 May 2022

#### **KEYWORDS**

Local food; consumption value; destination attractiveness; revisit intention

#### Introduction

One of the attractions for tourists while visiting a tourist site is its local food. During their stay, the majority will dine out (Guan & Jones, 2014). Local cuisine in a tourist destination might inspire the creation of new and exciting activities (Björk & Kauppinen-Räisänen, 2016). It can be observed in the enthusiasm and the eagerness of tourists in general to explore the local cuisine of one of the tourist destinations they visit, because the food can be one part of the unforgettable moments of the trip and enhance the whole experience (Guan & Jones, 2014). Consuming local food, on the other hand, results in a distinct and enjoyable experience (Quan & Wang, 2004). Tourists are becoming increasingly interested in taking special journeys to experience the native cuisine of a tourist site (Mitchell & Hall, 2003).

Local food has become an important component that shapes the overall tourist experience of a tourist destination (Almeida & Garrod, 2017). Moreover, tourist perceptions will influence their perceptions of the

destinations visited (Björk & Kauppinen-Räisänen, 2016). The better the tourist perception of local food from a destination, the better the perception of the destination as a whole. Tourists are more likely to visit a tourist destination that offers a diverse range of activities, such as sight-seeing, tasting local food, shopping, and playing (Pearce, 2005). Tourists who are willing to know about or familiar with local food may find a tourist destination more appealing to visit because of the attractiveness of its local food (Björk & Kauppinen-Räisänen, 2016). Identifying the value of local food from a tourist perspective and observing the impact of local food on tourists' views of a destination are critical for destination tourism development and marketing (Guan & Jones, 2014).

Despite the fact that many studies have been conducted to determine how local food consumption becomes the attraction of a destination, there are still few that analyze the contribution of domestic tourists' perception of consumption value on the attractiveness of destinations and revisit intentions specifically in culinary tourism destinations within that country. Understanding the domestic tourist perspective on local food and finding out how the destination becomes desirable to visit are essential to strategically develop and promote inbound culinary tourism. As such, this study intends to investigate how the perceived value experienced by domestic tourists affect destination attractiveness and revisit intention simultaneously. The results of this study contribute to the existing knowledge by investigating the effect of food consumption on the attractiveness of a destination which ultimately has an impact on tourists' eagerness to visit the destination particularly for domestic tourists. By investigating the relationships, it will allow destination operators or stakeholders to improve their gastronomic tourism to attract more tourists to visit the city.

Indonesia is a country in South East Asia with its rich culture and traditional ethnic food which has been one of the attractive tourist destinations. There are 1,340 different ethnics in Indonesia, 652 spoken local languages and more than 5,300 kinds of ethnic food ("Suku bangsa", 2017; Widiyanto, 2018; Andriani, 2013). The tourism in Indonesia has a significant role in the national Gross Domestic Product (GDP). It has contributed about 5.5% of the total national gross domestic product (Susanto, 2020). Meanwhile, Central Java Province as one of the most productive regions in Indonesia indicates that tourism has become one of the most prospective contributors on Central Java regional GDP. Tourism in Central Java, especially the domestic tourists, has contributed roughly 3.4% of the regional GDP and it is expected to contribute up to 7% in 2023 (Hafiyyan, 2019). Among the many tourist destinations in Central Java, Jogjakarta, Solo and Semarang are the most prospective ones to attract inbound tourists. As such, the researchers decided to use those three cities as the sample of this study.



#### Literature review

#### Local food consumption value

The theoretical framework of consumption value was first developed by Shet, et al. (1991) which was then widely developed in various contexts including in the field of hospitality and tourism to examine consumer preferences in buying particular products. Sheth et al. (1991) proposed multiple dimensions of consumption value, namely functional, social, emotional, epistemic, and conditional value. Choe and Kim (2019) postulated that consumption value in the context of manufactured and non-manufactured product are different due to the characteristics of the industry.

Local food is one of the major attractions of a tourist destination for travelers. Authentic and delicious food are considered as a driving force for tourists to visit a destination that will create an overall impression of a holiday destination (Brokaj, 2014; Karim & Chi, 2010). As such, the linking between food and tourism are deemed to be essential. The consumption of local food is important to build the whole tourist experience (Kandampully, Zhang, & Jaakkola, 2018). In other words, food can serve as a motivator for people taking the trip (Quan & Wang, 2004) and might become one of the exciting activities for tourists on vacation (Ryan, 1997). The real taste of local food enjoyed by the tourists can be classified as cultural tourism attraction that enhances the overall experience of the trip (Giampiccoli & Kalis, 2012) and plays a major role in distinguishing tourist destinations to visit (Okumus, Okumus, & McKercher, 2007). Therefore, it is unsurprising that an increasing number of people are traveling just to enjoy food. Several studies have been undertaken to measure food consumption value of tourists and to investigate factors that influence consumption of local food in a destination (Choe & Kim, 2019; Kim & Eves, 2012; Kim & Lee, 2017; Kim Choe, et al., 2018; Mak, Lumbers, Eves, & Chang, 2012). The food consumption value tends to have many different elements compared to the other products or services (Dagevos & van Ophem, 2013).

In-depth measurements were conducted by Choe and Kim (2019) to identify the consumption value of local food to determine tourists' behavior and experiences when consuming local food in a destination. They tested the theory of consumption value to examine whether it can be applied in a food tourism destination and then develop a multidimensional value scale to measure food consumption value perceived by foreign tourists when visiting a holiday destination. The first is the functional utilitarian value associated with the food selection (Kim, Choe, & Lee, 2018; Kim, Tang, & Bosselman, 2018) in which tourists evaluate it from three aspects of functional value when enjoying the local food, namely taste/quality value, price value, and health value (Kim & Eves, 2012). Moreover, Kim and Eves (2012) stated that the functional aspects provided by the local food itself become the basic element

for tourists when visiting a destination. Traditionally, functional value has been deemed to be the main reason in influencing consumer decision-making (Williams & Soutar, 2009).

The second is the *emotional value*, which refers to the pleasure and satisfaction experienced when eating food (Kim & Eves, 2012). Enjoying local food in a new destination may provide a different emotional experience, which builds tourists' attitudes on a destination and ultimately encourages them to revisit the destination (Sanchez, Callarisa, Rodriguez, & Moliner, 2006). Thus, the emotional value provides great benefits through the experience of enjoying the local food which is different from the food at his or her place of origin (Choe & Kim, 2019).

The third is the *prestige value*, which refers to social image that occurs when eating at an expensive restaurant, which might be associated with a higher social status (Kim & Lee, 2017). Different or special local food can motivate tourists to increase status and prestige (Mak et al., 2012). Trying local food gives travelers a higher sense of social prestige and they are pleased to share their experience of eating local food with their friends after their trip (Chang, Kivela, & Mak, 2010).

The fourth is the *interaction value*, which emphasizes on the importance of togetherness and social interaction with friends and relations/ colleagues/ associates for tourists to enjoy food (Goolaup & Mossberg, 2017). Social interactions among family members, food providers, and consumers are deemed to be valuable while eating (Williams, Germov, Fuller, & Freij, 2015). Socializing with loved ones is an essential element during vacation as it provides an opportunity to interact one another (Williams & Soutar, 2009).

The last is the *epistemic value* which occurs when local food becomes the primary medium for appreciating the culture of a destination (Bardhi, Ostberg, & Bengtsson, 2010). Tourists who use chopsticks to enjoy a meal after visiting Hong Kong, for example, can contribute *epistemic value*, allowing them to accumulate cultural capital (Mak et al., 2012) and effectively absorb the local culture (Björk & Kauppinen-Räisänen, 2016). Understanding domestic tourists' perceived value of local food consumption is useful for destination marketers to provide and promote better products and services to tourists.

#### **Destination attractiveness**

Hu and Ritchie (1993) stated that "travel destination attractiveness reflects the feelings, beliefs, and opinions that an individual has about a destination's perceived ability to provide satisfaction in relation to his or her special vacation needs" (p. 25). In other words, a destination will be more attractive for tourists, when the destination can satisfy the vacation needs of individual and ultimately make the destination as his or her selected holiday destination. The

destination should be able to provide benefits to travelers (Mayo & Jarvis, 1981). Consuming food in a destination may create unique experience and shape the image of the destination (Karim & Chi, 2010).

The role of food in destination selection and tourist consumption has led to the increased culinary tourism growth, which offers high-quality local products (Gaztelumendi, 2012). In addition, tourists who enjoy culinary-related activities will engage in other tourism activities such as visiting historical sites and participating in outdoor activities that benefit the local economy (Gilmore, 2015). Food can be considered as one of the main factors that determine the tourist experience of a destination (Almeida & Garrod, 2017). The consumption value offered by local food can be used for promoting culinary tourism destinations (Choe & Kim, 2019). Tourist perceptions of local food have a significant impact on their perceptions of destinations (Guan & Jones, 2014). Tourist participation in local food consumption has a direct effect on the attractiveness of the destination. Therefore, eating local food can be regarded as a tourist activity from a destination, as this activity influences not only the tourist's selection of a destination but also their perception of the destination.

Local food has the potential to be the major attraction with a high selling value among many destinations (Okumus, Kock, Scantbury, & Okumus, 2013). Local food specialties from a destination can be exploited as an attraction to entice tourists to return (Harrington, Ottenbache, & Löwenhagen, 2015). This is due to the fact that each destination's food and cultural products are unique and difficult to duplicate by other destinations (Horng & Tsai, 2010). Local products including food and the intention in revisiting to a destination are complement one another (Alderighi, Bianchi, & Lorenzini, 2016). Food selection is an essential attribute for tourists when they perceive the attractiveness of a destination, as revealed by Remmington and Yusel (1998), and this might be an important reason why they return to the destination. Interesting local food has its own charm to influence the decisions of a tourist while selecting and determining their holiday destination (Karim & Chi, 2010). In other words, the more local food or products you consume, the more likely you urge to revisit the destination.

#### **Revisit intention**

Revisit intention is derived from the repurchase construct which defined as customers' decision and willingness to attach in upcoming activities with a service operator (Hume, Mort, & Winzar, 2007). According to Chen and Tsai (2007), revisit intention can be defined as "visitor's judgment about the likeliness to revisit the same destination" (p.1116). Thus, it is essential to identify the elements that make a destination attractive in order to draw more tourists to visit a destination.

Tourists are most likely to make a repeat visitation and spend more in a destination if their expectation are met with the service quality they receive (Quintal & Polczynski, 2010). Tourists' perceptions of their prior trip experiences can be a driver of their travel intention (Horng, Liu, Chou, & Tsai, 2012). Spark et al. (2003) in their study from the Australian population when visiting a wine tourist region found out that individual's attitudes in his or her past experiences and perceived behavior control have a direct and significant effect on tourist intention to visit. Accordingly, Alderighi et al. (2016) using Italians as their sample study confirmed that tourist experience of local food product has a direct and positive effect on the intention to revisit the destination. Tourist appreciation for a local food specialty followed by a positive image and strong identity of the place of origin will encourage tourists to return to the destination. In addition, the lower risks perceived by tourists in their holiday destination can also create a safety image of the place which finally influence their return to the destination (Kozak, Crotts, & Law, 2007).

Several previous studies have revealed that the attractiveness of a destination can encourage tourists' interest in visiting a destination (Alderighi et al., 2016; Guan & Jones, 2014; Harrington et al., 2015; Horng & Tsai, 2010; Okumus et al., 2013). However, little attention has been given to the correlation between local food, attractiveness of a destination, and the intention to visit simultaneously. Therefore, the researchers find an intriguing study gap that needs to be filled, particularly in the context of Indonesian domestic tourists' favorite culinary tourism destinations.

#### Research model and hypotheses

The present study measures local food consumption value developed by Choe and Kim (2019) and its effect on destination attractiveness and visit intention simultaneously. The analysis involves testing the relationship between perceived value of local food consumption and destination attractiveness; perceived value of local food consumption and revisit intention; as well as destination attractiveness and intention to revisit. Based on the literature reviews discussed, the hypotheses are formulated as follows:

Hypothesis 1. Perceived value of food consumption has a positive effect on destination attractiveness

Hypothesis 2. Destination attractiveness has a positive effect on the intention to revisit

Hypothesis 3. Perceived value of food consumption has a direct effect on revisit intention

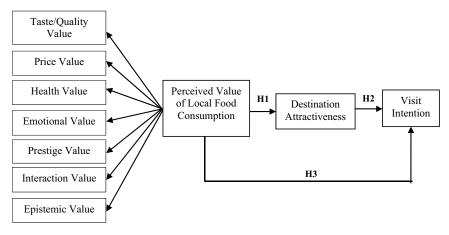


Figure 1. Research model.

A conceptual model framework was designed for this study to examine the relationships between hypotheses as represented in Figure 1.

revisit of domestic tourists to gastronomic destinations in Indonesia. Specifically, the first section dealt with the socio-demographic profile of respondents such as gender, age groups, education levels, hometown, and occupation. The second section assessed the perception of domestic tourists' local food consumption values which were divided into seven dimensions, namely taste/quality, price, health, emotional, prestige, interaction, and epistemic value which were adopted directly from Choe and Kim (2019), the third section evaluated the attractiveness of destination which the items were derived from Guan and Jones (2014), and the final section examined tourists' intentions to visit a destination from Horng et al. (2012). The respondents were asked to indicate their answers using a 7-point Likert scale as the measurement scale ranging from 1 (strongly disagree) to 7 (strongly agree).

Since the population of this study was Indonesian domestic tourists, the questionnaire was translated into Indonesian to assist respondents in comprehending and understanding the questions provided. In early December 2020, a pilot study was conducted by distributing the questionnaires randomly to ensure that all the question items had good validity and reliability. The face and content validity of the questionnaires were conducted by testing it on a small sample of tourists (n = 30) and inviting comments from several participants. Based on the result of the pilot study, the two questions represented interaction value were refined. The questions "My friendship or kinship with my travel companion has increased while eating Hong Kong food together" and "Eating Hong Kong food helps me interact with the people I travel with" were modified into "Relationships with family/friends who go with me become more intimate when enjoying the culinary specialties of Solo"

and "It's easier for me to interact with the people I go with when enjoying Solo's culinary specialties", respectively. After making a minor correction, the final version of the questionnaire was developed.

#### **Data collection**

In terms of data collection, this study used the purposive sampling technique to ensure that the sample data matched the aims of the study. In the questionnaire, screening questions were performed at each destination to guarantee that respondents who were not originating from the destination. Moreover, considering the travel restriction regulation from the government during Covid-19 pandemic, the researchers decided that respondents of this study should have experienced local food in their destination in the last two years (January 2019 - December 2020). The researchers selected three cities in Central Java, namely Jogjakarta, Solo, and Semarang which are commonly referred to as "Joglosemar." The three cities were selected because they are close geographically and are popular culinary tourism destinations for Indonesians, particularly those on the Island of Java.

Online questionnaire using Google Forms was distributed to respective respondents who are friends, relatives, colleagues, or acquaintances of the researchers and four research assistants by sending the survey link via e-mail, WhatsApp, Line, direct message in Instagram and instant messenger. Before sending the link, the potential respondents were approached personally to ensure that the respondents meet the criteria. The data collection was carried out between January and February 2021. A total of 559 responses were collected through the online survey, of which 462 surveys were valid for this study (151 visitors to Jogjakarta, 150 visitors to Solo, and 161 visitors to Semarang) and used further for the main survey.

#### **Data analysis**

A structural equation modeling using Partial Least Square (PLS) technique was employed to analyze the data (i.e., using SmartPLS version 3). Given this, a two-step approach (Anderson & Gerbing, 1988) was used to check measurement fit prior to structural fit testing the hypothesized relationships. In the first step, both convergent and discrimant validity were ensured to confirm unidimensionality of measurements, followed by composite reliability assessments for internal consistency. Prior to testing the hypotheses, a multicollinearity test was first established and analysis of R Square and Stone-Geisser's Q Square (Geisser, 1975; Stone, 1974) were analyzed to assess model's predictive accuracy and relevance, respectively. Finally, a significance testing using 5000 bootstrap resampling was used to substantiate or reject research hypotheses.



#### Findings and discussion

#### **Profile of respondents**

The respondents of this study were domestic tourists who have traveled to a destination survey (Jogjakarta, Solo, and Semarang) in Indonesia which areas are nearby. The 462 respondents in this study were sorted into three groups depending on their perceived destinations: Yogyakarta had 151 respondents (32,7%), Solo had 150 respondents (32,5%) dan Semarang had 161 respondents (34,8%). Female respondents made up 58% of the sample and roughly 49% were university graduates. 59% of the respondents were between the ages of 17 and 25, while 18% were between the ages of 26 and 35. Most of the respondents were students (48,5%), business owners (21%), and employees (18%) were from East Java (56%), followed by Central Java (17%) and West Java (11%). Regarding the frequency to visit the destinations in the last 2 years, 54% of the respondents were visiting once and 30% were 2-4 times. The most common purpose for visiting was for leisure or vacation (60%), followed by visiting family/relative/friends (21%), and business trips (12%).

#### Measurement fit

The measurement properties resulting from PLS Algorithm are summarized in Table 1. Factor loadings, average variance extracted (AVE), composite reliability (CR), and Cronbach's Alpha assessments are performed to assess convergence validity of each construct (Hair, Hult, Ringle, & Sarstedt, 2017). The results confirmed convergence validity and internal consistency reliability of each construct in their respective cutoff values of AVE (>0.50) and CR (>0.70) (Hair et al., 2017). From Table 1, it can be seen that the AVE values were ranged from 0.586 to 0.879, all composite reliability and Cronbach's alpha scores were far exceeded the threshold which were between 0.845 and 0.956. These results indicated measurement fit for each construct under evaluation.

From Table 1, it can be observed that feeling excited when eating out enjoying the local food in a particular destination is a leading indicator of perceived consumption value (factor loading = 0.807). Interaction with fellow travelers has improved (factor loading = 0.714) and curiosity about the uniqueness of local food (factor loading = 0.704) also contributed highly to the establishment of perception of local food values. This could be due to the fact that when people go on vacation, they prefer to plan a trip and make it an expected activity, resulting in feelings of pleasure and excitement. Especially if the trip is taken with fun-loving family and friends. In addition, it is interesting to find out that respondents' perceptions of the value for money of local food consumed is the lowest, indicating that the price of food is not an essential factor for visitors when visiting a destination to enjoy food. It could happen

Table 1. Results summary for reflective measurement model.

Measurement Items	Loadings	AVE	Composite Reliability	Cronbach 's Alpha
Epistemic Value (EPV)				
EPV1.Seek out more information about the Local food.	0.659			
EPV2.More curious about the local food.	0.704			
EPV3.Good opportunity to learn new things.	0.640			
EPV4.Willing to try more diverse local food.	0.684			
EPV5.Knowledge of local culture has increased.	0.530			
EPV6.Learn Local dining habits	0.445	0.586	0.907	0.950
Emotional Value (EV)				
EV1.Eating local food makes me feel happy	0.747			
EV2.Eating local food gives me pleasure	0.746			
EV3.Eating local food changes my mood positively	0.734			
EV4.Eating local food fascinates me	0.781			
EV5.Eating local food makes me crave it	0.730			
EV5.Eating local food makes me feel excited	0.807			
Health Value (HV)				
HV1.Local food is Hygienic	0.626			
HV2. Local food makes me healthy	0.588			
HV3. Local food is safe	0.651			
HV4. Local food provides good nutrition	0.668			
Interaction Value (IV)				
IV1.	0.711			
Relationships with family/friends become more intimate				
IV2.	0.714			
It's easier to interact with the people I go with				
Price Value (PI)				
PI1. Local food is reasonably priced	0.433			
Pl2. Local food offers value for money	0.485			
Prestige Value (PV)	01.100			
PV1.Eating local food gives a chance to show off Local food	0.685			
experiences	0.000			
PV2. Higher social status when eating well-known local food.	0.588			
PV3.Worthwhile to share pictures of Local food experiences to	0.669			
others.	0.002			
PV4. Eating well-known local food gives prestige.	0.606			
Taste Value (TV)	0.000			
TV1.Local food provides a variety ingredient.	0.573			
TV2. Local food provides good quality ingredients	0.627			
TV3.Local food provides appealing flavors.	0.653			
TV4.Local food is tasty.	0.579			
TV5.Local food provides a high standard of quality.	0.629			
Destination Attractiveness (DA)	0.027			
DA1. The destination has high attractiveness.	0.877	0.763	0.906	0.845
DA2. The destination has high attractiveness.  DA2. The expectations of the destination have been met.	0.853	0.703	0.300	0.043
•	0.853 <b>0.891</b>			
DA3. Appealed by the destination  Travel Intention (TI)	U.071			
TI1.After the pandemic of Covid-19 is over, I may revisit the	0.937	0.879	0.956	0.931
•	0.937	0.0/9	0.930	0.931
destination for culinary tourism.	0.040			
TI2. After the pandemic of Covid-19 is over, I plan to revisit the	0.940			
destination for culinary tourism.	0.935			
TI3.I wish to revisit the destination for culinary tourism.	0.935			

since food prices in culinary hotspots such as Yogyakarta, Solo, and Semarang are regarded acceptable and affordable to food tourists, therefore price is not an issue when consuming local food.

Table 2 shows the moderate discriminant validity assessment (i.e., Fornel-Larcker criterion), which substantiated the result of the HTMT criterion. All the values of AVE were used to assess the discriminant validity of all constructs



Table 2. Discriminant validity

	Local Food Consumption Value	Destination Attractiveness	Visit Intention
Fornell-Larcker Criterion			
Local Food Consumption Value	0,766		
Destination Attractiveness	0,742	0,874	
Visit Intention	0,705	0,698	0,937
Heterotrait-Monotrait Ratio			
Local Food Consumption Value			
Destination Attractiveness	0,821		
Visit Intention	0,733	0,782	

by comparing AVE scores with the squared correlations (R<sup>2</sup>) between constructs (Fornell & Larcker, 1981). The results indicated that all the AVE for the three constructs were greater than the variance explained between constructs and Heterotrait and Monotrait (HTMT) ratio do not violate the threshold value of 0.85 (Hair et al., 2017), ensuring a satisfactory level of discriminant validity. A consecutive HTMT test through bootstrapping routine also substantiated discriminant validity.

#### Structural fit

The proposed structural model was tested to examine the causal relationship between constructs and to test the hypotheses. Prior to this, a multicollinearity assessment through Variance Inflation Factor (VIF) criterion was ensured and the results showed no multicollinearity issues (VIF < 5) (Hair et al., 2017). In verifying the structural relationships among variables (bootstrap routine, 5000 resampling, two-tailed), we first assessed both the model's predictive accuracy and relevance. Table 3 showed that the effect of Consumption Value on Destination Attractiveness and the combined effects of Consumption Value and Destination Attractiveness on Travel Intention were moderate. In addition, all the predictors for destination attractiveness and The significance of

**Table 3.** Model's predictive accuracy and relevance.

	R Square (R <sup>2</sup> )	Q Square (Q <sup>2</sup> )
Destination Attractiveness (DA)	0.550	0.415
Travel Intention (TI)	0.565	0.491

**Table 4.** Path coefficients among constructs.

	Path Coefficients	t Values	p Values	Decision
Consumption Value -> Destination Attractiveness	0.742	29.104***	0.000	Supported
Consumption Value -> Travel Intention	0.416	7.957***	0.000	Supported
Destination Attractiveness -> Travel Intention	0.390	7.240***	0.000	Supported

 $<sup>0.0 &</sup>gt; q^{***}$ 

the path coefficient was estimated for hypothesis testing. Table 4 shows that all structural path estimates were significant, and all hypotheses were statistically accepted at p < .01.

Travel intentions were deemed to be relevant given above zero Q Square value.

Hypothesis 1 was tested by examining the path coefficient between "perceived value of local food consumption" and "destination attractiveness" (t = 29.104, p < .01). The results show that there is a significant effect of food consumption value perceived by domestic tourists on destination attractiveness, supporting H1. Tourists who perceived high value when eating local food in a destination were likely to create the attractiveness of the destination. In other words, the attractiveness of a destination will also be determined by its local food. This finding is consistent with previous studies (Guan & Jones, 2014; Harrington et al., 2015; Karim & Chi, 2010; Okumus et al., 2013) which stated that local food has the potential to increase the attractiveness of a destination that is visited. Culinary entrepreneurs can exploit the uniqueness of their local food to make a destination become attractive particularly for tourists who are food enthusiasts and like to try new things. Tourists do not merely spend their time eating when they visit a destination, they also visit other destinations, and the positive perception of the local food consumed makes this destination more appealing to visit.

In addition, Hypothesis 2 was tested by examining the path coefficient between "destination attractiveness" and "visit intention" (t = 7.420, p < .001). The results show that destination attractiveness has a positive and significant effect on tourists' visit intention, supporting H2. The more attractive the destination, the more intention of tourists to visit the destination. This result is the same as our expectation because a number of previous studies show that if a destination is attractive and memorable for tourists, it will generate more intention of tourist to visit the destination (Alderighi et al., 2016; Guan & Jones, 2014; Horng & Tsai, 2010; Okumus et al., 2013). The findings of this study have confirmed previous studies regarding the significant relationship between destination attractiveness and revisit intention. Tourists are more likely to revisit to a destination that is memorable, appealing, and offers an unforgetF experience.

Finally, hypothesis 3 was tested by examining the path coefficient between "perceived value of local food consumption" and "visit intention" (t = 7.957, p < .001). The results reveal that tourists who perceived high values of local food have a positive attitude toward the destination and most likely to visit the destination in the future, thereby supporting H3. The effect of local food consumptions on revisit intention has been revealed in other studies (Alderighi et al., 2016; Harrington et al., 2015). High appreciation of local food consumed by domestic tourists has a positive and direct influence on the intention to visit



without destination attractiveness as a mediating variable. It demonstrates that if a destination is unique in its local food, it will directly have an impact on the interest in visiting (Alderighi et al., 2016). This study reveals that emphasizing on the attractiveness of a destination and the uniqueness of local food can increase the attraction of a destination and tourists' desire to revisit.

#### Conclusions

This study investigates the contribution of tourist's perceived consumption value on destination attractiveness and intention to visit the destination for food tourism. The attractiveness of a destination and the intention to revisit to a culinary destination can be shaped by building a positive view on the local food consumption.

The findings show the importance of destination stakeholders to improve the gastronomic tourism by making the destination or the city become more attractive for domestic tourists. The findings provide some implications for academics and practitioners. The role of food in tourism is potential to be considered as a development tool to promote a destination. The empirical results can be an enhanced understanding to confirm the relationship of perceived food consumption value, destination attractiveness, and visit intention of Indonesian domestic tourists. For food business practitioners, this study provides better understanding on how the role of gastronomic tourism attracts more tourists and improves the uniqueness of food to enchance tourists' experience when visiting the destination. The destination will be more attractive for domestic tourists when they perceive food consumption value positively. In addition, this study also suggests destination stakeholders to contribute to the development of local regions by promoting their food and destination uniqueness, such as organizing food festival or food culture event to attract more visits.

The findings of the study also indicate that domestic tourists are likely to consider that a destination is attractive and are willing to revisit in the future when they perceive high emotional value, interaction value, epistemic value, prestige value, health value, taste value, and price value of the local food that they consume. They expect to experience the excitement of tasting and enjoying the local food. The excitement coming from the unique and authentic taste of the local food as well as the unique way of food presentation. This is part of the emotional value that tourists look for when consuming local food. In this case, it is very important for local food providers to maintain the authentic taste of the food as well as the traditional way of presenting and serving the food as it can be a unique selling point that domestic tourists expect to get. Moreover, providing a comfortable and cozy dining area is also important because tourists expect to interact comfortably while enjoying the local food. Besides the dining area, the local food providers should also provide

information about the history of certain specialty local food, how it is cooked as well as the ingredients, either at the dining area or on social media to attract tourists to come.

The study findings also suggest that local food is a good selling point of a tourist destination. Therefore, in order to promote a tourist destination, the local government needs to promote the local food in a destination by stressing on each of the consumption values that tourists can get from consuming local food in a particular destination. Since the local government of central Java is planning to boost the number of the domestic tourists, it is suggested that the government promote the destination by promoting the local food. In this case, the government needs to support and encourage local restaurants or food providers to design menus that are fascinating and are accepted on the palate of Indonesians to attract Indonesian tourists to visit these culinary destinations. Furthermore, destination marketers need to take advantage of these tourists' gastronomic opportunities in order to entice them to visit other tourist destinations, which in turn can increase tourist visit to the area.

This paper is an initial attempt to examine local food consumption and its relationship to destination attractiveness and tourists' intentions to visit Yogyakarta, Solo, and Semarang. The main limitation of this study is the twoyear time for participants to consume local cuisine in those destinations. This is due to the Covid-19 pandemic, which has significantly reduced domestic tourist visits to the destinations. Thus, the next study should be undertaken when the Covid-19 pandemic is over to confirm the result of this current study with shortened consumption time. Additional research should be conducted to employ more diverse regions which are also culinary tourism destinations for Indonesian people, such as Bali and Makassar. The current study only identified the local tourists' perspectives as the study sample most of whom are young people with an age of 17-25 years, which may not be generalized to all ages and may not provide a complete picture of the contribution of local food consumption to destination image and attractiveness. Future study is suggested to carry out an investigation from foreign tourists' perspectives toward local food experiences when visiting Indonesia. Moreover, adding more dimensions such as tourist satisfaction in the research model might provide a more comprehensive picture.

#### Acknowledgments

The authors would like to thank Institute for Research and Community Service of Petra Christian University for financial support.

#### Disclosure statement

No potential conflict of interest was reported by the author(s).



#### **Funding**

This work was supported by the Institute for Research and Community Service of Petra Christian University [03/HB-PENELITIAN/LPPM-UKP /X/2020].

#### **ORCID**

Sienny Thio http://orcid.org/0000-0001-9432-2841

#### References

- Alderighi, M., Bianchi, C., & Lorenzini, E. (2016). The impact of local food specialities on the decision to (re)visit a tourist destination: Market-expanding or business-stealing? Tourism Management, 57, 323-333. doi:10.1016/j.tourman.2016.06.016
- Almeida, A., & Garrod, B. (2017). Experiences with local food in a mature tourist destination: The importance of consumers' motivations. Journal of Gastronomy and Tourism, 2(3), 173-187. doi:10.3727/216929717X14870140201116
- Anderson, J., & Gerbing, D. (1988). Structural equation modeling in practice: A review and recommended two-step approach. Psychological Bulletin, 103(3), 411-423. doi:10.1037/ 0033-2909.103.3.411
- Andriani, D. (2013). "Kuliner Indonesia, potensi masakan nusantara di pasar dunia" (August 22, Bisnis.com. Retrieved February 6, 2022, from https://entrepreneur.bisnis.com/ read/20130822/263/158136/kuliner-indonesia-potensi-masakan-nusantara-di-pasar-dunia
- Bardhi, F., Ostberg, J., & Bengtsson, A. (2010). Negotiating cultural boundaries: Food, travel and consumer identities. Consumption Markets & Culture, 13(2), 133-157. doi:10.1080/ 10253860903562148
- Björk, P., & Kauppinen-Räisänen, H. (2016). Local food: A source for destination attraction. International Journal of Contemporary Hospitality Management, 28(1), 177–194. doi:10.1108/IJCHM-05-2014-0214
- Brokaj, M. (2014). The impact of the gastronomic offer in choosing tourism destination. Academic Journal of Interdisciplinary Studies, 3(2), 249-258. doi:10.5901/ajis.2014.v3n2p249
- Chang, R. C. Y., Kivela, J., & Mak, A. H. N. (2010). Food preferences of Chinese tourists. Annals Tourism Research, 37(4), 989-1011. doi:10.1016/j.annals.2010.03.007
- Chen, C., & Tsai, D. (2007). How destination image and evaluative factors affect behavioural intentions. Tourism Management, 28(4), 1115-1122. doi:10.1016/j.tourman.2006.07.007
- Choe, J. J., & Kim, S. S. (2019). Development and validation of a multidimensional tourist's local food consumption value (TLFCV) scale. International Journal of Hospitality Management, 77, 245–259. doi:10.1016/j.ijhm.2018.07.004
- Dagevos, H., & van Ophem, J. (2013). Food consumption value: Developing a consumer centred concept of value in the field of food. British Food Journal, 115(10), 1473-1486. doi:10.1108/BFJ-06-2011-0166
- Fornell, C., & Larcker, D. F. (1981). Evaluating structural equation models with unobservable variables and measurement error. *Journal of Marketing Research*, 18(1), 39–50. doi:10.1177/ 002224378101800104
- Gaztelumendi, I. (2012). Global trends in food tourism. Retrieved 20 July 2021. WTO World Tourism Organization, Madrid, Spain. Retrieved from https://webunwto.s3.eu-west-1.ama zonaws.com/s3fs-public/2019-09/food\_tourism\_ok.pdf
- Geisser, S. (1975). The predictive sample reuse method with applications. Journal of the American Statistical Association, 70(350), 320-328. doi:10.1080/01621459.1975.10479865



- Giampiccoli, A., & Kalis, J. H. (2012). Tourism, food, and culture: Community-based tourism, local food, and community development in Mpondoland. Culture, Agriculture, Food and Environment, 34(2), 101–123. doi:10.1111/j.2153-9561.2012.01071.x
- Gilmore, J. (2015). The Rise of food tourism. Retrieved from https://ontarioculinary.com/therise-of-food-tourism-trend-report.
- Goolaup, S., & Mossberg, L. (2017). Exploring the concept of extraordinary related to food tourists' nature-based experience. Scandinavian Journal of Hospitality and Tourism, 17(1), 27-43. doi:10.1080/15022250.2016.1218150
- Guan, J., & Jones, D. L. (2014). The contribution of local cuisine to destination attractiveness: An analysis involving Chinese tourists' heterogeneous preferences. Asia Pacific Journal of Tourism Research, 20(4), 416-434. doi:10.1080/10941665.2014.889727
- Hafiyyan (2019). "Sektor pariwisata diharapkan dongkrak ekonomi jateng" (November 19, 2019). Bisnis.com. Retrieved from https://semarang.bisnis.com/read/20191119/536/ 1172180/sektor-pariwisata-diharapkan-dongkrak-ekonomi-jateng#:~:text=Dalam
- Hair, J. F., Jr., Hult, G. T. M., Ringle, C., & Sarstedt, M. (2017). A primer on partial least squares structural equation modeling (PLS-SEM) (2nd ed.). Thousand Oaks, CA: Sage Publications.
- Harrington, R. J., Ottenbacher, M., & Löwenhagen, N. (2015). Are culinary and hospitality service attributes key predictors of returning visits for culinary tourism locations? Journal of Gastronomy and Tourism, 1(1), 45–55. doi:10.3727/216929715X14298190828877
- Horng, J. S., Liu, C. H., Chou, H. Y., & Tsai, C. Y. (2012). Understanding the impact of culinary brand equity and destination familiarity on travel intentions. Tourism Management, 33(4), 815–824. doi:10.1016/j.tourman.2011.09.004
- Horng, J. S., & Tsai, C. T. S. (2010). Government websites for promoting East Asian culinary tourism: A cross-national analysis. Tourism Management, 31(1), 74-85. doi:10.1016/j. tourman.2009.01.009
- Hu, Y. & Ritchie, J. (1993). Measuring destination attractiveness: A contextual approach. Journal of Travel Research, 32(2), 25–34. doi: 10.1177/004728759303200204
- Hume, M., Mort, G., & Winzar, H. (2007). Exploring repurchase intention in a performing arts context: Who comes and why do they come back? International Journal of Non-profit and Voluntary Sector Marketing, 12(2), 815–824. doi:10.1002/nvsm.284
- Kandampully, J., Zhang, T., & Jaakkola, E. (2018). Customer experience management in hospitality: A literature synthesis, new understanding and research agenda. International Journal of Contemporary Hospitality Management, 30(1), 21-56. doi:10.1108/IJCHM-10-2015-0549
- Karim, S. A., & Chi, C. G.-Q. (2010). Culinary tourism as a destination attraction: An empirical examination of destinations' food image. *Journal of Hospitality Marketing and Management*, 19(6), 531–555. doi:10.1080/19368623.2010.493064
- Kim, S., Choe, J., & Lee, S. (2018). How are food value video clips effective in promoting food tourism? Generation Y versus non-Generation Y. Journal of Travel & Tourism Marketing, 35(3), 377–393. doi:10.1080/10548408.2017.1320262
- Kim, Y. G., & Eves, A. (2012). Construction and validation of a scale to measure tourist motivation to consume local food. Tourism Management, 33(6), 1458-1467. doi:10.1016/j. tourman.2012.01.015
- Kim, J. J., & Lee, A. J. (2017). A study on the effect of consumption value with planned behavior theory on purchase intention of the consumers of the Michelin-starred restaurant in Seoul. Food Service Industry Journal, 13(3), 171–190.
- Kim, E., Tang, L. R., & Bosselman, R. (2018). Measuring customer perceptions of restaurant innovativeness: Developing and validating a scale. International Journal of Hospitality Management, 74, 85–98. doi:10.1016/j.ijhm.2018.02.018
- Kozak, M., Crotts, J., & Law, R. (2007). The impact of the perception of risk on international travelers. International Journal of Tourism Research, 9(4), 233-242. doi:10.1002/jtr.607



- Mak, A. H. N., Lumbers, M., Eves, A., & Chang, R. C. Y. (2012). Factors influencing tourist food consumption. International Journal of Hospitality Management, 31(3), 928-936. doi:10.1016/j.ijhm.2011.10.012
- Mayo, E. J., & Jarvis, L. P. (1981). The psychology of leisure travel. Effective marketing and selling of travel services. Boston, Massachusetts, USA: CBI. Publishing Company.
- Mitchell, R., & Hall, M. C. (2003). Consuming tourist: Food tourism consumer behaviour. In M. C. Hall, L. Sharples, R. Mitchell, N. Macionis, & B. Cambourne (Eds.), Food tourism around the world: Development, management and markets (pp. 60-80). New York, USA: Butterworth-Heinemann.
- Okumus, F., Kock, G., Scantbury, M., & Okumus, B. (2013). Using local cuisines when promoting small Caribbean Island destinations. Journal of Travel and Tourism Marketing, 30(4), 410–429. doi:10.1080/10548408.2013.784161
- Okumus, B., Okumus, F., & McKercher, B. (2007). Incorporating local and international cuisines in the marketing of tourism destinations: The cases of Hong Kong and Turkey. Tourism Management, 28(1), 253-261. doi:10.1016/j.tourman.2005.12.020
- Pearce, P. (2005). Tourist behaviour: Themes and conceptual schemes. Clevedon, UK: Channel View Publications.
- Quan, S., & Wang, N. (2004). Toward a structural model of the tourist experience: An illustration from food experiences in tourism. Tourism Management, 25(3), 297-305. doi:10.1016/S0261-5177(03)00130-4
- Quintal, V. A., & Polczynski, A. (2010). Factors influencing tourists' revisit intentions. Asia Pacific Journal of Marketing and Logistics, 22(4), 554-578. doi:10.1108/13555851011090565
- Remmington, M., & Yuksel, A. (1998). Tourist satisfaction and food service experience: Results of an empirical investigation. Anatolia, 9(1) 9686958, 37-57. doi:10.1080/13032917.1998.
- Richards, (2012). Food and the tourism experience. WTO World Tourism Organization, Madrid, Spain. Retrieved from https://webunwto.s3.eu-west-1.amazonaws.com/s3fs-public /2019-09/food\_tourism\_ok.pdf
- Ryan, C. (1997). The tourist experience: The new introduction. London, UK: Cassell.
- Sanchez, J., Callarisa, L., Rodriguez, R., & Moliner, M. (2006). Perceived value of the purchase of a tourism product. *Tourism Management*, 27(3), 394–409. doi:10.1016/j.tourman.2004.11.007
- Sheth, J. N., Newman, B. I., & Gross, B. L. (1991). Consumption values and market choices: Theory and Applications. Cincinnati, Ohio: South-Western Pub.
- Sparks, B., Bowen, J., & Klag, S. (2003). Restaurants and the tourist market. *International Journal* of Contemporary Hospitality Management, 15(1), 6–13. doi:10.1108/09596110310458936
- Stone, M. (1974). Cross-validatory choice and assessment of statistical predictions. *Journal of* the Royal Statistical Society, 36(2), 111–147.
- Suku Bangsa (December 3, 2017). "Portal Informasi Indonesia." Retrieved from https://indo nesia.go.id//profil/suku-bangsa/kebudayaan/suku-bangsa?lang=1
- Susanto, V. Y. 2020 Sepanjang 2019, Devisa Sektor Pariwisata Mencapai Rp 280 Triliun https:// nasional.kontan.co.id/news/sepanjang-2019-devisa-sektor-pariwisata-mencapai-rp-280-triliun
- Widiyanto, N 2018 Badan Bahasa Petakan 652 Bahasa Daerah di Indonesia" (July 24, 2018) Kementerian Pendidikan dan Kebudayaan https://www.kemdikbud.go.id/main/blog/2018/ 07/badan-bahasa-petakan-652-bahasa-daerah-di-indonesia
- Widiyanto, N 2018 Badan Bahasa Petakan 652 Bahasa Daerah di Indonesia" (July 24, 2018) Kementerian Pendidikan dan Kebudayaan https://www.kemdikbud.go.id/main/blog/2018/ 07/badan-bahasa-petakan-652-bahasa-daerah-di-indonesia
- Williams, L. T., Germov, J., Fuller, S., & Freij, M. (2015). A taste of ethical consumption at a slow food festival. Appetite, 91, 321–328. doi:10.1016/j.appet.2015.04.066
- Williams, P., & Soutar, G. N. (2009). Value, satisfaction and behavioral intentions in an adventure tourism context. Annals of Tourism Research, 36(3), 413-438. doi:10.1016/j. annals.2009.02.002