# The role of internal audit of integrated system ISO 9001:2015 and ISO 14001:2015 in improving employee performance

by jani rahardjo

Submission date: 04-Sep-2024 10:14AM (UTC+0700) Submission ID: 2444485243 File name: paper\_IC-AMME\_2021\_role.pdf (302.31K) Word count: 2165 Character count: 11557

### The Role of Internal Audit of Integrated Management System ISO 9001:2015 and ISO 14001:2015 in Improving Employee Performance

#### Jani Rahardjo<sup>1</sup>

**Abstract**: Internal audit is an important function in a corporate organization that implements an Integrated Management System (IMS) ISO 9001:2015 and ISO 14001:2015 with findings and provides suggestions and recommendations to management and all employees. Internal audit is one of the mandatory requirements for implementing the ISO 9001 and ISO 14001 which is integrated into the IMS. This study involved 48 employees at Company 'X' to prove that the role of internal audit in IMS can improve employee performance. The result of SEM-PLS for the model Internal Audit as a mediating variable has an impact on employee performance preceded variable by planning, management commitment and IMS implementation

Keywords: Internal Audit, IMS, ISO 9001, ISO 14001, Employee Performance.

#### Introduction

Tight Competition in the industrial world is bringing all companies want to be excellence in operation and services. One of the efforts to achieve the excellecent company to be more competitive in reaching a larger market is by implementing an Integrated Management System. Integrated Management System (IMS) is an integrated system of business components (Simon, [1]). IMS is system of management that all combines components into one comprehensive system so as to support its goals and missions (Olaru, et.al, [2]). IMS is a system integration that focuses quality, on environment, and occupational health and safety and their processes, practices and documentation. IMS implementation consists of ISO 9001 Quality Management System, ISO 14001 Environmental Management System and ISO 45001 Occupational Health and Safety Management System. (BSI, [3]). Integration is the blending of conflicting internal management practices into a single system, so that these systems are interrelated to form an integral part of the management system. The benefits derived from implementing IMS are increased business focus, holistic approach in individuals, implementation of duplication and utilization, internal audit, reduction of clashes between effective effective and more external management systems, and simpler facilitation of new management system standards that need to be adopted by organizations. (Standard, [4]).

In addition, the application of IMS can clarify the certification process, save human resources, reduce management costs and reduce internal management changes (Zeng *et al*, [5]). System integration can save time and costs in organizations (Zutshi & Sohal, [6]). In addition, improvements related to the existence of an integrated system are operational benefits, increased customer satisfaction and also increased employee motivation (Alexandra *et al*, [7]). IMS implementation starts from a good design & planning, management commitment, and internal audit.

Internal Audit is part of the Check in the PDCA (Plan-Do-Check-Act) cycle, which means starting to build and plan an Integrated Management System. The role of internal audit brings IMS successfull in implementing a system and controlling and evaluating the system to the impact of improving performance. Company "X" is a company that conducts business in the field of port service operations and operations, as well as increasing the value of the company by optimizing the utilization of the company's resources to produce high-quality and highly competitive goods and/or services to gain/pursue profits and increase customer satisfaction. Company "X" is committed to meet the required international standards by designing, implementing, and controlling an IMS by conducting an integrated Internal Audit to improve the company's performance, especially employee performance in controlling the IMS.

<sup>&</sup>lt;sup>1</sup> Faculty of Industrial Technology, Industrial Engineering Department, Petra Christian University. Jl. Siwalankerto 121-131, Surabaya 60236, Indonesia Email: jani@petra.ac.id

#### Author1 et al. / Instruction for Preparing Paper for IC-AMME&LSCM, Surahava, 2nd October 2021, pp. 1-2 Hidayat et al. / Economic Order Quantity Model for Growing Items / JTI, Vol. 22, No. 1, June 2020, pp. 1-10

## Methods

This research was conducted quantitative by taking a sample of 48 employees as a random sample from all employees at company "X". The search for respondent data used a questionnaire given to the respondent and data verification was carried out by interview. The questionnaire was prepared to determine the data of each variable used in the study covering aspects of Design & Planning, Management Commitment, IMS Implementation, Internal Audit and Employee Performance. The research variables were arranged using a Likert scale with scores ranging from numbers 1 to 10 ranging from strongly disagree to statements scale statements strongly agree.

The data analysis technique uses SEM-PLS (SmartPLS3 software) to perform structural analysis (relationships between variables) and measurement analysis (relationships between indicators and variables) where SEM-PLS is variant-based to test new theories or develop theories that do not have a concrete foundation (Ghozali, [8]). The first step is to create a research model in the form of a path diagram, then analyze the outer model, analyze the inner model, and test the hypothesis. Outer model analysis is used to test the validity and reliability of indicators that explain the formation of variables starting with (a) Convergent Validity which measures the magnitude of the correlation between the loading value and the latent variable. Each indicator meets the criteria if the outer loading value is above 0.6. (b) Discriminant Validity is used to see the cross-loading value of each indicator with its construct, if the cross-loading value of the indicator on the construct is greater than the other variables, then the indicator is declared valid. (c) Composite Reliability is used to declare a reliable indicator if the CR value is > 0.7. (d) Average Variance Extracted displays a reliable indicator if the AVE value is > 0.5. Furthermore, (e) Cronbach's Alpha is used to test the reliability of the indicator if the CA value > 0.5.

Inner Model Analysis is used to measure the level of fit of the data in the model, through the

#### Author1 et al. / Instruction for Preparing Paper for IC-AMME&ISCM, Surahaya, 2nd October 2021, pp. 1-2 Hidayat et al. / Economic Order Quantity Model for Growing Items / JTI, Vol. 22, No. 1, June 2020, pp. 1-10

test of the relationship between endogenous variables (R2) and the test of predictive relevance (Q2). While the Q2 model predictive relevance test if the value is more than zero (> 0) then the model is considered to have predictive relevance or vice versa. The final stage is the hypothesis test with the estimate path coefficient procedure to get the coefficient value through the t-statistic test. If the p-value  $\leq 0.05$  or below the cut-off value of 0.05, then there is a significant relationship.

#### Hypotheses

The researchers started with a literature study to define the hypothesis that the role of Internal Audit in Improving Employee Performance. The four hypotheses are determined from Design and Planning, Management Commitment, Implementation to Internal Audit and the Impact of Audit Internal to Employee Performance

- Hypothesis 1 (H1): Examining the influence of Design & Planning IMS on Internal Audit
- Hypothesis 2 (H2): Examining the influence of Management Commitment on Internal Audit
- Hypothesis 3 (H3): Examining the influence of IMS Implementation on Internal Audit
- Hypothesis 4 (H4): Examining the influence of Internal Audit on Employee Performance

#### Conceptual Model

From the hypotheses, The Endogenous and exogenous variables can be built to Conceptual Model. For the variables to be measured, each variable needs to have indicators summarized from several sources of books and journals. These indicators include indicators for Audit Internal dan Employee Performance (endogenous variables) and indicators of Design & Planning, Management Commitment and Implementation which are exogenous variables in this study as shown in Figure 1.

#### Author1 et al. / Instruction for Preparing Paper for IC-AMME&LSCM, Surabaya, 2nd October 2021, pp. 1-2 Hidayat et al. / Economic Order Quantity Model for Growing Items / JTI, Vol. 22, No. 1, June 2020, pp.1-10

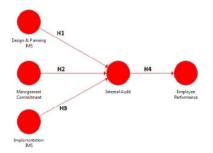
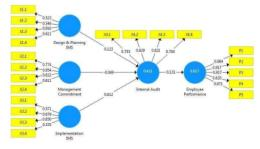


Figure 1. Conceptual Model

#### **Results and Discussion**

Data are collected 48 respondent with percentage of Male 77.1 % and female percentage 22.9 %. Average age of respondent is 33.1 years old and length of work aroud 4.5 years. The next step is testing the hypothesis through several stages start from the formation of the model, validity and reliability test. Figure 2 shows a path diagram of the Design & Planning, Management Commitment and IMS Implementation as Exogenous variables to Internal Audit and Employee Performance as endogenous variables.



Gambar 2. Path diagram and outer model values

Figure 2 shows several indicators with a loading factor value above 0.6 except for indicators X1.1, X1.2, X3.1 and X3.4 below 0.6 which means that

4

these indicators are not valid for measuring latent variables Design & Planning (X1) and

Author1 et al. / Instruction for Preparing Paper for IC-AMME&LSCM, Surahaya, 2nd October 2021, pp. 1-2 Hidayat et al. / Economic Order Quantity Model for Growing Items / JTI, Vol. 22, No. 1, June 2020, pp.1-10

IMS Implementation (X3). The next process is to test validity and reliability with the second phase model after the invalid indicators are removed. The results of the outer loading factor values for each indicator in the second phase are shown in Table 1. All loading Factor values in table 1 are above 0.6 which means that all of these indicators are valid.

Reliability testing is carried out by taking into account the Cronbach Alpha (CA) > 0.5, or Composite Reliability (CR) > 0.7, or the Average Variance Extracted (AVE) > 0.5. The results of the reliability test are shown in table 2. Table 2 shows that All latent variables Design & Planning, Management Commitment, IMS Implementation, Internal Audit and Employee Performance are reliable.

Table 1. Loading Factor for Second Model

	Design&	Mgm	IMS	Interna	
	Planning		Implem	Audit	Performa
_		ment	entatio		nce
4			n		
X1.	0.943				
3	0.004				
X1. 4	0.624				
4 X2.		0.771			
1		0.771			
X2.		0.953			
2					
X2.		0.628			
3					
X2.		0.616			
4					
X3.			0.707		
2 X3.			0.914		
лэ. З			0.914		
X4.				0.748	
1				0.110	
X4.				0.833	
2 X4.					
				0.823	
3					
X4.				0.706	
4					0.005
P1 P2					0.987
P2 P3					0.925 0.925
P3 P4					0.925
P5					
P5					0.976

5

#### Author1 et al. / Instruction for Preparing Paper for IC-AMME&LSCM, Surabaya, 2nd October 2021, pp. 1-2 Hidayat et al. / Economic Order Quantity Model for Growing Items / JTI, Vol. 22, No. 1, June 2020, pp.1-10

6

Inner model for Hyphotesis Testing through boostrapping analysis can be shown on Table 3 and Figure 3.

	1
Table 2. Outer loading analysis based on	Cronbach's
Alpha, Composite Reliability and AVE	

Variabel Latent	Cronbach'	Composit	Average
	s Alpha	е	Variance
	(CA)	Reliabilit	Extracte
		у	d
		(CR)	(AVE)
Design & Planning	0.593	0.772	0,639
Managemen			
t Commitmen	0,788	0,836	0,669
t			
IMS Implementation	0,529	0,798	0,668
Internal Audit	0,789	0,860	0,608
Employee Performance	0,984	0,970	0,867

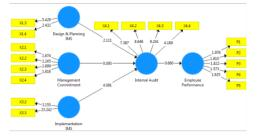


Figure 3. Model Bosstrapping Second phase

Table 3 shows the results of hypothesis testing from the four hypotheses that have been stated previous with the following results:

Tabel 3. Inner	model for	· Hypotheses Testing	

	t-	P –	Hypo	Sig
	statistics	values	-thes	
			es	
Design&	1.981**	0,048	H1	Sig
Planning to				
Internal Audit				
IMS	4.415***	0,000	H3	Sig
Implementatio				
n to Internal				
Audit				
Management	0.100	0,921	H2	No
Commitment				t

to Internal Audit				Sig
Internal Audit	1.643*	0,058	H4	Sig
to Employee Performance				
11				

Note: \*sig at 10%, \*\*sig at 5%, \*\*\*sig at 1%

In Table 3, shows that Hypotheses 1, 3 and 4 are significant. Hypothesis 1 has been proven to be significant that Design & Planning affects the success of Internal Audit. Hypothesis 3 has been proven to be significant that IMS Implementation affects the success of Internal Audit and Hypothesis 4 has been proven to be significant that the success of Internal Audit affects employee performance. While Hypothesis

2 has not been proven to be significant that Management Commitment does not affect the Success of Internal Audit.

#### Conclusion

Based on the results of research conducted by the author at Company "X" found that the role of the Internal Audit of Integrated Management System ISO 9001 and ISO 14001 has an effect on employee performance. Author1 et al. / Instruction for Preparing Paper for IC-AMME&LSCM, Surahaya, 2nd October 2021, pp. 1-2 Hidayat et al. / Economic Order Quantity Model for Growing Items / JTI, Vol. 22, No. 1, June 2020, pp.1-10

- 3. BSI, "PAS 99 Integrated Management System," 2016. [Online]. Available : http://www.bsigroup.com.
- 4. I. Standard, "Combine existing quality, health & safety processes (ISO 9001 & ISO 14001 & OHSAS 18001) into an integrated management system (IMS).," 2016. [Online]. Available: http://integrated -standards.com. [Accessed 4 January 2016].
- 5. S. X. Zeng, V. W. Tam and N. L. Khoa, "Towards effectiveness of integrated management systems for enterprises," *Engineering Economics*, vol. 21, no. 2, 2015.
- A. Zutshi and A. S. Sohal, "Integrated management system: The experiences of three Australian organisations," *Journal of Manufacturing Technology Management*, vol. 16, no. 2, pp. 211-232, 2005.
  S. Alexandra, S. Karapetrovic and M.
- S. Alexandra, S. Karapetrovic and M. Casadesús, "Difficulties and benefits of integrated management systems. Industrial Management & Data Systems," vol. 112, no. 5, pp. 828-846, 2012.
- 8. I. Ghozali, Structural equation modeling: Metode alternatif dengan partial least square (Badan Penerbit Universitas Diponegoro, 2008).

# The role of internal audit of integrated system ISO 9001:2015 and ISO 14001:2015 in improving employee performance

ORIGINALITY REPORT

	<b>7%</b> ARITY INDEX	<b>%</b> INTERNET SOURCES	17% PUBLICATIONS	<mark>%</mark> STUDENT PAF	PERS
PRIMAR	GafarAb "Advance	i Ratih, Tjahjono dullah Ade, Sula es in Business, I eneurship", CRC	astri, Lisnawa Management		5%
2	Mukwak Impleme Quality S South Af IEEE Inte	agana, E. M. Ba ungu, N. Sukde entation of ISO Service: A Descr frican Service O ernational Confe ring and Engine 2020	o. "The 9001:2015 to iptive Study ( rganization", erence on Inc	on a 2020 dustrial	1 %
3	Affecting Self-Serv Advance	uritsius, Annisa g Behavioural In vice Retail Case es in Science, Teo ring Systems Jou	itention to Sh Study: JD.ID 2 chnology and	nop in X Mart",	1 %

4	Jose M. Garrido. "Introduction to Computational Models with Python", Chapman and Hall/CRC, 2019 Publication	1%
5	Panos T. Chountalas, Athanasios G. Lagodimos. "Integrated management systems: a content and bibliometric analysis", The TQM Journal, 2024 Publication	1 %
6	Communications in Computer and Information Science, 2015. Publication	1%
7	Piotr Kafel, Marti Casadesus. "The order and level of management standards implementation", The TQM Journal, 2016 Publication	1%
8	R. Govindaraju, D. R. Chandra, Z. A. Siregar. "Stakeholder role in e-commerce adoption by small and medium enterprises", 2012 IEEE International Conference on Management of Innovation & Technology (ICMIT), 2012 Publication	1%
9	Gunawan Widjaja. "Managing Legal and Corporate Compliance to Induce and Enhance Business", Open Science Framework, 2024 Publication	1%

10	European Journal of Marketing, Volume 44, Issue 1-12 (2010-11-08) Publication	1%
11	Gerring, John, Strom C. Thacker, Ruben Enikolopov, Julián Arévalo, and Matthew Maguire. "Assessing health system performance: A model-based approach", Social Science & Medicine, 2013. Publication	<1%
12	Mohammad Nabil Almunawar, Patricia Ordóñez de Pablos, Muhammad Anshari. "Sustainable Development and the Digital Economy - Human-centricity, Sustainability and Resilience in Asia", Routledge, 2023 Publication	< <b>1</b> %
13	Lecture Notes in Electrical Engineering, 2016. Publication	<1%
14	Muhammad Irfan Nasution, Muhammad Fahmi, Jufrizen, Muslih, Muhammad Andi Prayogi. "The Quality of Small and Medium Enterprises Performance Using the Structural Equation Model-Part Least Square (SEM- PLS)", Journal of Physics: Conference Series, 2020 Publication	<1 %
15	Armelia Sari Widyarman, Muhammad Ihsan	<1 ~

15

Armelia Sari Widyarman, Muhammad Ihsan Rizal, Moehammad Orliando Roeslan,

<1%

Carolina Damayanti Marpaung. "Quality Improvement in Dental and Medical Knowledge, Research, Skills and Ethics Facing Global Challenges", CRC Press, 2024 Publication

<1%

<1%

<1%

<1%

- Dian Palupi Restuputri, Tri Ratna Indriani, Ilyas Masudin. "The effect of logistic service quality on customer satisfaction and loyalty using kansei engineering during the COVID-19 pandemic", Cogent Business & Management, 2021 Publication
- Kuliman Kuliman, Sri Kemala, Diah Permata, Almasdi Almasdi, Nurul Huda Aina Fitri.
  "Analysis of the Influence of the Marketing Mix on Consumer Purchasing Decisions Using the Structural Equation Modeling Method", International Journal of Islamic Economics, 2023 Publication
- 18 Widjojo Suprapto, Ken Hartono, Hakim Bendjeroua. "Social Media Advertising and Consumer Perception on Purchase Intention", SHS Web of Conferences, 2020 Publication
  - Yud Buana, Tirta Nugraha Mursitama, Sri Bramantoro Abdinagoro, Yosef Dedy Pradipto. "Stakeholder engagement by power

19

system experts of Indonesia electricity sector for sustainable energy transition", International Journal of Energy Sector Management, 2022 Publication

## 20 Irwan Trinugroho, Evan Lau. "Business Innovation and Development in Emerging Economies", CRC Press, 2019 Publication

<1%

Exclude quotes Off

Exclude bibliography Off

Exclude matches Off